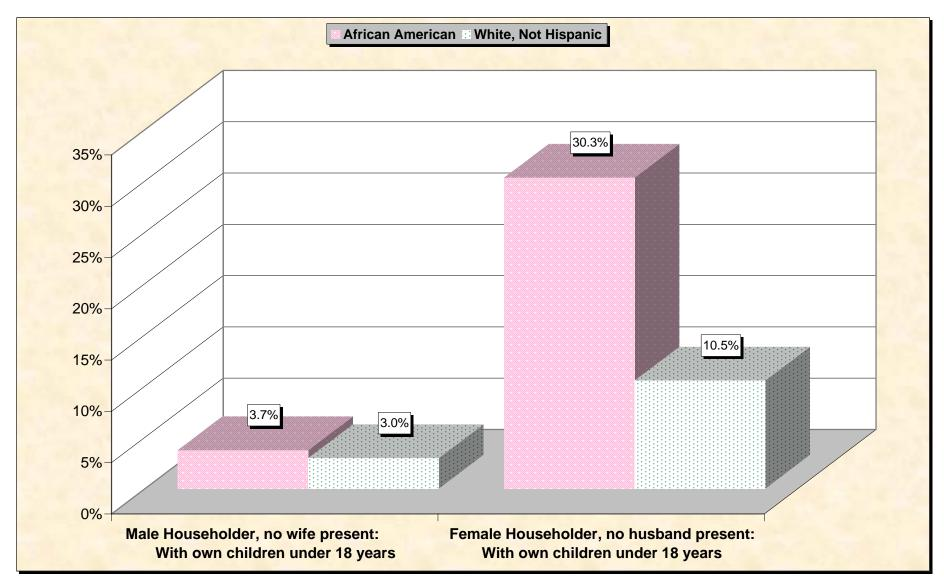
### **Selected Socio-Economic Data**

# Dodge County, Georgia African American and White, Not Hispanic

Data Set: Census 2000 Summary File 3 (SF 3) - Sample Data

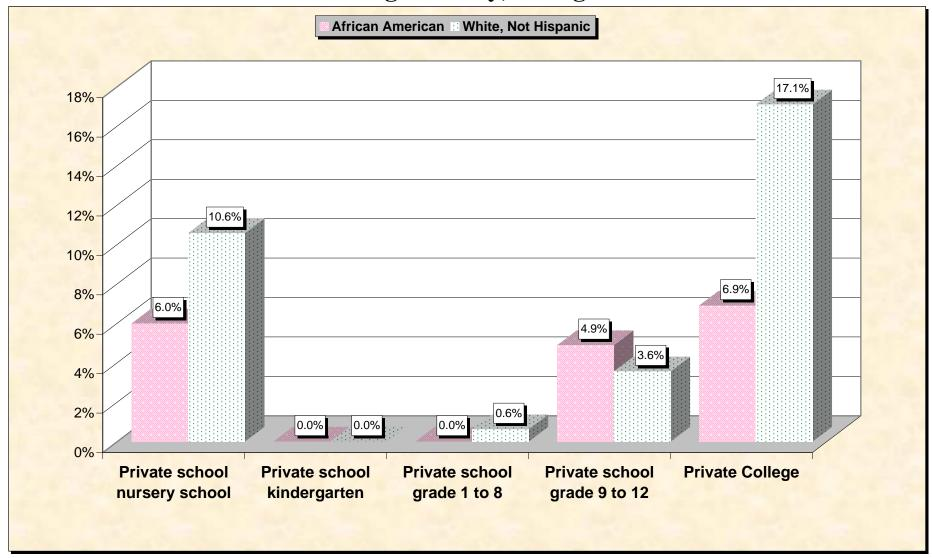
Chart 1 -- Single-Parent Family Households (Householder 15 to 64 years)

Dodge County, Georgia



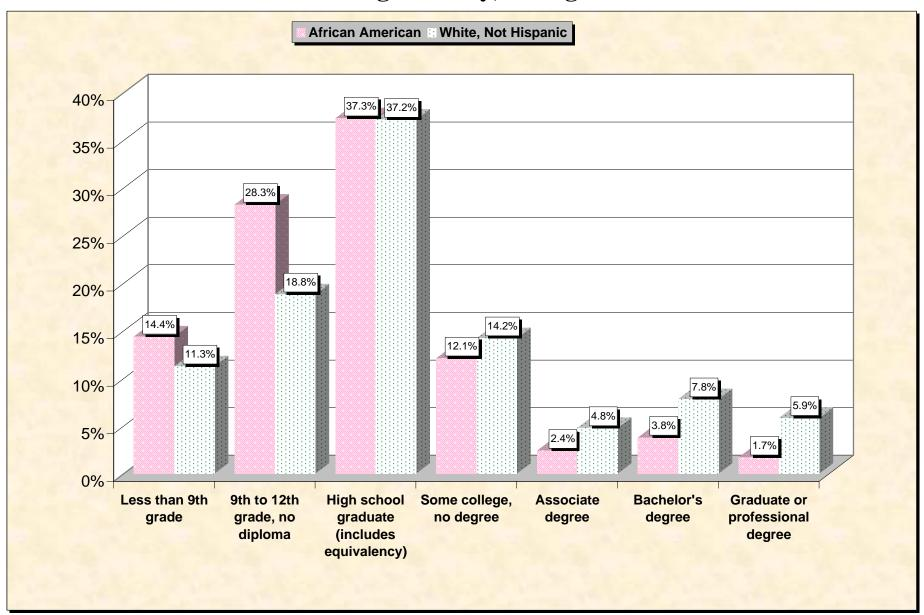
Source: Data Set: Census 2000 Summary File 3 (SF 3) - Sample Data - P146B. HOUSEHOLDS BY AGE OF HOUSEHOLDER BY HOUSEHOLD TYPE (INCLUDING LIVING ALONE) BY PRESENCE OF OWN CHILDREN UNDER 18 YEARS (BLACK OR AFRICAN AMERICAN ALONE HOUSEHOLDER) [31] - Universe: Households with a householder who is Black or African American alone; P146I. HOUSEHOLDS BY AGE OF HOUSEHOLDER BY HOUSEHOLD TYPE (INCLUDING LIVING ALONE) BY PRESENCE OF OWN CHILDREN UNDER 18 YEARS (WHITE ALONE, NOT HISPANIC OR LATINO HOUSEHOLDER) [31] - Universe: Households with a householder who is White alone, not Hispanic or Latino.

Chart 2 -- Private School Enrollment (3 years and over)
Dodge County, Georgia



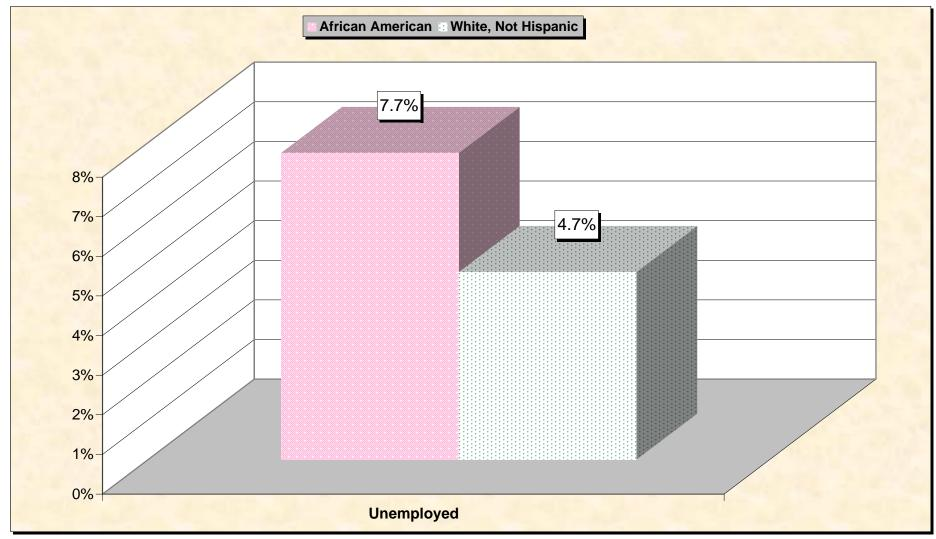
Source: Data Set: Census 2000 Summary File 3 (SF 3) - Sample Data -- P147B. SCHOOL ENROLLMENT BY LEVEL OF SCHOOL BY TYPE OF SCHOOL FOR THE POPULATION 3 YEARS AND OVER (BLACK OR AFRICAN AMERICAN ALONE) [17] - Universe: Black or African American alone 3 years and over; P147I. SCHOOL ENROLLMENT BY LEVEL OF SCHOOL BY TYPE OF SCHOOL FOR THE POPULATION 3 YEARS AND OVER (WHITE ALONE, NOT HISPANIC OR LATINO) [17] - Universe: White alone, not Hispanic or Latino population 3 years and over.

Chart 3 -- Educational Attainment (25 years and over)
Dodge County, Georgia



Source: Data Set: Census 2000 Summary File 3 (SF 3) - Sample Data -- P148B. SEX BY EDUCATIONAL ATTAINMENT FOR THE POPULATION 25 YEARS AND OVER (BLACK OR AFRICAN AMERICAN ALONE) [17] - Universe: Black or African American alone 25 years and over; P148I. SEX BY EDUCATIONAL ATTAINMENT FOR THE POPULATION 25 YEARS AND OVER (WHITE ALONE, NOT HISPANIC OR LATINO) [17] - Universe: White alone, not Hispanic or Latino population 25 years and over.

Chart 4 -- Unemployment Rate (Civilian Labor Force)
Dodge County, Georgia

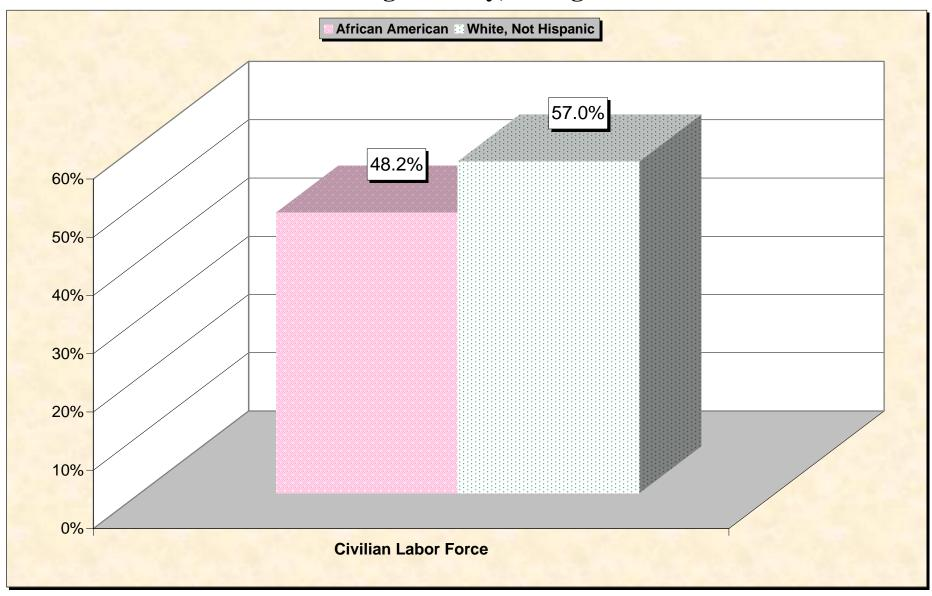


Note: Unemployment rate is defined as a percentage of the civilian labor force.

Source: Data Set: Census 2000 Summary File 3 (SF 3) - Sample Data -- P150B. SEX BY EMPLOYMENT STATUS FOR THE POPULATION 16 YEARS AND OVER (BLACK OR AFRICAN AMERICAN ALONE) [15] - Universe: Black or African American alone 16 years and over; P150I. SEX BY EMPLOYMENT STATUS FOR THE POPULATION 16 YEARS AND OVER (WHITE ALONE, NOT HISPANIC OR LATINO) [15] - Universe: White alone, not Hispanic or Latino population 16 years and over.

Chart 5 -- Labor Force Participation (Civilian Labor Force)

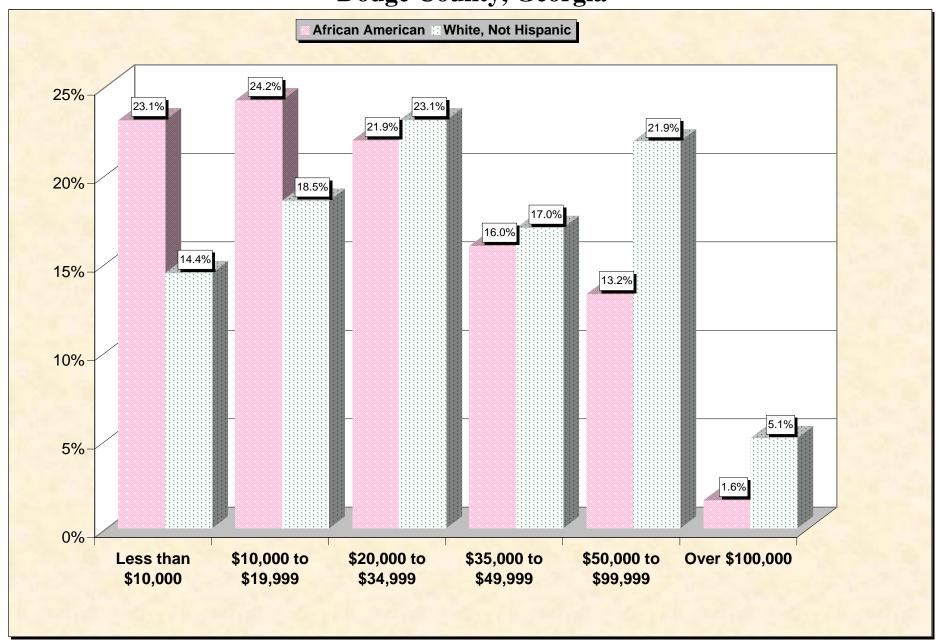
Dodge County, Georgia



Note: Labor force participation rate is defined as a percentage of the civilian population over 16.

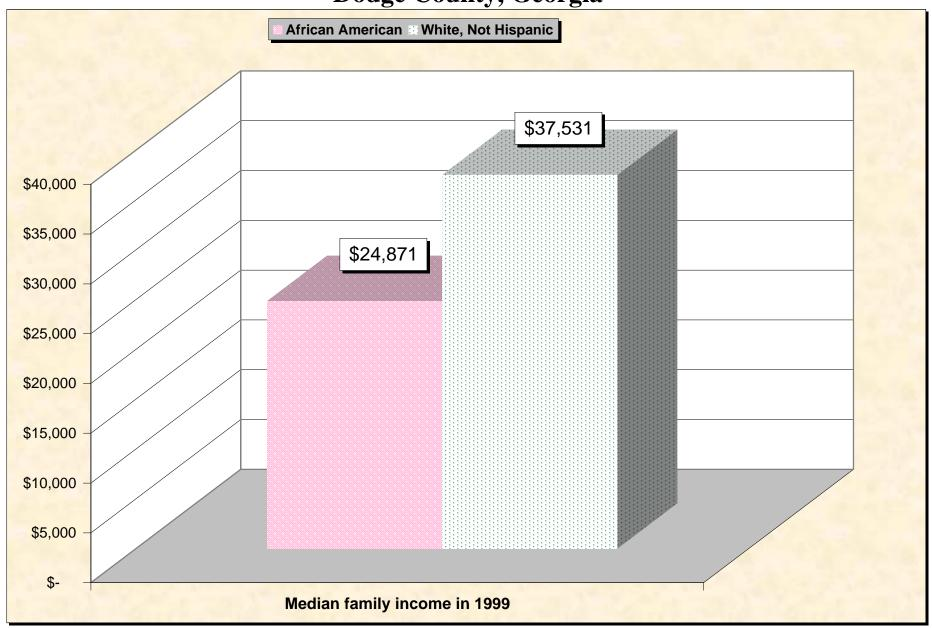
Source: Data Set: Census 2000 Summary File 3 (SF 3) - Sample Data -- P150B. SEX BY EMPLOYMENT STATUS FOR THE POPULATION 16 YEARS AND OVER (BLACK OR AFRICAN AMERICAN ALONE) [15] - Universe: Black or African American alone 16 years and over; P150I. SEX BY EMPLOYMENT STATUS FOR THE POPULATION 16 YEARS AND OVER (WHITE ALONE, NOT HISPANIC OR LATINO) [15] - Universe: White alone, not Hispanic or Latino population 16 years and over.

Chart 6 -- Household Income in 1999 Dodge County, Georgia



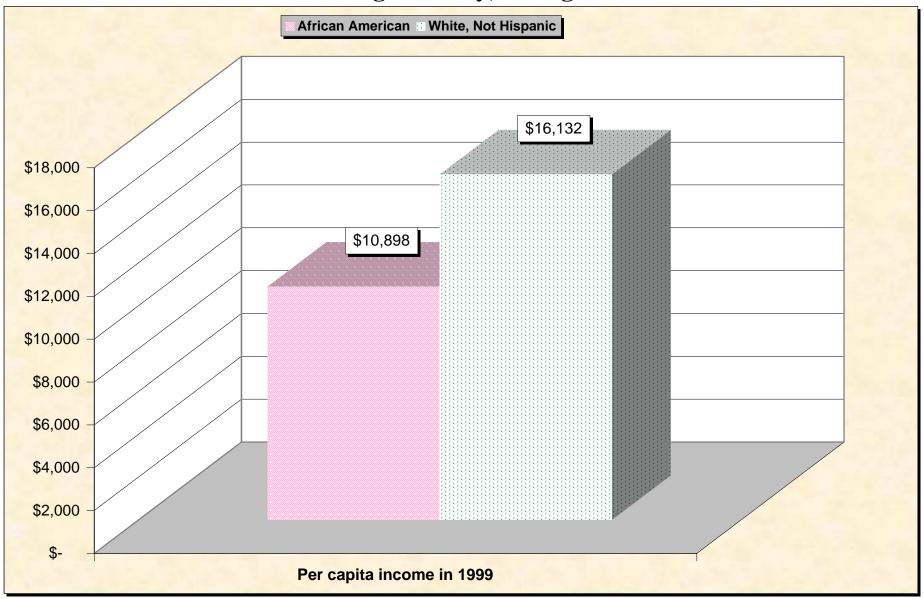
Source: Data Set: Census 2000 Summary File 3 (SF 3) - Sample Data -- P151B. HOUSEHOLD INCOME IN 1999 (BLACK OR AFRICAN AMERICAN ALONE HOUSEHOLDER) [17] - Universe: Households with a householder who is Black or African American alone; P151I. HOUSEHOLD INCOME IN 1999 (WHITE ALONE, NOT HISPANIC OR LATINO HOUSEHOLDER) [17] - Universe: Households with a householder who is White alone, not Hispanic or Latino.

Chart 7 -- Median Family Income In 1999 Dodge County, Georgia



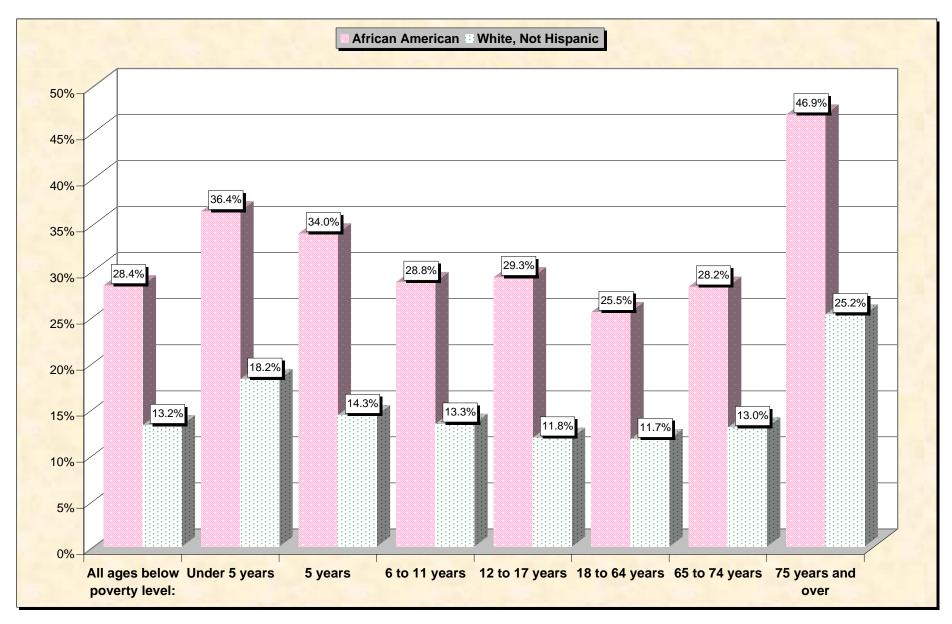
Source: Data Set: Census 2000 Summary File 3 (SF 3) - Sample Data -- P155B. MEDIAN FAMILY INCOME IN 1999 (DOLLARS) (BLACK OR AFRICAN AMERICAN ALONE HOUSEHOLDER) [1] - Universe: Families with a householder who is Black or African American alone; P155I. MEDIAN FAMILY INCOME IN 1999 (DOLLARS) (WHITE ALONE, NOT HISPANIC OR LATINO HOUSEHOLDER) [1] - Universe: Families with a householder who is White alone, not Hispanic or Latino.

Chart 8 -- Per Capita Income In 1999 Dodge County, Georgia



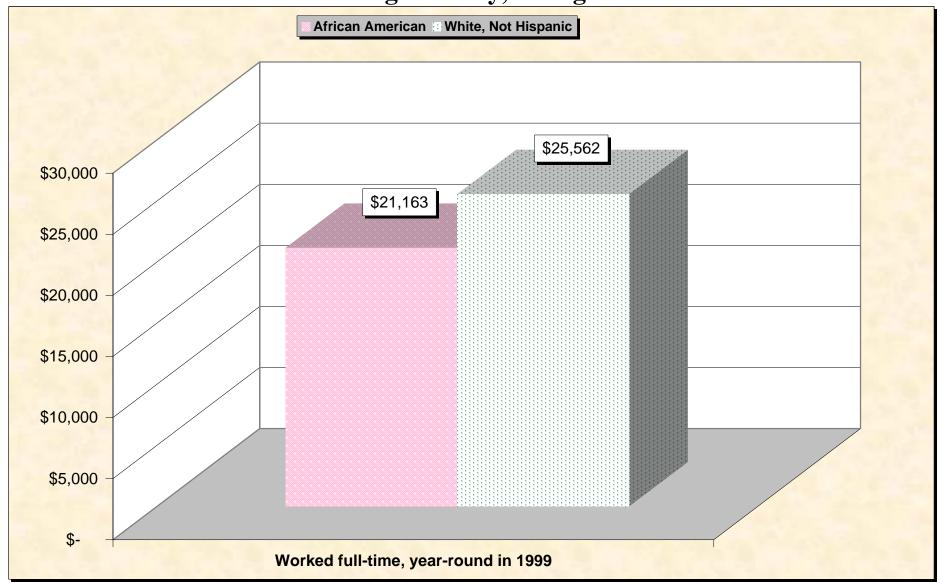
Source: Data Set: Census 2000 Summary File 3 (SF 3) - Sample Data -- P157B. PER CAPITA INCOME IN 1999 (DOLLARS) (BLACK OR AFRICAN AMERICAN ALONE) [1] - Universe: Black or African American alone; P157I. PER CAPITA INCOME IN 1999 (DOLLARS) (WHITE ALONE, NOT HISPANIC OR LATINO) [1] - Universe: White alone, not Hispanic or Latino population.

Chart 9 -- Income in 1999 Below Poverty Level by Age Dodge County, Georgia



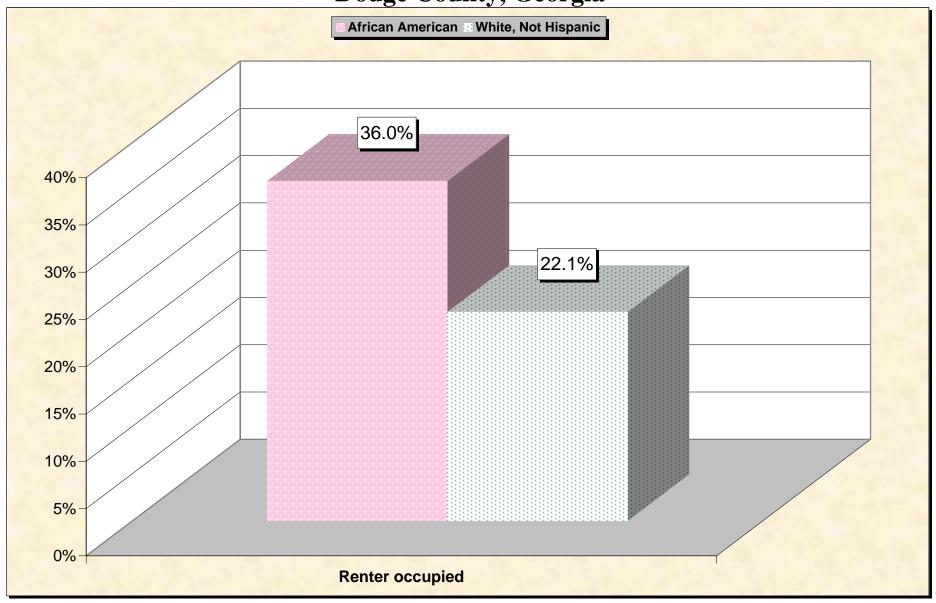
Source: Data Set: Census 2000 Summary File 3 (SF 3) - Sample Data -- P159B. POVERTY STATUS IN 1999 BY AGE (BLACK OR AFRICAN AMERICAN ALONE) [17] - Universe: Black or African American alone for whom poverty status is determined; P159I. POVERTY STATUS IN 1999 BY AGE (WHITE ALONE, NOT HISPANIC OR LATINO) [17] - Universe: White alone, not Hispanic or Latino population for whom poverty status is determined.

Chart 10 -- Median Earnings in 1999 Dodge County, Georgia



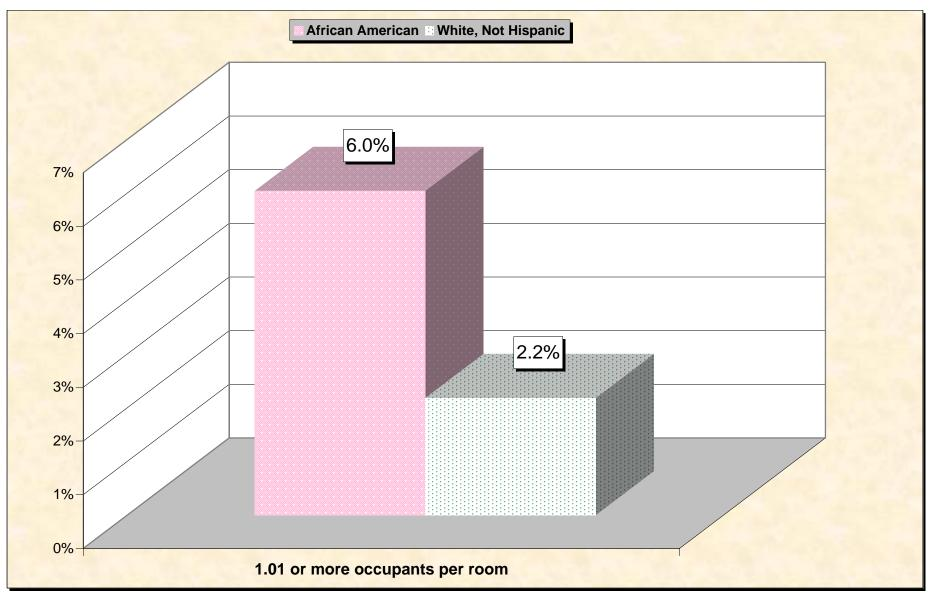
Source: Data Set: Census 2000 Summary File 3 (SF 3) - Sample Data -- PCT74B. MEDIAN EARNINGS IN 1999 (DOLLARS) BY WORK EXPERIENCE IN 1999 BY SEX FOR THE POPULATION 16 YEARS AND OVER WITH EARNINGS (BLACK OR AFRICAN AMERICAN ALONE) [6] - Universe: Black or African American alone 16 years and over with earnings in 1999; PCT74I. MEDIAN EARNINGS IN 1999 (DOLLARS) BY WORK EXPERIENCE IN 1999 BY SEX FOR THE POPULATION 16 YEARS AND OVER WITH EARNINGS (WHITE ALONE, NOT HISPANIC OR LATINO) [6] - Universe: White alone, not Hispanic or Latino population 16 years and over with earnings in 1999.

Chart 11 -- Renter-Occupied Housing Dodge County, Georgia



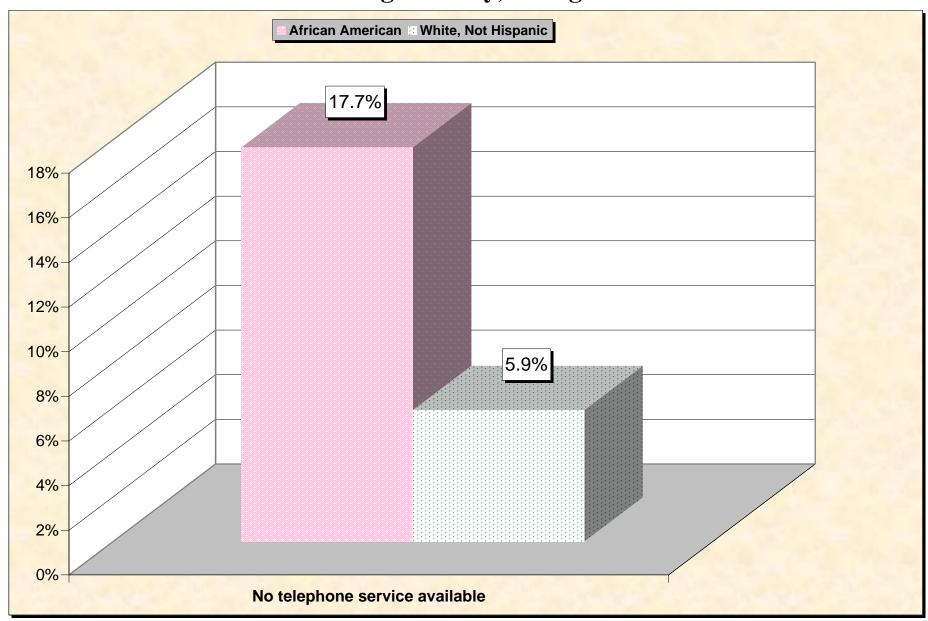
Source: Data Set: Census 2000 Summary File 3 (SF 3) - Sample Data -- H11. TENURE BY RACE OF HOUSEHOLDER [17] - Universe: Occupied housing units; H13. TENURE (WHITE ALONE, NOT HISPANIC OR LATINO HOUSEHOLDER) [3] - Universe: Occupied housing units with a householder who is White alone, not Hispanic or Latino.

Chart 12 -- Occupants Per Room (Crowding) by Household Dodge County, Georgia



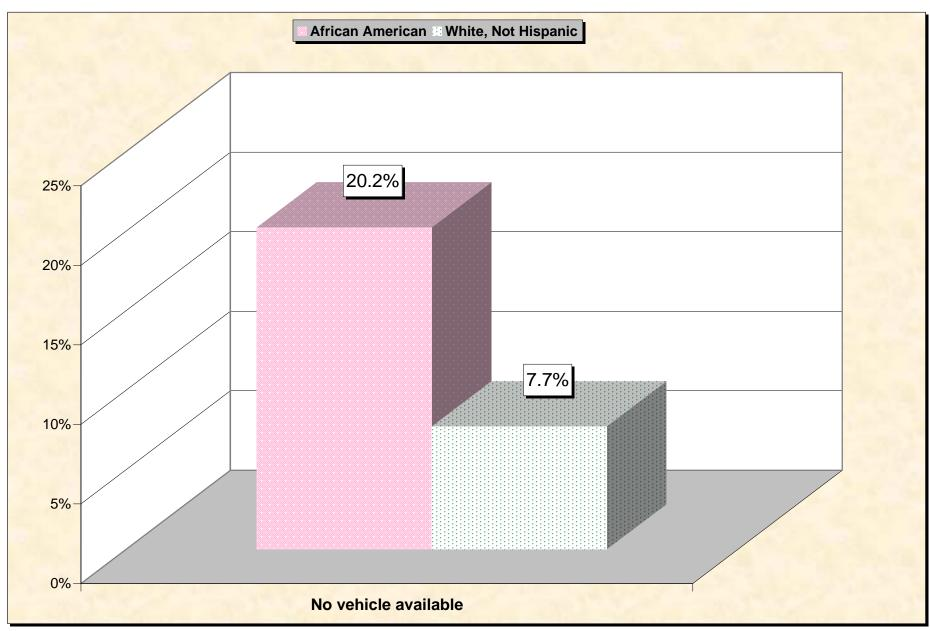
Source: Data Set: Census 2000 Summary File 3 (SF 3) - Sample Data -- HCT29B. OCCUPANTS PER ROOM (BLACK OR AFRICAN AMERICAN ALONE HOUSEHOLDER) [3] - Universe: Occupied housing units with a householder who is Black or African American alone; HCT29I. OCCUPANTS PER ROOM (WHITE ALONE, NOT HISPANIC OR LATINO HOUSEHOLDER) [3] - Universe: Occupied housing units with a householder who is White alone, not Hispanic or Latino.

Chart 13 -- Lack of Telephone Service by Household Dodge County, Georgia



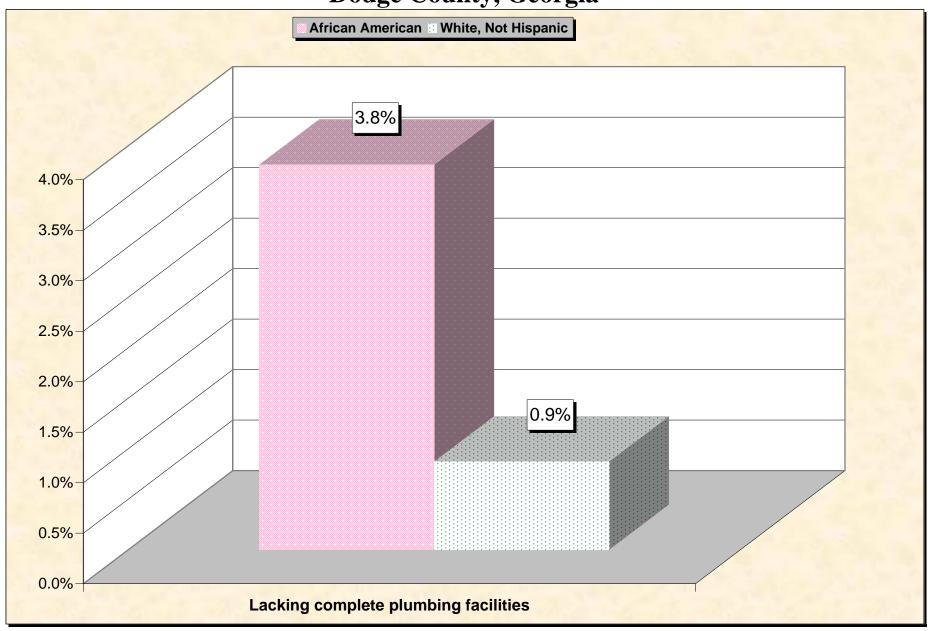
Source: Data Set: Census 2000 Summary File 3 (SF 3) - Sample Data -- HCT32B. TELEPHONE SERVICE AVAILABLE (BLACK OR AFRICAN AMERICAN ALONE HOUSEHOLDER) [3] - Universe: Occupied housing units with a householder who is Black or African American alone; HCT32I. TELEPHONE SERVICE AVAILABLE (WHITE ALONE, NOT HISPANIC OR LATINO HOUSEHOLDER) [3] - Universe: Occupied housing units with a householder who is White alone, not Hispanic or Latino.

## Chart 14 -- Lack of Vehicle By Household Dodge County, Georgia



Source: Data Set: Census 2000 Summary File 3 (SF 3) - Sample Data -- HCT33B. VEHICLES AVAILABLE (BLACK OR AFRICAN AMERICAN ALONE HOUSEHOLDER) [3] - Universe: Occupied housing units with a householder who is Black or African American alone;; HCT33I. VEHICLES AVAILABLE (WHITE ALONE, NOT HISPANIC OR LATINO HOUSEHOLDER) [3] - Universe: Occupied housing units with a householder who is White alone, not Hispanic or Latino.

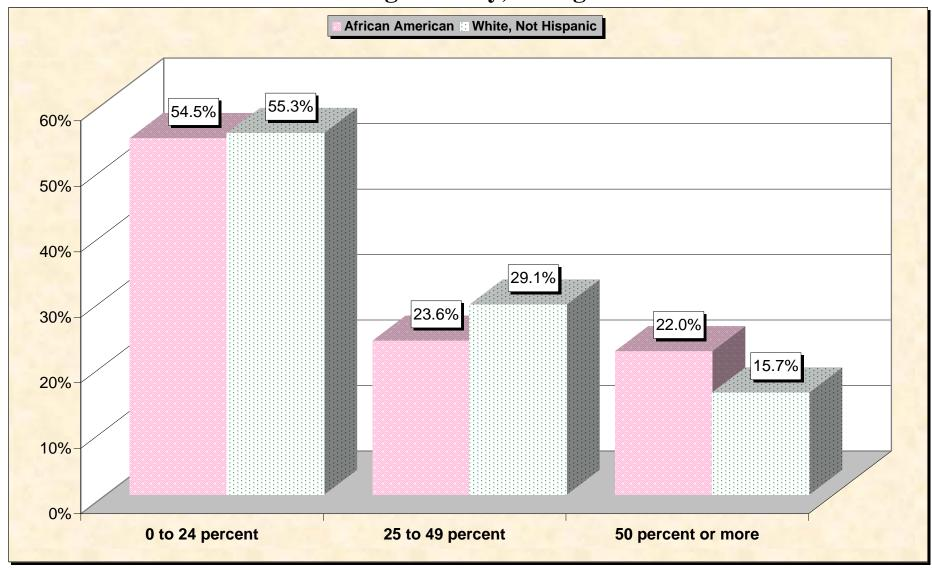
Chart 15 -- Lack of Plumbing By Household Dodge County, Georgia



Source: Data Set: Census 2000 Summary File 3 (SF 3) - Sample Data -- HCT34B. PLUMBING FACILITIES (BLACK OR AFRICAN AMERICAN ALONE HOUSEHOLDER) [3] - Universe: Occupied housing units with a householder who is Black or African American alone; HCT34I. PLUMBING FACILITIES (WHITE ALONE, NOT HISPANIC OR LATINO HOUSEHOLDER) [3] - Universe: Occupied housing units with a householder who is White alone, not Hispanic or Latino.

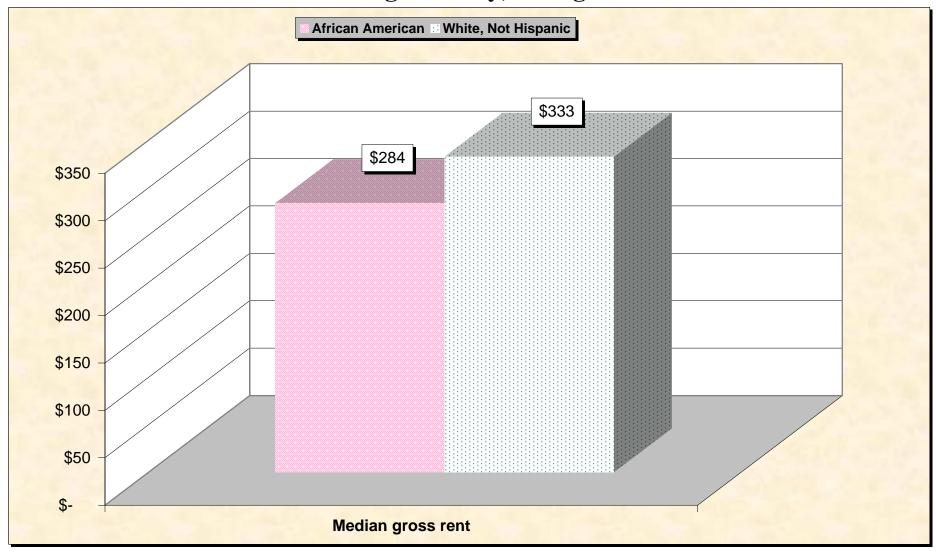
Chart 16 -- Gross Rent as a Percentage of Household Income in 1999

Dodge County, Georgia



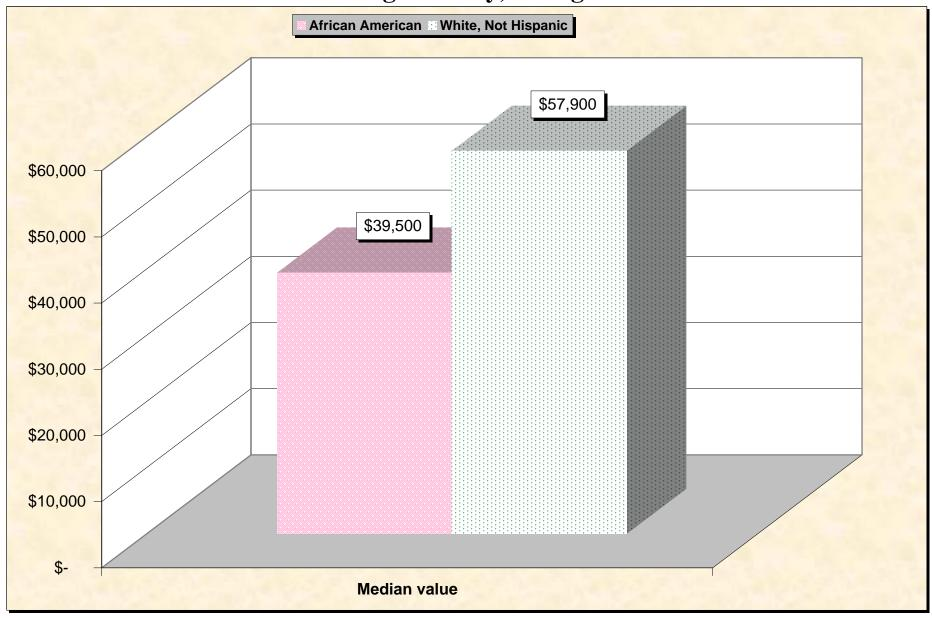
Source: Data Set: Census 2000 Summary File 3 (SF 3) - Sample Data -- HCT39B. GROSS RENT AS A PERCENTAGE OF HOUSEHOLD INCOME IN 1999 (BLACK OR AFRICAN AMERICAN ALONE HOUSEHOLDER) [11] - Universe: Specified renter-occupied housing units with a householder who is Black or African American alone; HCT39I. GROSS RENT AS A PERCENTAGE OF HOUSEHOLD INCOME IN 1999 (WHITE ALONE, NOT HISPANIC OR LATINO HOUSEHOLDER) [11] - Universe: Specified renter-occupied housing units with a householder who is White alone, not Hispanic or Latino.

Chart 17 -- Median Gross Rent By Household Dodge County, Georgia



Source: Data Set: Census 2000 Summary File 3 (SF 3) - Sample Data -- HCT37B. MEDIAN GROSS RENT (DOLLARS) (BLACK OR AFRICAN AMERICAN ALONE HOUSEHOLDER) [1] - Universe: Specified renter-occupied housing units paying cash rent with a householder who is Black or African American alone; HCT37I. MEDIAN GROSS RENT (DOLLARS) (WHITE ALONE, NOT HISPANIC OR LATINO HOUSEHOLDER) [1] - Universe: Specified renter-occupied housing units paying cash rent with a householder who is White alone, not Hispanic or Latino.

Chart 18 -- Median Home Value By Household Dodge County, Georgia



Source: Data Set: Census 2000 Summary File 3 (SF 3) - Sample Data -- HCT42B. MEDIAN VALUE (DOLLARS) (BLACK OR AFRICAN AMERICAN ALONE HOUSEHOLDER) [1] - Universe: Specified owner-occupied housing units with a householder who is Black or African American alone; HCT42I. MEDIAN VALUE (DOLLARS) (WHITE ALONE, NOT HISPANIC OR LATINO HOUSEHOLDER) [1] - Universe: Specified owner-occupied housing units with a householder who is White alone, not Hispanic or Latino.

## HOUSEHOLDS BY AGE OF HOUSEHOLDER BY HOUSEHOLD TYPE (INCLUDING LIVING ALONE) BY PRESENCE OF OWN CHILDREN UNDER 18 YEARS

#### source data for Chart 1

|   | African American | White, Not Hispanic |
|---|------------------|---------------------|
|   | Dodge County,    | Dodge County,       |
|   | Georgia          | Georgia             |
| Total:                                  | 1,760            | 5,210               |
| Householder 15 to 64 years:             | 1,470            | 3,785               |
| Family households:                      | 1,095            |                     |
| Married-couple family:                  | 517              | 2,283               |
| With own children under 18 years        | 326              |                     |
| No own children under 18 years          | 191              | 1,056               |
| Other family:                           | 578              | 612                 |
| Male householder, no wife present:      | 91               | 139                 |
| With own children under 18 years        | 41               | 86                  |
| No own children under 18 years          | 50               | 53                  |
| Female householder, no husband present: | 487              | 473                 |
| With own children under 18 years        | 332              | 305                 |
| No own children under 18 years          | 155              | 168                 |
| Nonfamily households:                   | 375              | 890                 |
| Householder living alone                | 350              | 774                 |
| Householder not living alone            | 25               | 116                 |
| Householder 65 years and over:          | 290              | 1,425               |
| Family households:                      | 166              | 722                 |
| Married-couple family:                  | 54               | 590                 |
| With own children under 18 years        | 0                | 10                  |
| No own children under 18 years          | 54               | 580                 |
| Other family:                           | 112              | 132                 |
| Male householder, no wife present:      | 7                | 28                  |
| With own children under 18 years        | 0                | 7                   |
| No own children under 18 years          | 7                | 21                  |
| Female householder, no husband present: | 105              | 104                 |
| With own children under 18 years        | 0                | 0                   |
| No own children under 18 years          | 105              | 104                 |
| Nonfamily households:                   | 124              | 703                 |
| Householder living alone                | 116              | 701                 |
| Householder not living alone            | 8                | 2                   |

Source: Data Set: Census 2000 Summary File 3 (SF 3) - Sample Data - P146B. HOUSEHOLDS BY AGE OF HOUSEHOLDER BY HOUSEHOLD TYPE (INCLUDING LIVING ALONE) BY PRESENCE OF OWN CHILDREN UNDER 18 YEARS (BLACK OR AFRICAN AMERICAN ALONE HOUSEHOLDER) [31] - Universe: Households with a householder who is Black or African American alone; P146I. HOUSEHOLDS BY AGE OF HOUSEHOLDER BY HOUSEHOLD TYPE (INCLUDING LIVING ALONE) BY PRESENCE OF OWN CHILDREN UNDER 18 YEARS (WHITE ALONE, NOT HISPANIC OR LATINO HOUSEHOLDER) [31] - Universe: Households with a householder who is White alone, not Hispanic or Latino.

# SCHOOL ENROLLMENT BY LEVEL OF SCHOOL BY TYPE OF SCHOOL FOR THE POPULATION 3 YEARS AND OVER

#### source data for Chart 2

|  | African American | White, Not Hispanic |
|--|------------------|---------------------|
|  | Dodge County,    | Dodge County,       |
|  | Georgia          | Georgia             |
| Total:                                 | 5,388            | 12,722              |
| Enrolled in nursery school, preschool: | 167              | 208                 |
| Public school                          | 157              | 186                 |
| Private school                         | 10               | 22                  |
| Enrolled in kindergarten:              | 104              | 158                 |
| Public school                          | 104              | 158                 |
| Private school                         | 0                | 0                   |
| Enrolled in grade 1 to grade 8:        | 945              | 1,447               |
| Public school                          | 945              | 1,438               |
| Private school                         | 0                | 9                   |
| Enrolled in grade 9 to grade 12:       | 429              | 758                 |
| Public school                          | 408              | 731                 |
| Private school                         | 21               | 27                  |
| Enrolled in college:                   | 116              | 421                 |
| Public school                          | 108              | 349                 |
| Private school                         | 8                | 72                  |
| Not enrolled in school                 | 3,627            | 9,730               |

Source: Data Set: Census 2000 Summary File 3 (SF 3) - Sample Data - P146B. HOUSEHOLDS BY AGE OF HOUSEHOLDER BY HOUSEHOLD TYPE (INCLUDING LIVING ALONE) BY PRESENCE OF OWN CHILDREN UNDER 18 YEARS (BLACK OR AFRICAN AMERICAN ALONE HOUSEHOLDER) [31] - Universe: Households with a householder who is Black or African American alone; P146I. HOUSEHOLDS BY AGE OF HOUSEHOLDER BY HOUSEHOLD TYPE (INCLUDING LIVING ALONE) BY PRESENCE OF OWN CHILDREN UNDER 18 YEARS (WHITE ALONE, NOT HISPANIC OR LATINO HOUSEHOLDER) [31] - Universe: Households with a householder who is White alone, not Hispanic or Latino.

#### SEX BY EDUCATIONAL ATTAINMENT FOR THE POPULATION 25 YEARS AND OVER

#### source data for Chart 3

|   | African American | White, Not Hispanic |
|---|------------------|---------------------|
|   | Dodge County,    | Dodge County,       |
|   | Georgia          | Georgia             |
| Total:                                      | 3,221            | 9,037               |
| Male:                                       | 1,694            | 4,379               |
| Less than 9th grade                         | 286              | 474                 |
| 9th to 12th grade, no diploma               | 447              | 878                 |
| High school graduate (includes equivalency) | 603              | 1,621               |
| Some college, no degree                     | 225              | 644                 |
| Associate degree                            | 57               | 206                 |
| Bachelor's degree                           | 70               | 338                 |
| Graduate or professional degree             | 6                | 218                 |
| Female:                                     | 1,527            | 4,658               |
| Less than 9th grade                         | 178              |                     |
| 9th to 12th grade, no diploma               | 463              |                     |
| High school graduate (includes equivalency) | 599              | 1,739               |
| Some college, no degree                     | 165              | 642                 |
| Associate degree                            | 21               | 228                 |
| Bachelor's degree                           | 52               |                     |
| Graduate or professional degree             | 49               | 311                 |

Source: Data Set: Census 2000 Summary File 3 (SF 3) - Sample Data -- P148B. SEX BY EDUCATIONAL ATTAINMENT FOR THE POPULATION 25 YEARS AND OVER (BLACK OR AFRICAN AMERICAN ALONE) [17] - Universe: Black or African American alone 25 years and over; P148I. SEX BY EDUCATIONAL ATTAINMENT FOR THE POPULATION 25 YEARS AND OVER (WHITE ALONE, NOT HISPANIC OR LATINO) [17] - Universe: White alone, not Hispanic or Latino population 25 years and over.

#### SEX BY EMPLOYMENT STATUS FOR THE POPULATION 16 YEARS AND OVER

#### source data for Charts 4 and 5

|                    | African American | White, Not Hispanic |  |
|--------------------|------------------|---------------------|--|
|                    | Dodge County,    | Dodge County,       |  |
|                    | Georgia          | Georgia             |  |
| Total:             | 3,967            | 10,490              |  |
| Male:              | 2,130            | 5,192               |  |
| In labor force:    | 901              | 3,183               |  |
| In Armed Forces    | 0                | 3                   |  |
| Civilian:          | 901              | 3,180               |  |
| Employed           | 868              | 3,08                |  |
| Unemployed         | 33               | 93                  |  |
| Not in labor force | 1,229            | 2,009               |  |
| Female:            | 1,837            | 5,298               |  |
| In labor force:    | 1,011            | 2,797               |  |
| In Armed Forces    | 0                | 0                   |  |
| Civilian:          | 1,011            | 2,797               |  |
| Employed           | 896              | 2,607               |  |
| Unemployed         | 115              | 190                 |  |
| Not in labor force | 826              | 2,501               |  |

Source: Data Set: Census 2000 Summary File 3 (SF 3) - Sample Data -- P150B. SEX BY EMPLOYMENT STATUS FOR THE POPULATION 16 YEARS AND OVER (BLACK OR AFRICAN AMERICAN ALONE) [15] - Universe: Black or African American alone 16 years and over; P150I. SEX BY EMPLOYMENT STATUS FOR THE POPULATION 16 YEARS AND OVER (WHITE ALONE, NOT HISPANIC OR LATINO) [15] - Universe: White alone, not Hispanic or Latino population 16 years and over.

#### **HOUSEHOLD INCOME IN 1999**

#### source data for Chart 6

|                        | African American | White, Not Hispanic |
|------------------------|------------------|---------------------|
|                        | Dodge County,    | Dodge County,       |
|                        | Georgia          | Georgia             |
| Total:                 | 1,760            | 5,210               |
| Less than \$10,000     | 406              | 752                 |
| \$10,000 to \$14,999   | 275              | 484                 |
| \$15,000 to \$19,999   | 151              | 481                 |
| \$20,000 to \$24,999   | 168              | 476                 |
| \$25,000 to \$29,999   | 144              | 328                 |
| \$30,000 to \$34,999   | 74               | 398                 |
| \$35,000 to \$39,999   | 162              | 395                 |
| \$40,000 to \$44,999   | 60               | 287                 |
| \$45,000 to \$49,999   | 59               | 203                 |
| \$50,000 to \$59,999   | 110              | 394                 |
| \$60,000 to \$74,999   | 67               | 306                 |
| \$75,000 to \$99,999   | 56               | 440                 |
| \$100,000 to \$124,999 | 0                | 115                 |
| \$125,000 to \$149,999 | 4                | 33                  |
| \$150,000 to \$199,999 | 0                | 97                  |
| \$200,000 or more      | 24               | 21                  |

Source: Data Set: Census 2000 Summary File 3 (SF 3) - Sample Data -- P151B. HOUSEHOLD INCOME IN 1999 (BLACK OR AFRICAN AMERICAN ALONE HOUSEHOLDER) [17] - Universe: Households with a householder who is Black or African American alone; P151I. HOUSEHOLD INCOME IN 1999 (WHITE ALONE, NOT HISPANIC OR LATINO HOUSEHOLDER) [17] - Universe: Households with a householder who is White alone, not Hispanic or Latino.

#### **MEDIAN FAMILY INCOME IN 1999**

#### source data for Chart 7

|                              | African American | White, Not Hispanic |  |
|------------------------------|------------------|---------------------|--|
|                              | Dodge County,    | Dodge County,       |  |
|                              | Georgia          | Georgia             |  |
| Median family income in 1999 | \$ 24,871        | \$ 37,531           |  |

Source: Data Set: Census 2000 Summary File 3 (SF 3) - Sample Data -- P155B. MEDIAN FAMILY INCOME IN 1999 (DOLLARS) (BLACK OR AFRICAN AMERICAN ALONE HOUSEHOLDER) [1] - Universe: Families with a householder who is Black or African American alone; P155I. MEDIAN FAMILY INCOME IN 1999 (DOLLARS) (WHITE ALONE, NOT HISPANIC OR LATINO HOUSEHOLDER) [1] - Universe: Families with a householder who is White alone, not Hispanic or Latino.

#### PER CAPITA INCOME IN 1999

#### source data for Chart 8

|                           | African American | White, Not Hispanic |  |
|---------------------------|------------------|---------------------|--|
|                           | Dodge County,    | Dodge County,       |  |
|                           | Georgia          | Georgia             |  |
| Per capita income in 1999 | \$ 10,898        | \$ 16,132           |  |

Source: Data Set: Census 2000 Summary File 3 (SF 3) - Sample Data -- P157B. PER CAPITA INCOME IN 1999 (DOLLARS) (BLACK OR AFRICAN AMERICAN ALONE) [1] - Universe: Black or African American alone; P157I. PER CAPITA INCOME IN 1999 (DOLLARS) (WHITE ALONE, NOT HISPANIC OR LATINO) [1] - Universe: White alone, not Hispanic or Latino population.

#### **POVERTY STATUS IN 1999 BY AGE**

#### source data for Chart 9

|   | African American | White, Not Hispanic |
|---|------------------|---------------------|
|   | Dodge County,    | Dodge County,       |
|   | Georgia          | Georgia             |
| Total:                                    | 4,627            | 12,568              |
| Income in 1999 below poverty level:       | 1,313            | 1,657               |
| Under 5 years                             | 141              | 136                 |
| 5 years                                   | 33               | 18                  |
| 6 to 11 years                             | 161              | 137                 |
| 12 to 17 years                            | 132              | 129                 |
| 18 to 64 years                            | 693              | 892                 |
| 65 to 74 years                            | 61               | 152                 |
| 75 years and over                         | 92               |                     |
| Income in 1999 at or above poverty level: | 3,314            | 10,911              |
| Under 5 years                             | 246              | 611                 |
| 5 years                                   | 64               | 108                 |
| 6 to 11 years                             | 399              | 890                 |
| 12 to 17 years                            | 319              | 961                 |
| 18 to 64 years                            | 2,027            | 6,749               |
| 65 to 74 years                            | 155              | 1,020               |
| 75 years and over                         | 104              | 572                 |

Source: Data Set: Census 2000 Summary File 3 (SF 3) - Sample Data -- P159B. POVERTY STATUS IN 1999 BY AGE (BLACK OR AFRICAN AMERICAN ALONE) [17] - Universe: Black or African American alone for whom poverty status is determined; P159I. POVERTY STATUS IN 1999 BY AGE (WHITE ALONE, NOT HISPANIC OR LATINO) [17] - Universe: White alone, not Hispanic or Latino population for whom poverty status is determined.

#### **MEDIAN EARNINGS IN 1999**

#### source data for Chart 10

|                                      | Africa        | <b>African American</b> |               | White, Not Hispanic |  |
|--------------------------------------|---------------|-------------------------|---------------|---------------------|--|
|                                      | Dodge County, |                         | Dodge County, |                     |  |
|                                      | G             | Georgia                 |               | Georgia             |  |
| Median earnings in 1999              |               |                         |               |                     |  |
| Worked full-time, year-round in 1999 |               |                         |               |                     |  |
| Total                                | \$            | 21,163                  | \$            | 25,562              |  |
| Male                                 | \$            | 22,221                  | \$            | 28,285              |  |
| Female                               | \$            | 19,492                  | \$            | 21,075              |  |
| Other                                |               |                         |               |                     |  |
| Total                                | \$            | 7,857                   | \$            | 8,272               |  |
| Male                                 | \$            | 8,306                   | \$            | 8,780               |  |
| Female                               | \$            | 7,440                   | \$            | 7,892               |  |

Source: Data Set: Census 2000 Summary File 3 (SF 3) - Sample Data -- PCT74B. MEDIAN EARNINGS IN 1999 (DOLLARS) BY WORK EXPERIENCE IN 1999 BY SEX FOR THE POPULATION 16 YEARS AND OVER WITH EARNINGS (BLACK OR AFRICAN AMERICAN ALONE) [6] - Universe: Black or African American alone 16 years and over with earnings in 1999; PCT74I. MEDIAN EARNINGS IN 1999 (DOLLARS) BY WORK EXPERIENCE IN 1999 BY SEX FOR THE POPULATION 16 YEARS AND OVER WITH EARNINGS (WHITE ALONE, NOT HISPANIC OR LATINO) [6] - Universe: White alone, not Hispanic or Latino population 16 years and over with earnings in 1999.

#### TENURE BY RACE OF HOUSEHOLDER

#### source data for Chart 11

|   | Dodge County, |
|---|---------------|
|   | Georgia       |
| Total:  | 7,062         |
| Owner occupied:   | 5,215         |
| Householder who is White alone                                      | 4,101         |
| Householder who is Black or African American alone                  | 1,091         |
| Householder who is American Indian and Alaska Native alone          | 0             |
| Householder who is Asian alone                                      | 14            |
| Householder who is Native Hawaiian and Other Pacific Islander alone | 0             |
| Householder who is Some other race alone                            | 5             |
| Householder who is Two or more races                                | 4             |
| Renter occupied:  | 1,847         |
| Householder who is White alone                                      | 1,172         |
| Householder who is Black or African American alone                  | 613           |
| Householder who is American Indian and Alaska Native alone          | 19            |
| Householder who is Asian alone                                      | 0             |
| Householder who is Native Hawaiian and Other Pacific Islander alone | 0             |
| Householder who is Some other race alone                            | 28            |
| Householder who is Two or more races                                | 15            |

White alone, not Hispanic

White, Not Hispanic
Dodge County,
Georgia

|                 | Georgia |
|-----------------|---------|
| Total:          | 5,260   |
| Owner occupied  | 4,097   |
| Renter occupied | 1,163   |

Source: Data Set: Census 2000 Summary File 3 (SF 3) - Sample Data -- H11. TENURE BY RACE OF HOUSEHOLDER [17] - Universe: Occupied housing units; H13. TENURE (WHITE ALONE, NOT HISPANIC OR LATINO HOUSEHOLDER) [3] - Universe: Occupied housing units with a householder who is White alone, not Hispanic or Latino.

#### OCCUPANTS PER ROOM

#### source data for Chart 12

|   | Afr | ican <i>i</i> | Amer | ican | White | , N | ot F | lispani | C |
|---|-----|---------------|------|------|-------|-----|------|---------|---|
| _ | _   | -             |      |      |       | •   | _    |         |   |

|                                 | Dodge County, | Dodge County, |
|---------------------------------|---------------|---------------|
|                                 | Georgia       | Georgia       |
| Total:                          | 1,704         | 5,260         |
| 1.00 or less occupants per room | 1,601         | 5,145         |
| 1.01 or more occupants per room | 103           | 115           |

Source: Data Set: Census 2000 Summary File 3 (SF 3) - Sample Data -- HCT29B. OCCUPANTS PER ROOM (BLACK OR AFRICAN AMERICAN ALONE HOUSEHOLDER) [3] - Universe: Occupied housing units with a householder who is Black or African American alone; HCT29I. OCCUPANTS PER ROOM (WHITE ALONE, NOT HISPANIC OR LATINO HOUSEHOLDER) [3] - Universe: Occupied housing units with a householder who is White alone, not Hispanic or Latino.

#### TELEPHONE SERVICE AVAILABLE

#### source data for Chart 13

African American White, Not Hispanic

|                                  | Dodge County,<br>Georgia | Dodge County,<br>Georgia |
|----------------------------------|--------------------------|--------------------------|
| Total:                           | 1,704                    | 5,260                    |
| With telephone service available | 1,403                    | 4,950                    |
| No telephone service available   | 301                      | 310                      |

Source: Data Set: Census 2000 Summary File 3 (SF 3) - Sample Data -- HCT32B. TELEPHONE SERVICE AVAILABLE (BLACK OR AFRICAN AMERICAN ALONE HOUSEHOLDER) [3] - Universe: Occupied housing units with a householder who is Black or African American alone; HCT32I. TELEPHONE SERVICE AVAILABLE (WHITE ALONE, NOT HISPANIC OR LATINO HOUSEHOLDER) [3] - Universe: Occupied housing units with a householder who is White alone, not Hispanic or Latino.

#### **VEHICLES AVAILABLE**

African American White Not Hispanic

4,853

1,359

#### source data for Chart 14

1 or more vehicles available

|                      | Anican American | winte, Not inspaine |
|----------------------|-----------------|---------------------|
|                      | Dodge County,   | Dodge County,       |
|                      | Georgia         | Georgia             |
| Total:               | 1,704           | 5,260               |
| No vehicle available | 345             | 407                 |

Source: Data Set: Census 2000 Summary File 3 (SF 3) - Sample Data -- HCT33B. VEHICLES AVAILABLE (BLACK OR AFRICAN AMERICAN ALONE HOUSEHOLDER) [3] - Universe: Occupied housing units with a householder who is Black or African American alone;; HCT33I. VEHICLES AVAILABLE (WHITE ALONE, NOT HISPANIC OR LATINO HOUSEHOLDER) [3] - Universe: Occupied housing units with a householder who is White alone, not Hispanic or Latino.

#### PLUMBING FACILITIES

#### source data for Chart 15

|                                      | African American | White, Not Hispanic |
|--------------------------------------|------------------|---------------------|
|                                      | Dodge County,    | Dodge County,       |
|                                      | Georgia          | Georgia             |
| Total:                               | 1,704            | 5,260               |
| Complete plumbing facilities         | 1,639            | 5,214               |
| Lacking complete plumbing facilities | 65               | 46                  |

Source: Data Set: Census 2000 Summary File 3 (SF 3) - Sample Data -- HCT34B. PLUMBING FACILITIES (BLACK OR AFRICAN AMERICAN ALONE HOUSEHOLDER) [3] - Universe: Occupied housing units with a householder who is Black or African American alone; HCT34I. PLUMBING FACILITIES (WHITE ALONE, NOT HISPANIC OR LATINO HOUSEHOLDER) [3] - Universe: Occupied housing units with a householder who is White alone, not Hispanic or Latino.

#### GROSS RENT AS A PERCENTAGE OF HOUSEHOLD INCOME IN 1999

#### source data for Chart 16

|                      | African American | White, Not Hispanic |
|----------------------|------------------|---------------------|
|                      | Dodge County,    | Dodge County,       |
|                      | Georgia          | Georgia             |
| Total:               | 606              | 1,142               |
| Less than 10 percent | 58               | 98                  |
| 10 to 14 percent     | 57               | 155                 |
| 15 to 19 percent     | 76               | 142                 |
| 20 to 24 percent     | 82               | 124                 |
| 25 to 29 percent     | 42               | 93                  |
| 30 to 34 percent     | 20               | 55                  |
| 35 to 39 percent     | 30               | 40                  |
| 40 to 49 percent     | 26               | 85                  |
| 50 percent or more   | 110              | 147                 |
| Not computed         | 105              | 203                 |

Source: Data Set: Census 2000 Summary File 3 (SF 3) - Sample Data -- HCT39B. GROSS RENT AS A PERCENTAGE OF HOUSEHOLD INCOME IN 1999 (BLACK OR AFRICAN AMERICAN ALONE HOUSEHOLDER) [11] - Universe: Specified renter-occupied housing units with a householder who is Black or African American alone; HCT39I. GROSS RENT AS A PERCENTAGE OF HOUSEHOLD INCOME IN 1999 (WHITE ALONE, NOT HISPANIC OR LATINO HOUSEHOLDER) [11] - Universe: Specified renter-occupied housing units with a householder who is White alone, not Hispanic or Latino.

#### MEDIAN GROSS RENT

#### source data for Chart 17

|                   | African American | White, Not Hispanic |
|-------------------|------------------|---------------------|
|                   | Dodge County,    | Dodge County,       |
|                   | Georgia          | Georgia             |
| Median gross rent | \$ 284           | \$ 333              |

Source: Data Set: Census 2000 Summary File 3 (SF 3) - Sample Data -- HCT37B. MEDIAN GROSS RENT (DOLLARS) (BLACK OR AFRICAN AMERICAN ALONE HOUSEHOLDER) [1] - Universe: Specified renter-occupied housing units paying cash rent with a householder who is Black or African American alone; HCT37I. MEDIAN GROSS RENT (DOLLARS) (WHITE ALONE, NOT HISPANIC OR LATINO HOUSEHOLDER) [1] - Universe: Specified renter-occupied housing units paying cash rent with a householder who is White alone, not Hispanic or Latino.

#### MEDIAN HOME VALUE

#### source data for Chart 18

|              | African American | White, Not Hispanic |
|--------------|------------------|---------------------|
|              | Dodge County,    | Dodge County,       |
|              | Georgia          | Georgia             |
| Median value | \$ 39,500        | \$ 57,900           |

Source: Data Set: Census 2000 Summary File 3 (SF 3) - Sample Data -- HCT42B. MEDIAN VALUE (DOLLARS) (BLACK OR AFRICAN AMERICAN ALONE HOUSEHOLDER) [1] - Universe: Specified owner-occupied housing units with a householder who is Black or African American alone; HCT42I. MEDIAN VALUE (DOLLARS) (WHITE ALONE, NOT HISPANIC OR LATINO HOUSEHOLDER) [1] - Universe: Specified owner-occupied housing units with a householder who is White alone, not Hispanic or Latino.