**Selected Socio-Economic Data** 

**Eagle County, Colorado** 

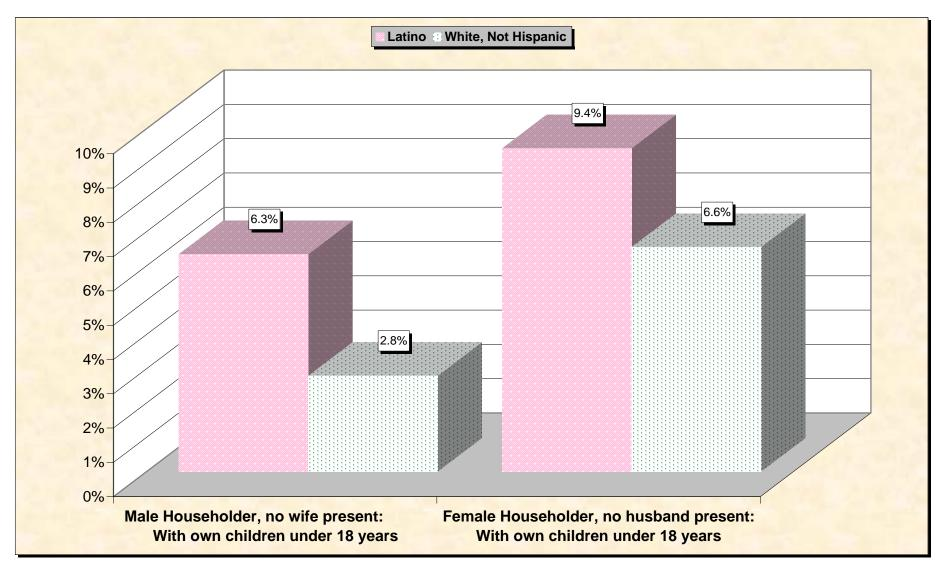
Latino and White, Not Hispanic

Data Set: Census 2000 Summary File 3 (SF 3) - Sample Data

www.fairdata2000.com

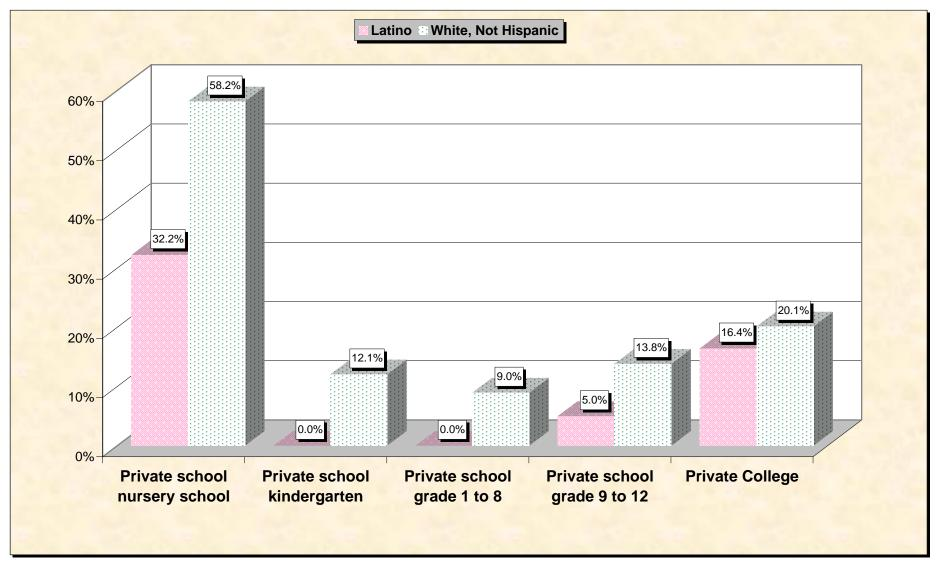
<u>1-May-03</u>

## Chart 1 -- Single-Parent Family Households (Householder 15 to 64 years) Eagle County, Colorado



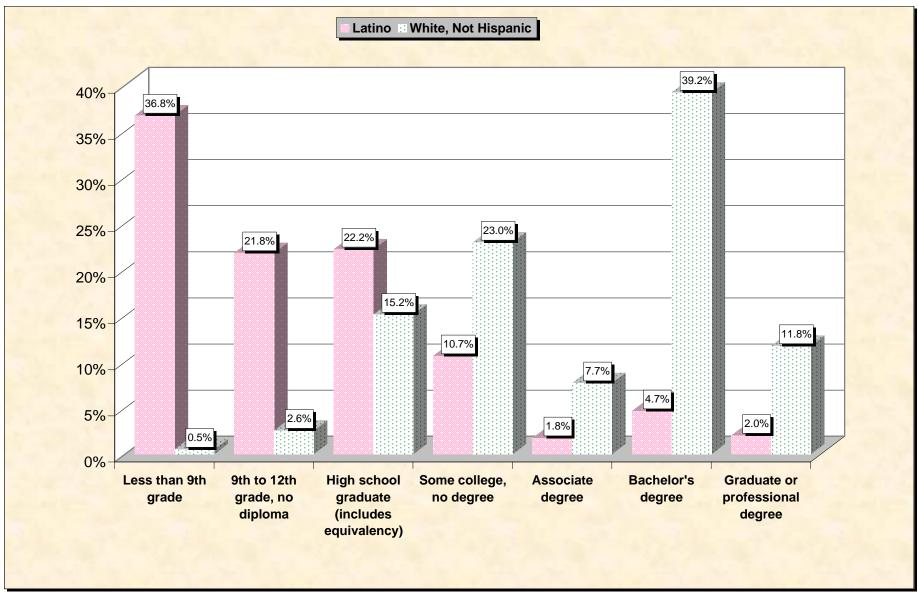
Source: Data Set: Census 2000 Summary File 3 (SF 3) - Sample Data - P146H. HOUSEHOLDS BY AGE OF HOUSEHOLDER BY HOUSEHOLD TYPE (INCLUDING LIVING ALONE) BY PRESENCE OF OWN CHILDREN UNDER 18 YEARS (HISPANIC OR LATINO HOUSEHOLDER) [31] - Universe: Households with a householder who is Hispanic or Latino; P146I. HOUSEHOLDS BY AGE OF HOUSEHOLDER BY HOUSEHOLD TYPE (INCLUDING LIVING ALONE) BY PRESENCE OF OWN CHILDREN UNDER 18 YEARS (WHITE ALONE, NOT HISPANIC OR LATINO HOUSEHOLDER) [31] - Universe: Households with a householder who is White alone, not Hispanic or Latino.

## Chart 2 -- Private School Enrollment (3 years and over) Eagle County, Colorado



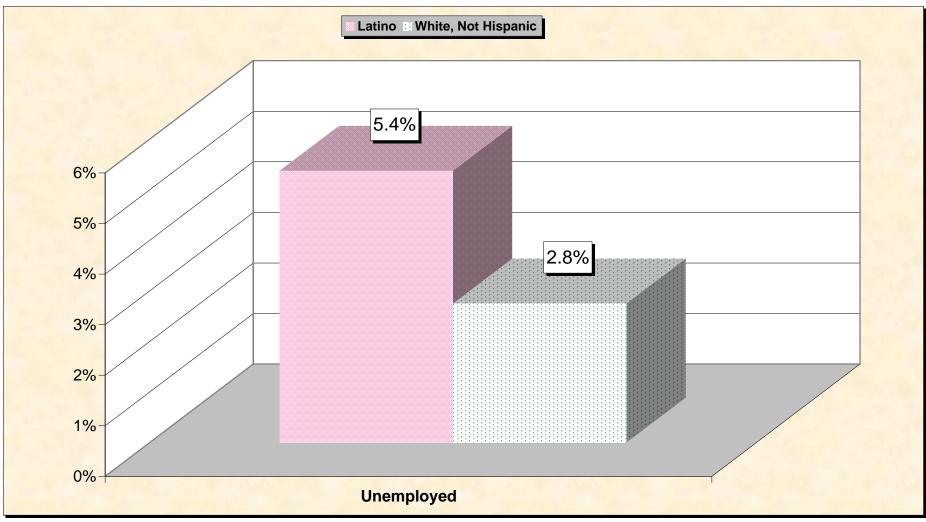
Source: Data Set: Census 2000 Summary File 3 (SF 3) - Sample Data -- P147H. SCHOOL ENROLLMENT BY LEVEL OF SCHOOL BY TYPE OF SCHOOL FOR THE POPULATION 3 YEARS AND OVER (HISPANIC OR LATINO) [17] - Universe: Hispanic or Latino population 3 years and over; P147I. SCHOOL ENROLLMENT BY LEVEL OF SCHOOL BY TYPE OF SCHOOL FOR THE POPULATION 3 YEARS AND OVER (WHITE ALONE, NOT HISPANIC OR LATINO) [17] - Universe: White alone, not Hispanic or Latino population 3 years and over.

## Chart 3 -- Educational Attainment (25 years and over) Eagle County, Colorado



Source: Data Set: Census 2000 Summary File 3 (SF 3) - Sample Data -- P148H. SEX BY EDUCATIONAL ATTAINMENT FOR THE POPULATION 25 YEARS AND OVER (HISPANIC OR LATINO) [17] - Universe: Hispanic or Latino population 25 years and over; P148H. SEX BY EDUCATIONAL ATTAINMENT FOR THE POPULATION 25 YEARS AND OVER (WHITE ALONE, NOT HISPANIC OR LATINO) [17] - Universe: White alone, not Hispanic or Latino population 25 years and over.

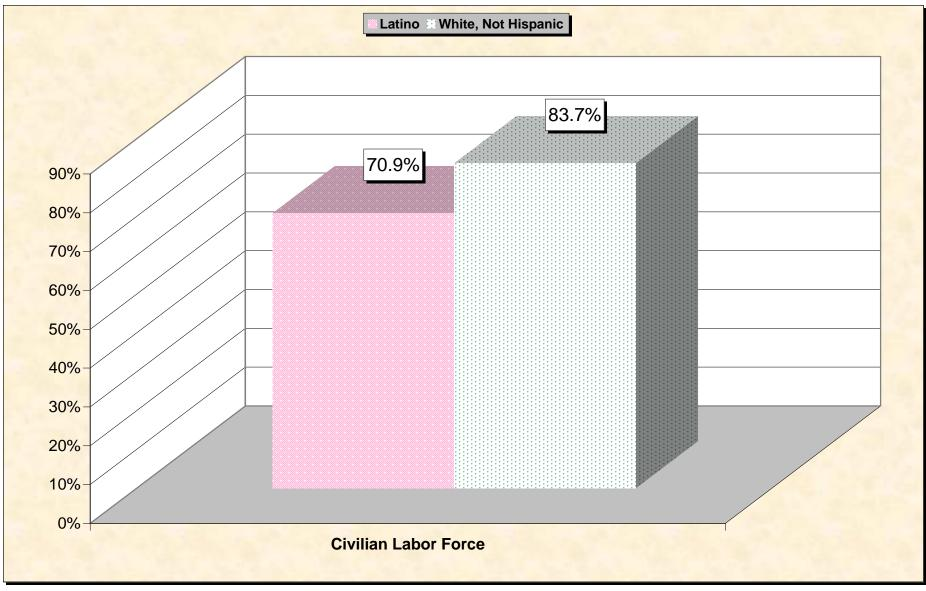
## Chart 4 -- Unemployment Rate (Civilian Labor Force) Eagle County, Colorado



#### Note: Unemployment rate is defined as a percentage of the civilian labor force.

Source: Data Set: Census 2000 Summary File 3 (SF 3) - Sample Data -- P150H. SEX BY EMPLOYMENT STATUS FOR THE POPULATION 16 YEARS AND OVER (HISPANIC OR LATINO) [15] - Universe: Hispanic or Latino population 16 years and over; P150I. SEX BY EMPLOYMENT STATUS FOR THE POPULATION 16 YEARS AND OVER (WHITE ALONE, NOT HISPANIC OR LATINO) [15] - Universe: White alone, not Hispanic or Latino population 16 years and over

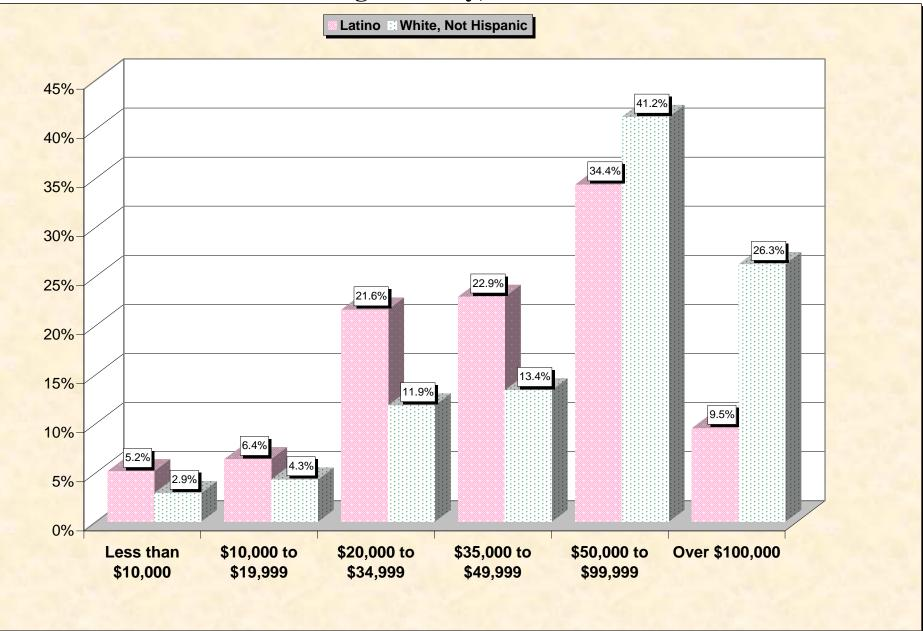
## Chart 5 -- Labor Force Participation (Civilian Labor Force) Eagle County, Colorado



#### Note: Labor force participation rate is defined as a percentage of the civilian population over 16.

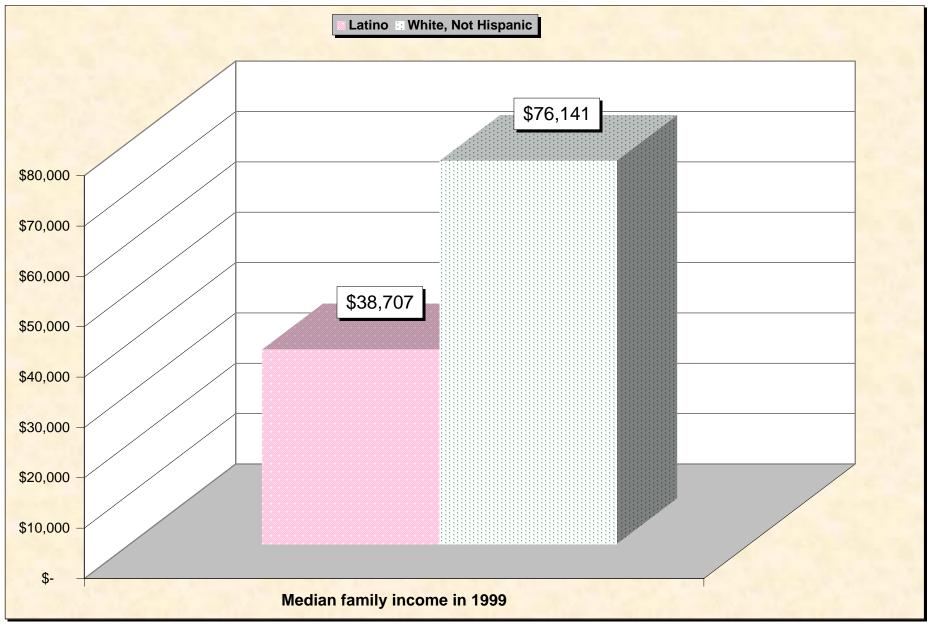
Source: Data Set: Census 2000 Summary File 3 (SF 3) - Sample Data -- P150H. SEX BY EMPLOYMENT STATUS FOR THE POPULATION 16 YEARS AND OVER (HISPANIC OR LATINO) [15] - Universe: Hispanic or Latino population 16 years and over; P150I. SEX BY EMPLOYMENT STATUS FOR THE POPULATION 16 YEARS AND OVER (WHITE ALONE, NOT HISPANIC OR LATINO) [15] - Universe: White alone, not Hispanic or Latino population 16 years and over

### Chart 6 -- Household Income in 1999 Eagle County, Colorado



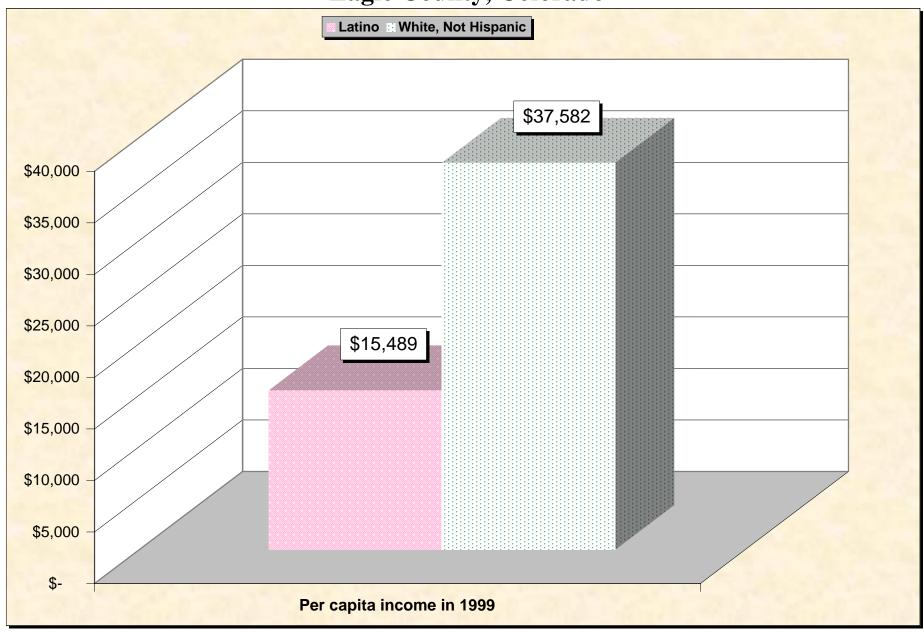
Source: Data Set: Census 2000 Summary File 3 (SF 3) - Sample Data -- P151H. HOUSEHOLD INCOME IN 1999 (HISPANIC OR LATINO HOUSEHOLDER) [17] - Universe: Households with a householder who is Hispanic or Latino; P151I. HOUSEHOLD INCOME IN 1999 (WHITE ALONE, NOT HISPANIC OR LATINO HOUSEHOLDER) [17] - Universe: Households with a householder who is White alone, not Hispanic or Latino

## Chart 7 -- Median Family Income In 1999 Eagle County, Colorado



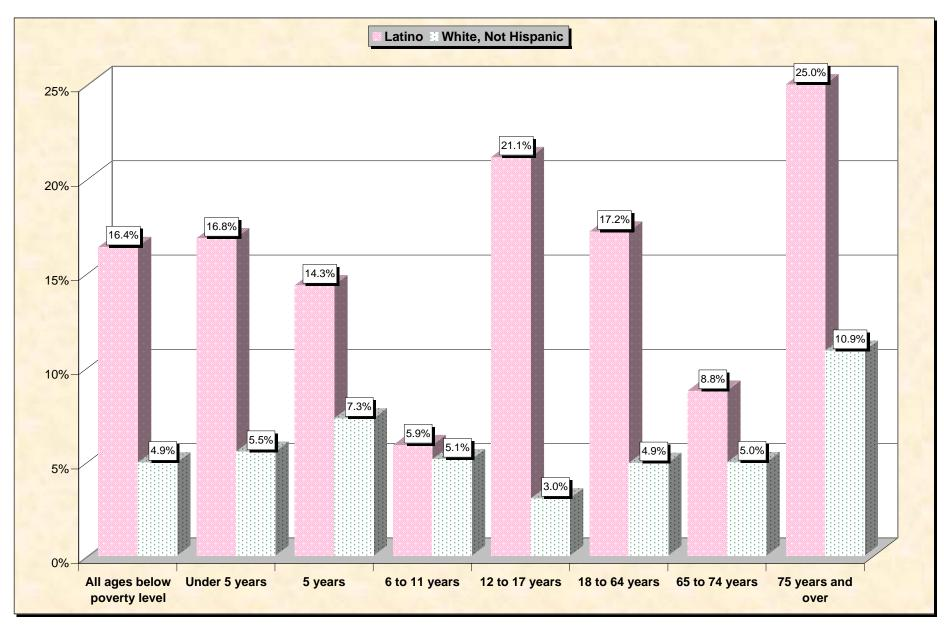
Source: Data Set: Census 2000 Summary File 3 (SF 3) - Sample Data -- P155H. MEDIAN FAMILY INCOME IN 1999 (DOLLARS) (HISPANIC OR LATINO HOUSEHOLDER) [1] - Universe: Families with a householder who is Hispanic or Latino; P155I. MEDIAN FAMILY INCOME IN 1999 (DOLLARS) (WHITE ALONE, NOT HISPANIC OR LATINO HOUSEHOLDER) [1] - Universe: Families with a householder who is White alone, not Hispanic or Latino

## Chart 8 -- Per Capita Income In 1999 Eagle County, Colorado



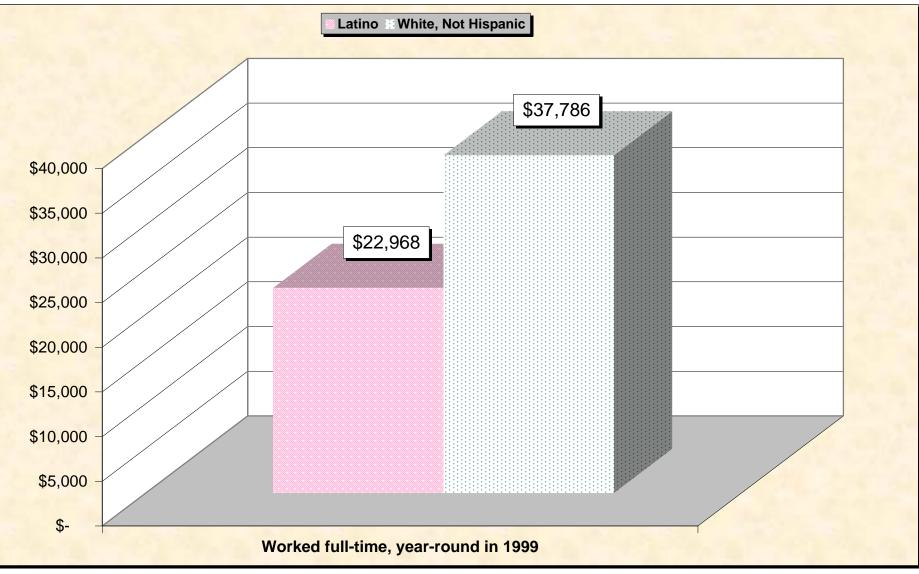
Source: Data Set: Census 2000 Summary File 3 (SF 3) - Sample Data -- P157H. PER CAPITA INCOME IN 1999 (DOLLARS) (HISPANIC OR LATINO ) [1] - Universe: Hispanic or Latino population; P157I. PER CAPITA INCOME IN 1999 (DOLLARS) (WHITE ALONE, NOT HISPANIC OR LATINO) [1] - Universe: White alone, not Hispanic or Latino population

## Chart 9 -- Income in 1999 Below Poverty Level by Age Eagle County, Colorado



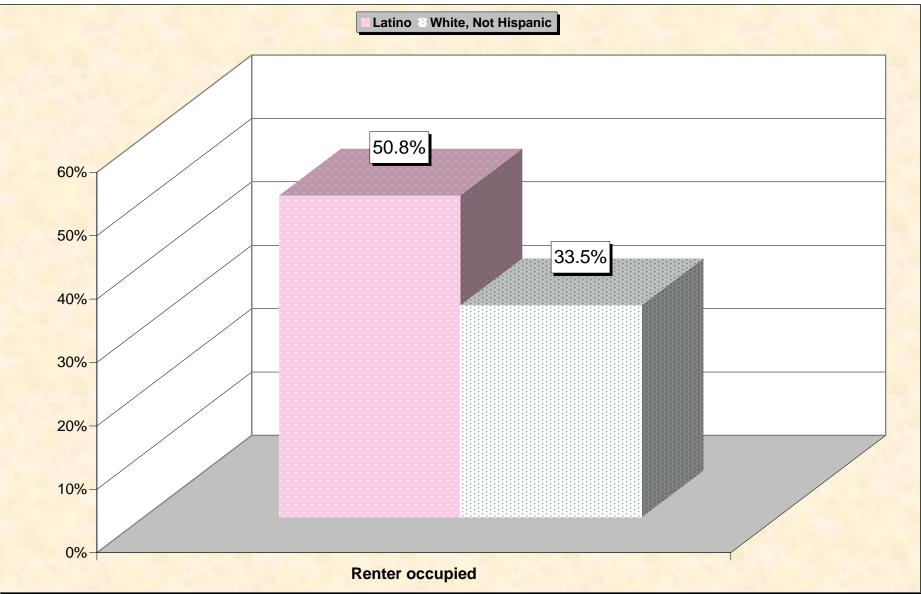
Source: Data Set: Census 2000 Summary File 3 (SF 3) - Sample Data -- P159H. POVERTY STATUS IN 1999 BY AGE (HISPANIC OR LATINO) [17] - Universe: Hispanic or Latino population for whom poverty status is determined; P159I. POVERTY STATUS IN 1999 BY AGE (WHITE ALONE, NOT HISPANIC OR LATINO) [17] - Universe: White alone, not Hispanic or Latino population for whom poverty status is determined.

## Chart 10 -- Median Earnings in 1999 Eagle County, Colorado



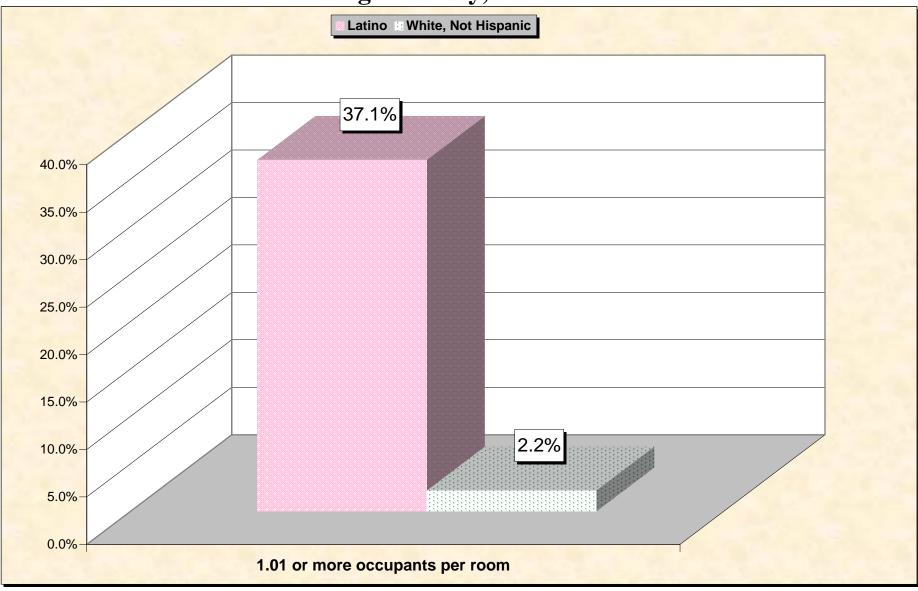
Source: Data Set: Census 2000 Summary File 3 (SF 3) - Sample Data -- PCT74H. MEDIAN EARNINGS IN 1999 (DOLLARS) BY WORK EXPERIENCE IN 1999 BY SEX FOR THE POPULATION 16 YEARS AND OVER WITH EARNINGS (HISPANIC OR LATINO) [6] - Universe: Hispanic or Latino population 16 years and over with earnings in 1999; PCT74I. MEDIAN EARNINGS IN 1999 (DOLLARS) BY WORK EXPERIENCE IN 1999 BY SEX FOR THE POPULATION 16 YEARS AND OVER WITH EARNINGS (WHITE ALONE, NOT HISPANIC OR LATINO) [6] - Universe: White alone, not Hispanic or Latino population 16 years and over with earnings in 1999

## Chart 11 -- Renter-Occupied Housing Eagle County, Colorado



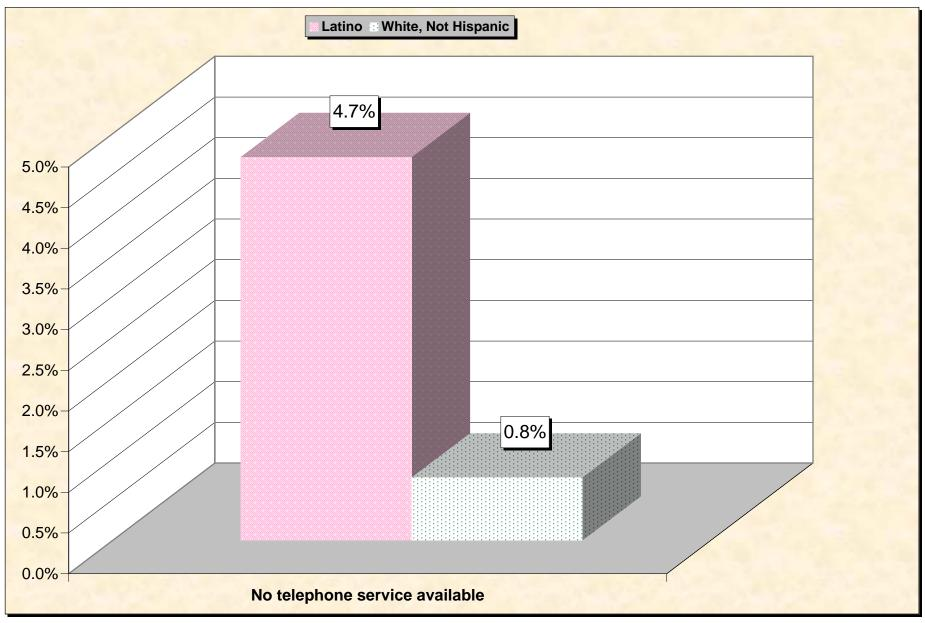
Source: Data Set: Census 2000 Summary File 3 (SF 3) - Sample Data -- H12. TENURE (HISPANIC OR LATINO HOUSEHOLDER) [3] - Universe: Occupied housing units with a householder who is Hispanic or Latino; H13. TENURE (WHITE ALONE, NOT HISPANIC OR LATINO HOUSEHOLDER) [3] - Universe: Occupied housing units with a householder who is White alone, not Hispanic or Latino.

### Chart 12 -- Occupants Per Room (Crowding) by Household Eagle County, Colorado



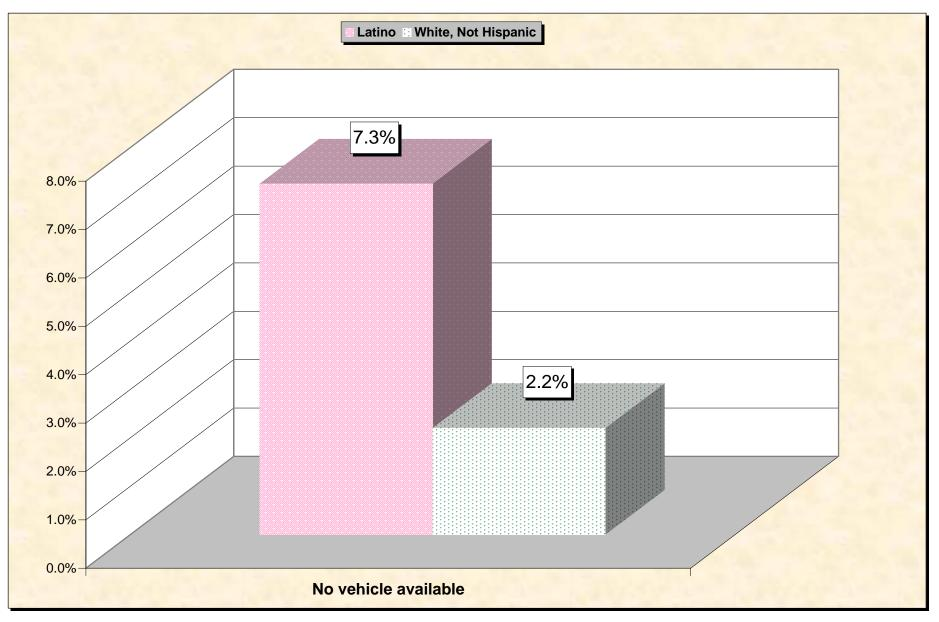
Source: Data Set: Census 2000 Summary File 3 (SF 3) - Sample Data -- HCT29H. OCCUPANTS PER ROOM (HISPANIC OR LATINO HOUSEHOLDER) [3] - Universe: Occupied housing units with a householder who is Hispanic or Latino; HCT29I. OCCUPANTS PER ROOM (WHITE ALONE, NOT HISPANIC OR LATINO HOUSEHOLDER) [3] - Universe: Occupied housing units with a householder who is White alone, not Hispanic or Latino

## Chart 13 -- Lack of Telephone Service by Household Eagle County, Colorado



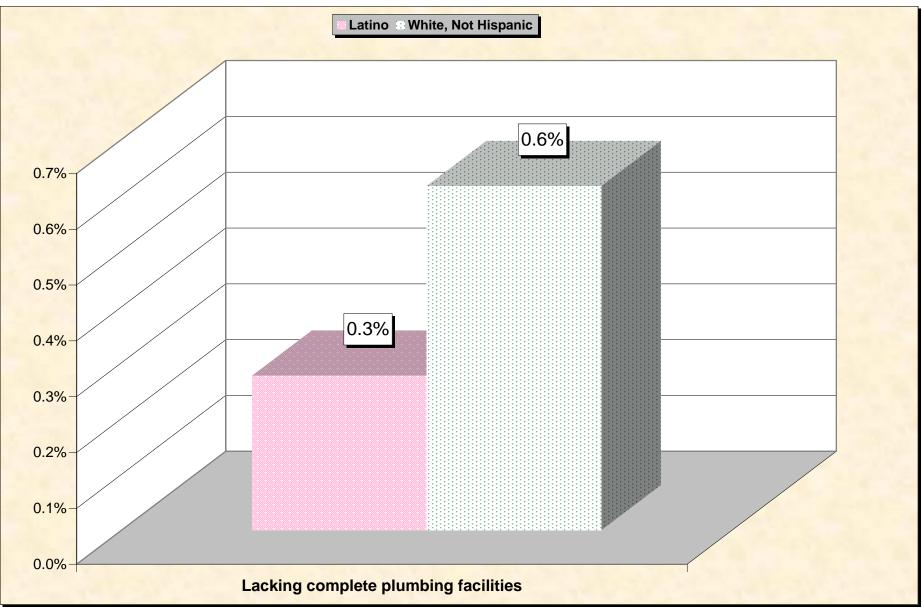
Source: Data Set: Census 2000 Summary File 3 (SF 3) - Sample Data -- HCT32H. TELEPHONE SERVICE AVAILABLE (HISPANIC OR LATINO HOUSEHOLDER) [3] - Universe: Occupied housing units with a householder who is Hispanic or Latino; HCT32I. TELEPHONE SERVICE AVAILABLE (WHITE ALONE, NOT HISPANIC OR LATINO HOUSEHOLDER) [3] - Universe: Occupied housing units with a householder who is White alone, not Hispanic or Latino

## Chart 14 -- Lack of Vehicle By Household Eagle County, Colorado



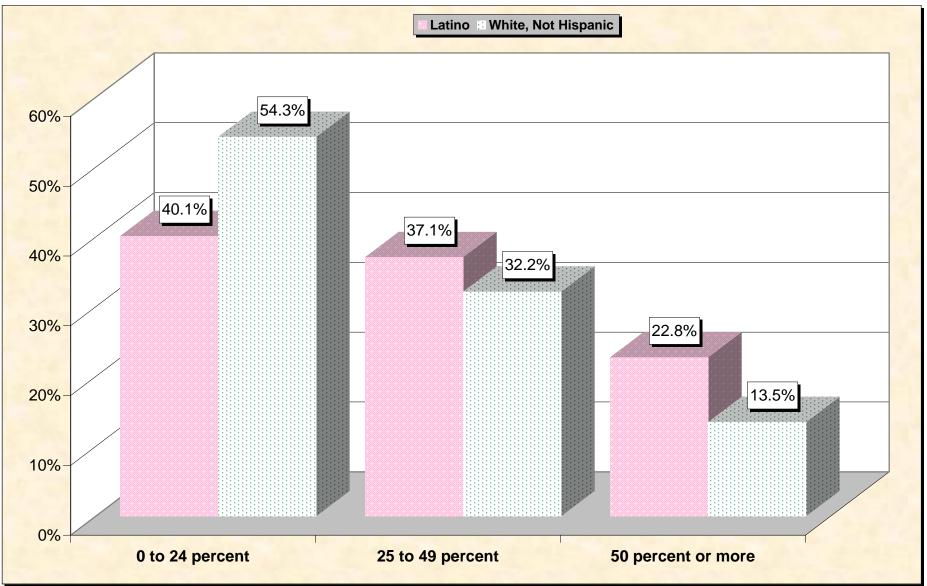
Source: Data Set: Census 2000 Summary File 3 (SF 3) - Sample Data -- HCT33H. VEHICLES AVAILABLE (HISPANIC OR LATINO HOUSEHOLDER) [3] - Universe: Occupied housing units with a householder who is Hispanic or Latino;; HCT33I. VEHICLES AVAILABLE (WHITE ALONE, NOT HISPANIC OR LATINO HOUSEHOLDER) [3] - Universe: Occupied housing units with a householder who is White alone, not Hispanic or Latino

## Chart 15 -- Lack of Plumbing By Household Eagle County, Colorado



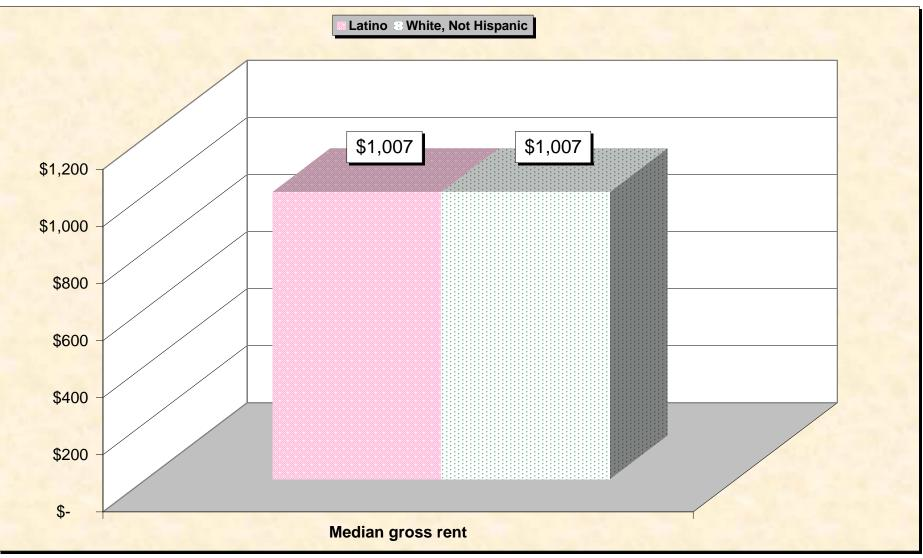
Source: Data Set: Census 2000 Summary File 3 (SF 3) - Sample Data -- HCT34H. PLUMBING FACILITIES (HISPANIC OR LATINO HOUSEHOLDER) [3] - Universe: Occupied housing units with a householder who is Hispanic or Latino; HCT34I. PLUMBING FACILITIES (WHITE ALONE, NOT HISPANIC OR LATINO HOUSEHOLDER) [3] - Universe: Occupied housing units with a householder who is White alone, not Hispanic or Latino.

## Chart 16 -- Gross Rent as a Percentage of Household Income in 1999 Eagle County, Colorado



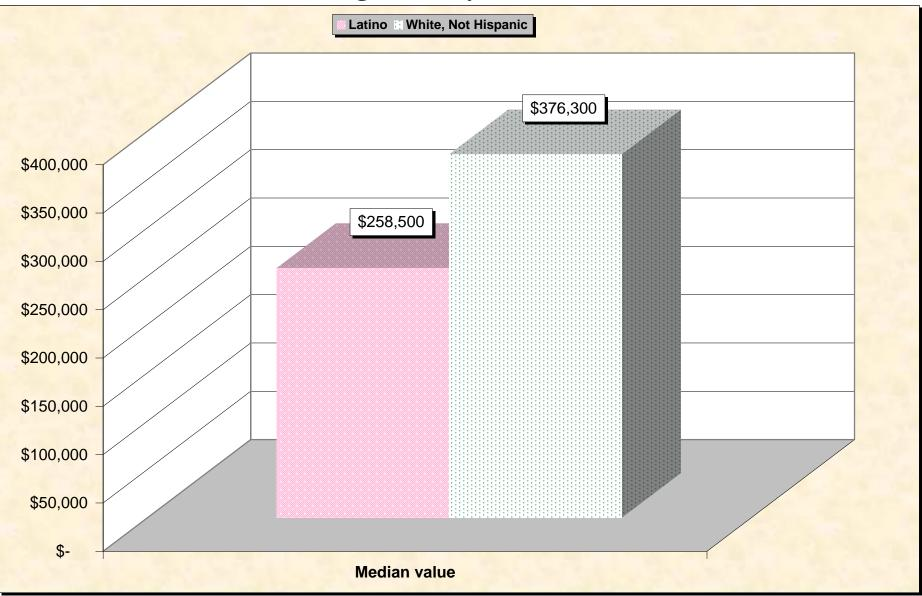
Source: Data Set: Census 2000 Summary File 3 (SF 3) - Sample Data -- HCT39H. GROSS RENT AS A PERCENTAGE OF HOUSEHOLD INCOME IN 1999 (HISPANIC OR LATINO HOUSEHOLDER) [11] - Universe: Specified renter-occupied housing units with a householder who is Hispanic or Latino; HCT39I. GROSS RENT AS A PERCENTAGE OF HOUSEHOLD INCOME IN 1999 (WHITE ALONE, NOT HISPANIC OR LATINO HOUSEHOLDER) [11] - Universe: Specified renter-occupied housing units with a householder) [11] - Universe: Specified renter-occupied housing units with a householder) [11] - Universe: Specified renter-occupied housing units with a householder who is White alone, not Hispanic or Latino.

## Chart 17 -- Median Gross Rent By Household Eagle County, Colorado



Source: Data Set: Census 2000 Summary File 3 (SF 3) - Sample Data -- HCT37H. MEDIAN GROSS RENT (DOLLARS) (HISPANIC OR LATINO HOUSEHOLDER) [1] - Universe: Specified renter-occupied housing units paying cash rent with a householder who is Hispanic or Latino; HCT37I. MEDIAN GROSS RENT (DOLLARS) (WHITE ALONE, NOT HISPANIC OR LATINO HOUSEHOLDER) [1] - Universe: Specified renter-occupied housing units paying cash rent with a householder who is Hispanic or Latino; HCT37I. MEDIAN GROSS RENT (DOLLARS) (WHITE ALONE, NOT HISPANIC OR LATINO HOUSEHOLDER) [1] - Universe: Specified renter-occupied housing units paying cash rent with a householder who is White alone, not Hispanic or Latino

## Chart 18 -- Median Home Value By Household Eagle County, Colorado



Source: Data Set: Census 2000 Summary File 3 (SF 3) - Sample Data -- HCT42H. MEDIAN VALUE (DOLLARS) (HISPANIC OR LATINO HOUSEHOLDER) [1] - Universe: Specified owneroccupied housing units with a householder who is Hispanic or Latino; HCT42I. MEDIAN VALUE (DOLLARS) (WHITE ALONE, NOT HISPANIC OR LATINO HOUSEHOLDER) [1] - Universe: Specified owner-occupied housing units with a householder who is White alone, not Hispanic or Latino

### HOUSEHOLDS BY AGE OF HOUSEHOLDER BY HOUSEHOLD TYPE (INCLUDING LIVING ALONE) BY PRESENCE OF OWN CHILDREN UNDER 18 YEARS

#### Source data for Chart 1

	Latino	White, Not Hispanic
	Eagle County,	Eagle County,
	Colorado	Colorado
Total:	2,128	12,750
Householder 15 to 64 years:	2,080	12,041
Family households:	1,781	6,685
Married-couple family:	1,376	5,767
With own children under 18 years	1,034	3,047
No own children under 18 years	342	2,720
Other family:	405	918
Male householder, no wife present:	205	363
With own children under 18 years	113	187
No own children under 18 years	92	176
Female householder, no husband present:	200	555
With own children under 18 years	168	438
No own children under 18 years	32	117
Nonfamily households:	299	5,356
Householder living alone	71	2,790
Householder not living alone	228	2566
Householder 65 years and over:	48	709
Family households:	34	411
Married-couple family:	21	380
With own children under 18 years	0	5
No own children under 18 years	21	375
Other family:	13	31
Male householder, no wife present:	4	19
With own children under 18 years	0	0
No own children under 18 years	4	19
Female householder, no husband present:	9	12
With own children under 18 years	0	0
No own children under 18 years	9	12
Nonfamily households:	14	298
Householder living alone	14	260
Householder not living alone	0	38

Source: Data Set: Census 2000 Summary File 3 (SF 3) - Sample Data - P146H. HOUSEHOLDS BY AGE OF HOUSEHOLDER BY HOUSEHOLD TYPE (INCLUDING LIVING ALONE) BY PRESENCE OF OWN CHILDREN UNDER 18 YEARS (HISPANIC OR LATINO HOUSEHOLDER) [31] - Universe: Households with a householder who is Hispanic or Latino; P146I. HOUSEHOLDS BY AGE OF HOUSEHOLDER BY HOUSEHOLD TYPE (INCLUDING LIVING ALONE) BY PRESENCE OF OWN CHILDREN UNDER 18 YEARS (WHITE ALONE, NOT HISPANIC OR LATINO HOUSEHOLDER) [31] - Universe: Households with a householder who is White alone, not Hispanic or Latino.

# SCHOOL ENROLLMENT BY LEVEL OF SCHOOL BY TYPE OF SCHOOL FOR THE POPULATION 3 YEARS AND OVER

#### Source data for Chart 2

	Latino	White, Not Hispanic
	Eagle County,	Eagle County,
	Colorado	Colorado
Total:	8,961	29,812
Enrolled in nursery school, preschool:	149	619
Public school	101	259
Private school	48	360
Enrolled in kindergarten:	291	431
Public school	291	379
Private school	0	52
Enrolled in grade 1 to grade 8:	1,150	3,017
Public school	1,150	2,746
Private school	0	271
Enrolled in grade 9 to grade 12:	521	1,215
Public school	495	1,047
Private school	26	168
Enrolled in college:	225	1,340
Public school	188	1,070
Private school	37	270
Not enrolled in school	6,625	23,190

Source: Data Set: Census 2000 Summary File 3 (SF 3) - Sample Data - P146H. HOUSEHOLDS BY AGE OF HOUSEHOLDER BY HOUSEHOLD TYPE (INCLUDING LIVING ALONE) BY PRESENCE OF OWN CHILDREN UNDER 18 YEARS (HISPANIC OR LATINO HOUSEHOLDER) [31] - Universe: Households with a householder who is Hispanic or Latino; P146I. HOUSEHOLDS BY AGE OF HOUSEHOLDER BY HOUSEHOLD TYPE (INCLUDING LIVING ALONE) BY PRESENCE OF OWN CHILDREN UNDER 18 YEARS (WHITE ALONE, NOT HISPANIC OR LATINO HOUSEholder who is White alone, not Hispanic or Latino.

### SEX BY EDUCATIONAL ATTAINMENT FOR THE POPULATION 25 YEARS AND OVER

#### Source data for Chart 3

	Latino	White, Not Hispanic
	Eagle County,	Eagle County,
	Colorado	Colorado
Total:	4,941	21,595
Male:	2,859	11,810
Less than 9th grade	1,139	84
9th to 12th grade, no diploma	712	293
High school graduate (includes equivalency)	590	1,946
Some college, no degree	187	2,612
Associate degree	26	902
Bachelor's degree	163	4,615
Graduate or professional degree	42	1,358
Female:	2,082	9,785
Less than 9th grade	677	31
9th to 12th grade, no diploma	367	262
High school graduate (includes equivalency)	509	
Some college, no degree	340	2,352
Associate degree	61	769
Bachelor's degree	69	3,861
Graduate or professional degree	59	1,183

Source: Data Set: Census 2000 Summary File 3 (SF 3) - Sample Data -- P148H. SEX BY EDUCATIONAL ATTAINMENT FOR THE POPULATION 25 YEARS AND OVER (HISPANIC OR LATINO) [17] - Universe: Hispanic or Latino population 25 years and over; P148I. SEX BY EDUCATIONAL ATTAINMENT FOR THE POPULATION 25 YEARS AND OVER (WHITE ALONE, NOT HISPANIC OR LATINO) [17] - Universe: White alone, not Hispanic or Latino population 25 years and over.

### SEX BY EMPLOYMENT STATUS FOR THE POPULATION 16 YEARS AND OVER

#### Source data for Charts 4 and 5

	Latino	White, Not Hispanic
	Eagle County,	Eagle County,
	Colorado	Colorado
Total:	6,955	25,044
Male:	4,024	13,810
In labor force:	3,133	12,167
In Armed Forces	0	0
Civilian:	3,133	12,167
Employed	2,970	11,766
Unemployed	163	401
Not in labor force	891	1,643
Female:	2,931	11,234
In labor force:	1,796	8,807
In Armed Forces	0	0
Civilian:	1,796	8,807
Employed	1,694	8,631
Unemployed	102	176
Not in labor force	1,135	2,427

Source: Data Set: Census 2000 Summary File 3 (SF 3) - Sample Data -- P150H. SEX BY EMPLOYMENT STATUS FOR THE POPULATION 16 YEARS AND OVER (HISPANIC OR LATINO) [15] - Universe: Hispanic or Latino population 16 years and over; P150I. SEX BY EMPLOYMENT STATUS FOR THE POPULATION 16 YEARS AND OVER (WHITE ALONE, NOT HISPANIC OR LATINO) [15] - Universe: White alone, not Hispanic or Latino population 16 years and over

### **HOUSEHOLD INCOME IN 1999**

#### Source data for Chart 6

	Latino	White, Not Hispanic
	Eagle County,	Eagle County,
	Colorado	Colorado
Total:	2128	12750
Less than \$10,000	110	373
\$10,000 to \$14,999	40	288
\$15,000 to \$19,999	96	261
\$20,000 to \$24,999	196	441
\$25,000 to \$29,999	124	565
\$30,000 to \$34,999	140	507
\$35,000 to \$39,999	240	594
\$40,000 to \$44,999	97	522
\$45,000 to \$49,999	151	594
\$50,000 to \$59,999	242	1301
\$60,000 to \$74,999	335	1739
\$75,000 to \$99,999	154	2218
\$100,000 to \$124,999	65	1360
\$125,000 to \$149,999	68	550
\$150,000 to \$199,999	10	579
\$200,000 or more	60	858

Source: Data Set: Census 2000 Summary File 3 (SF 3) - Sample Data -- P151H. HOUSEHOLD INCOME IN 1999 (HISPANIC OR LATINO HOUSEHOLDER) [17] - Universe: Households with a householder who is Hispanic or Latino; P151I. HOUSEHOLD INCOME IN 1999 (WHITE ALONE, NOT HISPANIC OR LATINO HOUSEHOLDER) [17] - Universe: Households with a householder who is White alone, not Hispanic or Latino

### **MEDIAN FAMILY INCOME IN 1999**

#### **Source data for Chart 7**

	Latino	White, Not Hispanic
	Eagle County,	Eagle County,
	Colorado	Colorado
Median family income in 1999	\$ 38,707	\$ 76,141

Source: Data Set: Census 2000 Summary File 3 (SF 3) - Sample Data -- P155H. MEDIAN FAMILY INCOME IN 1999 (DOLLARS) (HISPANIC OR LATINO HOUSEHOLDER) [1] - Universe: Families with a householder who is Hispanic or Latino; P155I. MEDIAN FAMILY INCOME IN 1999 (DOLLARS) (WHITE ALONE, NOT HISPANIC OR LATINO HOUSEHOLDER) [1] - Universe: Families with a householder who is White alone, not Hispanic or Latino

### PER CAPITA INCOME IN 1999

#### **Source data for Chart 8**

	Latino	White, Not Hispanic
	Eagle County,	Eagle County,
	Colorado	Colorado
Per capita income in 1999	\$ 15,489	\$ 37,582

Source: Data Set: Census 2000 Summary File 3 (SF 3) - Sample Data -- P157H. PER CAPITA INCOME IN 1999 (DOLLARS) (HISPANIC OR LATINO ) [1] - Universe: Hispanic or Latino population; P157I. PER CAPITA INCOME IN 1999 (DOLLARS) (WHITE ALONE, NOT HISPANIC OR LATINO) [1] - Universe: White alone, not Hispanic or Latino population

### POVERTY STATUS IN 1999 BY AGE

#### **Source data for Chart 9**

	Latino	White, Not Hispanic
	Eagle County,	Eagle County,
	Colorado	Colorado
Total:	9,576	30,633
Income in 1999 below poverty level:	1,568	1,516
Under 5 years	177	91
5 years	33	26
6 to 11 years	51	114
12 to 17 years	186	
18 to 64 years	1,107	1,151
65 to 74 years	7	33
75 years and over	7	41
Income in 1999 at or above poverty level:	8,008	29,117
Under 5 years	874	1,557
5 years	197	331
6 to 11 years	818	2,111
12 to 17 years	694	1,913
18 to 64 years	5,331	22,236
65 to 74 years	73	633
75 years and over	21	336

Source: Data Set: Census 2000 Summary File 3 (SF 3) - Sample Data -- P159H. POVERTY STATUS IN 1999 BY AGE (HISPANIC OR LATINO) [17] - Universe: Hispanic or Latino population for whom poverty status is determined; P159I. POVERTY STATUS IN 1999 BY AGE (WHITE ALONE, NOT HISPANIC OR LATINO) [17] - Universe: White alone, not Hispanic or Latino population for whom poverty status is determined.

### **MEDIAN EARNINGS IN 1999**

#### Source data for Chart 10

		Latino	White	, Not Hispanic
	E	agle County,	Eag	gle County,
		Colorado	C	Colorado
Median earnings in 1999				
Worked full-time, year-round in 1999				
Total	\$	22,968	\$	37,786
Male	\$	25,779	\$	41,514
Female	\$	17,009	\$	32,118
Other				
Total	\$	11,483	\$	20,403
Male	\$	12,298	\$	22,377
Female	\$	10,271	\$	16,715

Source: Data Set: Census 2000 Summary File 3 (SF 3) - Sample Data -- PCT74H. MEDIAN EARNINGS IN 1999 (DOLLARS) BY WORK EXPERIENCE IN 1999 BY SEX FOR THE POPULATION 16 YEARS AND OVER WITH EARNINGS (HISPANIC OR LATINO) [6] - Universe: Hispanic or Latino population 16 years and over with earnings in 1999; PCT74I. MEDIAN EARNINGS IN 1999 (DOLLARS) BY WORK EXPERIENCE IN 1999 BY SEX FOR THE POPULATION 16 YEARS AND OVER WITH EARNINGS (WHITE ALONE, NOT HISPANIC OR LATINO) [6] - Universe: White alone, not Hispanic or Latino population 16 years and over with earnings in 1999

### TENURE BY RACE OF HOUSEHOLDER

#### **Source data for Chart 11**

	Latino	White, Not Hispanic
	Eagle County,	Eagle County,
	Colorado	Colorado
Total:	2,164	12,645
Owner occupied	1,065	8,414
Renter occupied	1,099	4,231

Source: Data Set: Census 2000 Summary File 3 (SF 3) - Sample Data -- H12. TENURE (HISPANIC OR LATINO HOUSEHOLDER) [3] - Universe: Occupied housing units with a householder who is Hispanic or Latino; H13. TENURE (WHITE ALONE, NOT HISPANIC OR LATINO HOUSEHOLDER) [3] - Universe: Occupied housing units with a householder who is White alone, not Hispanic or Latino.

### **OCCUPANTS PER ROOM**

#### Source data for Chart 12

	Latino	White, Not Hispanic
	Eagle County,	Eagle County,
	Colorado	Colorado
Total:	2,164	12,645
1.00 or less occupants per room	1,362	12,365
1.01 or more occupants per room	802	280

Source: Data Set: Census 2000 Summary File 3 (SF 3) - Sample Data -- HCT29H. OCCUPANTS PER ROOM (HISPANIC OR LATINO HOUSEHOLDER) [3] - Universe: Occupied housing units with a householder who is Hispanic or Latino; HCT29I. OCCUPANTS PER ROOM (WHITE ALONE, NOT HISPANIC OR LATINO HOUSEHOLDER) [3] - Universe: Occupied housing units with a householder who is White alone, not Hispanic or Latino

### **TELEPHONE SERVICE AVAILABLE**

#### **Source data for Chart 13**

	Latino	White, Not Hispanic
	Eagle County,	Eagle County,
	Colorado	Colorado
Total:	2,164	12,645
With telephone service available	2,062	12,547
No telephone service available	102	98

Source: Data Set: Census 2000 Summary File 3 (SF 3) - Sample Data -- HCT32H. TELEPHONE SERVICE AVAILABLE (HISPANIC OR LATINO HOUSEHOLDER) [3] - Universe: Occupied housing units with a householder who is Hispanic or Latino; HCT32I. TELEPHONE SERVICE AVAILABLE (WHITE ALONE, NOT HISPANIC OR LATINO HOUSEHOLDER) [3] - Universe: Occupied housing units with a householder who is White alone, not Hispanic or Latino

### **VEHICLES AVAILABLE**

#### Source data for Chart 14

	Latino	White, Not Hispanic
	Eagle County,	Eagle County,
	Colorado	Colorado
Total:	2,164	12,645
No vehicle available	157	279
1 or more vehicles available	2,007	12,366

Source: Data Set: Census 2000 Summary File 3 (SF 3) - Sample Data -- HCT33H. VEHICLES AVAILABLE (HISPANIC OR LATINO HOUSEHOLDER) [3] - Universe: Occupied housing units with a householder who is Hispanic or Latino;; HCT33I. VEHICLES AVAILABLE (WHITE ALONE, NOT HISPANIC OR LATINO HOUSEHOLDER) [3] - Universe: Occupied housing units with a householder who is White alone, not Hispanic or Latino

### **PLUMBING FACILITIES**

#### Source data for Chart 15

	Latino	White, Not Hispanic
	Eagle County,	Eagle County,
	Colorado	Colorado
Total:	2,164	12,645
Complete plumbing facilities	2,158	12,547
Lacking complete plumbing facilities	6	98

Source: Data Set: Census 2000 Summary File 3 (SF 3) - Sample Data -- HCT34H. PLUMBING FACILITIES (HISPANIC OR LATINO HOUSEHOLDER) [3] - Universe: Occupied housing units with a householder who is Hispanic or Latino; HCT34I. PLUMBING FACILITIES (WHITE ALONE, NOT HISPANIC OR LATINO HOUSEHOLDER) [3] - Universe: Occupied housing units with a householder who is White alone, not Hispanic or Latino.

### **GROSS RENT AS A PERCENTAGE OF HOUSEHOLD INCOME IN 1999**

#### Source data for Chart 16

	Latino	White, Not Hispanic
	Eagle County,	Eagle County,
	Colorado	Colorado
Total:	1,099	4,143
Less than 10 percent	41	369
10 to 14 percent	78	423
15 to 19 percent	112	630
20 to 24 percent	194	685
25 to 29 percent	108	491
30 to 34 percent	69	300
35 to 39 percent	95	188
40 to 49 percent	121	268
50 percent or more	241	523
Not computed	40	266

Source: Data Set: Census 2000 Summary File 3 (SF 3) - Sample Data -- HCT39H. GROSS RENT AS A PERCENTAGE OF HOUSEHOLD INCOME IN 1999 (HISPANIC OR LATINO HOUSEHOLDER) [11] - Universe: Specified renter-occupied housing units with a householder who is Hispanic or Latino; HCT39I. GROSS RENT AS A PERCENTAGE OF HOUSEHOLD INCOME IN 1999 (WHITE ALONE, NOT HISPANIC OR LATINO HOUSEHOLDER) [11] - Universe: Specified renter-occupied housing units with a householder) [11] - Universe: Specified renter-occupied housing units with a householder) [11] - Universe: Specified renter-occupied housing units with a householder who is White alone, not Hispanic or Latino.

### **MEDIAN GROSS RENT**

#### Source data for Chart 17

	Latino	White, Not Hispanic
	Eagle County,	Eagle County,
	Colorado	Colorado
Median gross rent	\$ 1,007	\$ 1,007

Source: Data Set: Census 2000 Summary File 3 (SF 3) - Sample Data -- HCT37H. MEDIAN GROSS RENT (DOLLARS) (HISPANIC OR LATINO HOUSEHOLDER) [1] - Universe: Specified renter-occupied housing units paying cash rent with a householder who is Hispanic or Latino; HCT37I. MEDIAN GROSS RENT (DOLLARS) (WHITE ALONE, NOT HISPANIC OR LATINO HOUSEHOLDER) [1] - Universe: Specified renter-occupied housing units paying cash rent with a householder who is Hispanic or Latino; HCT37I. MEDIAN GROSS RENT (DOLLARS) (WHITE ALONE, NOT HISPANIC OR LATINO HOUSEHOLDER) [1] - Universe: Specified renter-occupied housing units paying cash rent with a householder who is White alone, not Hispanic or Latino

### **MEDIAN HOME VALUE**

#### Source data for Chart 18

	Latino	White, Not Hispanic
	Eagle County,	Eagle County,
	Colorado	Colorado
Median value	\$ 258,500	\$ 376,300

Source: Data Set: Census 2000 Summary File 3 (SF 3) - Sample Data -- HCT42H. MEDIAN VALUE (DOLLARS) (HISPANIC OR LATINO HOUSEHOLDER) [1] - Universe: Specified owneroccupied housing units with a householder who is Hispanic or Latino; HCT42I. MEDIAN VALUE (DOLLARS) (WHITE ALONE, NOT HISPANIC OR LATINO HOUSEHOLDER) [1] - Universe: Specified owner-occupied housing units with a householder who is White alone, not Hispanic or Latino