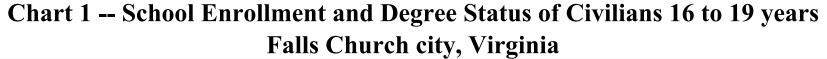
Educational Attainment and Employment Status by Race or Ethnicity Civilian Population 16 to 19 years

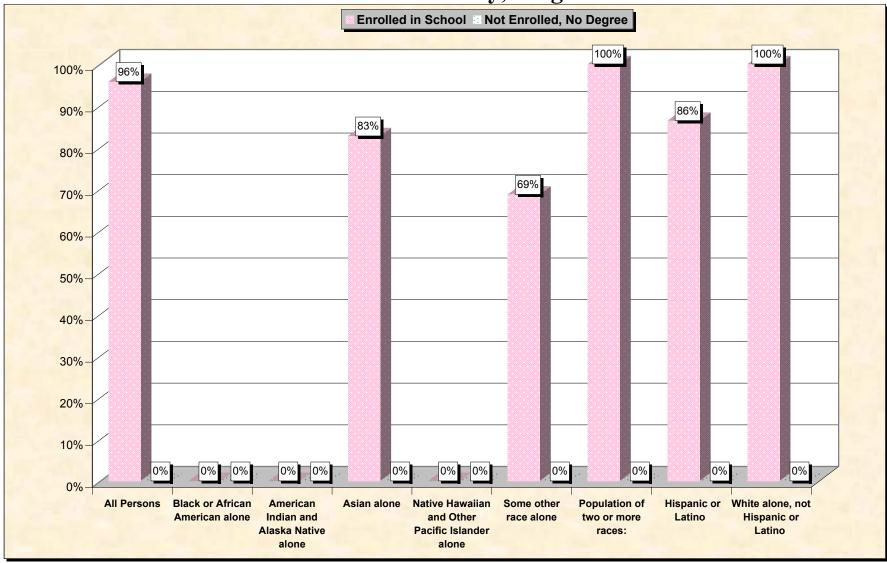
Falls Church city, Virginia

Data Set: Census 2000 Summary File 3 (SF 3) - Sample Data

www.fairdata2000.com

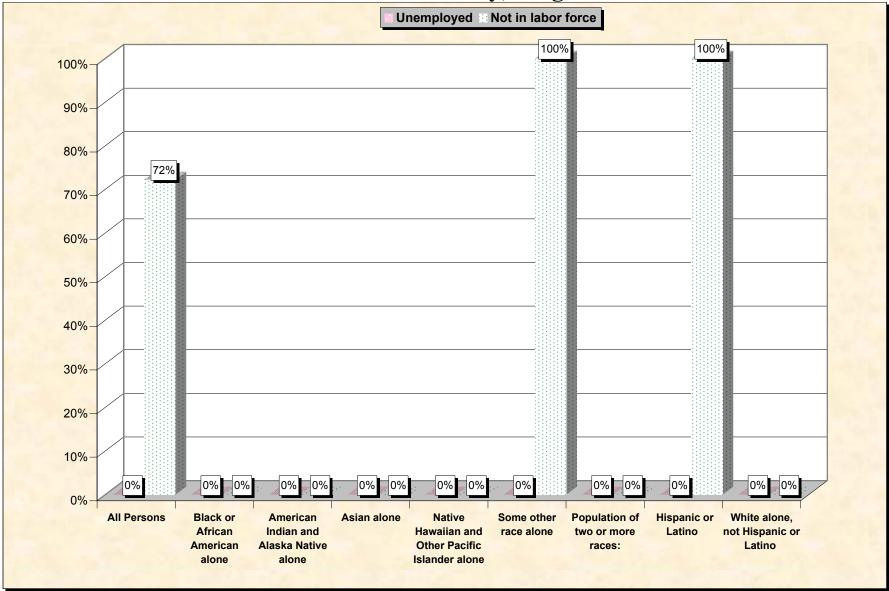
29-Oct-02





Source: Data Set: Census 2000 Summary File 3 (SF 3) - Sample Data. P38. ARMED FORCES STATUS BY SCHOOL ENROLLMENT BY EDUCATIONAL ATTAINMENT BY EMPLOYMENT STATUS FOR THE POPULATION 16 TO 19 YEARS [22] - Universe: Population 16 to 19 years; P149B through P149I ARMED FORCES STATUS BY SCHOOL ENROLLMENT BY EDUCATIONAL ATTAINMENT BY EMPLOYMENT STATUS FOR THE POPULATION 16 TO 19 YEARS.

Chart 2 -- Employment Status of Civilian Non-Students 16 to 19 years Falls Church city, Virginia



Source: Data Set: Census 2000 Summary File 3 (SF 3) - Sample Data. P38. ARMED FORCES STATUS BY SCHOOL ENROLLMENT BY EDUCATIONAL ATTAINMENT BY EMPLOYMENT STATUS FOR THE POPULATION 16 TO 19 YEARS [22] - Universe: Population 16 to 19 years; P149B through P149I ARMED FORCES STATUS BY SCHOOL ENROLLMENT BY EDUCATIONAL ATTAINMENT BY EMPLOYMENT STATUS FOR THE POPULATION 16 TO 19 YEARS.

ARMED FORCES STATUS BY SCHOOL ENROLLMENT BY EDUCATIONAL ATTAINMENT BY EMPLOYMENT STATUS FOR THE POPULATION 16 TO 19 YEARS

Source data for charts

Falls Church city, Virginia	All Persons		American Indian and Alaska Native alone	Asian alone		race alone		or Latino	White alone, not Hispanic or Latino
Total:	426	0	0	29		16			314
In Armed Forces:	0	0	-	0	<u> </u>	0	0	•	0
Enrolled in school:	0	0	0	0	0	0	_	0	0
High school graduate	0	0	0	0	0	0	-	0	0
Not high school graduate	0	0	0	0	0	0	0	0	0
Not enrolled in school:	0	0	0	0	0	0	0	0	0
High school graduate	0	0	0	0	0	0	0	0	0
Not high school graduate	0	0	0	0	, v	0	0	0	0
Civilian:	426	0	0	29	0	16	19	59	314
Enrolled in school:	408	0	0	24	0	11	19	51	314
Employed	163	0	0	19	0	0	12	0	132
Unemployed	18	0	0	0	0	3	0	3	15
Not in labor force	227	0	0	5	0	8	7	48	167
Not enrolled in school:	18	0	0	5	0	5	0	8	0
High school graduate:	18	0	0	5	0	5	0	8	0
Employed	5	0	0	5	0	0	0	0	0
Unemployed	0	0	0	0	0	0	0	0	0
Not in labor force	13	0	0	0	0	5	0	8	0
Not high school graduate:	0	0	0	0	0	0	0	0	0
Employed	0	0	0	0	0	0	0	0	0
Unemployed	0	0	0	0	0	0	0	0	0
Not in labor force	0	0	0	0	0	0	0	0	0

Source: Data Set: Census 2000 Summary File 3 (SF 3) - Sample Data. P38. ARMED FORCES STATUS BY SCHOOL ENROLLMENT BY EDUCATIONAL ATTAINMENT BY EMPLOYMENT STATUS FOR THE POPULATION 16 TO 19 YEARS [22] - Universe: Population 16 to 19 years; P149B through P149I ARMED FORCES STATUS BY SCHOOL ENROLLMENT BY EDUCATIONAL ATTAINMENT BY EMPLOYMENT STATUS FOR THE POPULATION 16 TO 19 YEARS.