Selected Socio-Economic Data

Hugo city, Oklahoma

African American and White, Not Hispanic

Data Set: 2008-2012 American Community Survey 5-Year Estimates

www.fairvote2020.org

www.fairdata2000.com

29-Dec-13

C02003.DETAILED RACE - Universe: TOTAL POPULATION

Data Set: 2008-2012 American Community Survey 5-Year Estimates

	Hu	go city, Oklaho	ma
	Population	Margin of Error (+/-)	% of Total
Total:	5,325	38	100.0%
Population of one race:	4,552	270	85.5%
White	3,028	236	56.9%
Black or African American	1,095	177	20.6%
American Indian and Alaska Native	408	181	7.7%
Asian alone	0	15	0.0%
Native Hawaiian and Other Pacific Islander	0	15	0.0%
Some other race	21	26	0.4%
Population of two or more races:	773	265	14.5%
Two races including Some other race	79	77	1.5%
Two races excluding Some other race, and three or more races	694	246	13.0%
Population of two races:	756	264	14.2%
White; Black or African American	216	120	4.1%
White; American Indian and Alaska Native	386	238	7.2%
White; Asian	0	15	0.0%
Black or African American; American Indian and Alaska Native	75	81	1.4%
All other two race combinations	79	77	1.5%
Population of three races	17	20	0.3%
Population of four or more races	0	15	0.0%

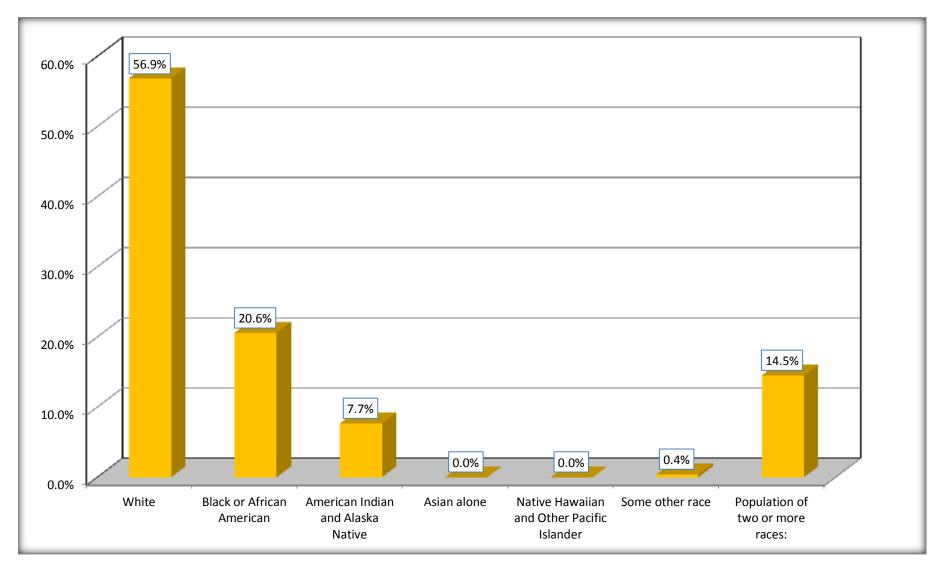
Note: Hispanics may be of any race. See Table B03002 and chart.

Source: U.S. Census Bureau, 2008-2012 American Community Survey

Although the American Community Survey (ACS) produces population, demographic and housing unit estimates, it is the Census Bureau's Population Estimates Program that produces and disseminates the official estimates of the population for the nation, states, counties, cities and towns and estimates of housing units for states and counties.

Population by Race

Hugo city, Oklahoma



Source: C02003.DETAILED RACE - Universe: TOTAL POPULATION Data Set: 2008-2012 American Community Survey 5-Year Estimates

B03002. HISPANIC OR LATINO ORIGIN BY RACE - Universe: TOTAL POPULATION

Data Set: 2008-2012 American Community Survey 5-Year Estimates

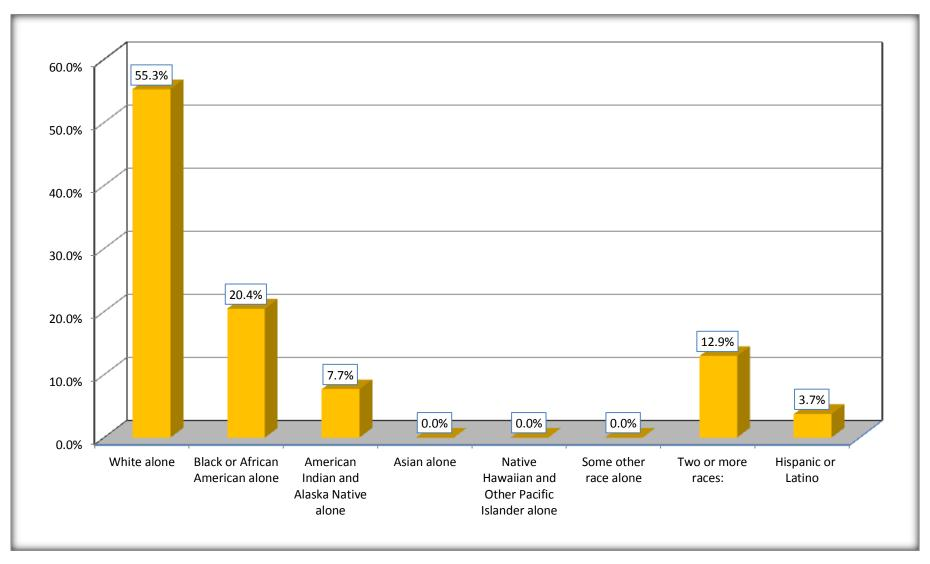
		Hu	go city, Oklaho	ma
	Popula	ition	Margin of Error (+/-)	% of Total
Total:		5,325	38	100.0%
Not Hispanic or Latino:		5,127	81	96.3%
White alone		2,943	230	55.3%
Black or African American alone		1,088	175	20.4%
American Indian and Alaska Native alone		408	181	7.7%
Asian alone		0	15	0.0%
Native Hawaiian and Other Pacific Islander alone		0	15	0.0%
Some other race alone		0	15	0.0%
Two or more races:		688	246	12.9%
Two races including Some other race		0	15	0.0%
Two races excluding Some other race, and three or more races		688	246	12.9%
Hispanic or Latino		198	78	3.7%

Source: U.S. Census Bureau, 2008-2012 American Community Survey

Although the American Community Survey (ACS) produces population, demographic and housing unit estimates, it is the Census Bureau's Population Estimates Program that produces and disseminates the official estimates of the population for the nation, states, counties, cities and towns and estimates of housing units for states and counties.

Non-Hispanic by Race and Hispanic Population

Hugo city, Oklahoma



Source: B03002. HISPANIC OR LATINO ORIGIN BY RACE - Universe: TOTAL POPULATION Data Set: 2008-2012 American Community Survey 5-Year Estimates

B03002. HISPANIC OR LATINO ORIGIN BY RACE

Data Set: 2008-2012 American Community Survey 5-Year Estimates

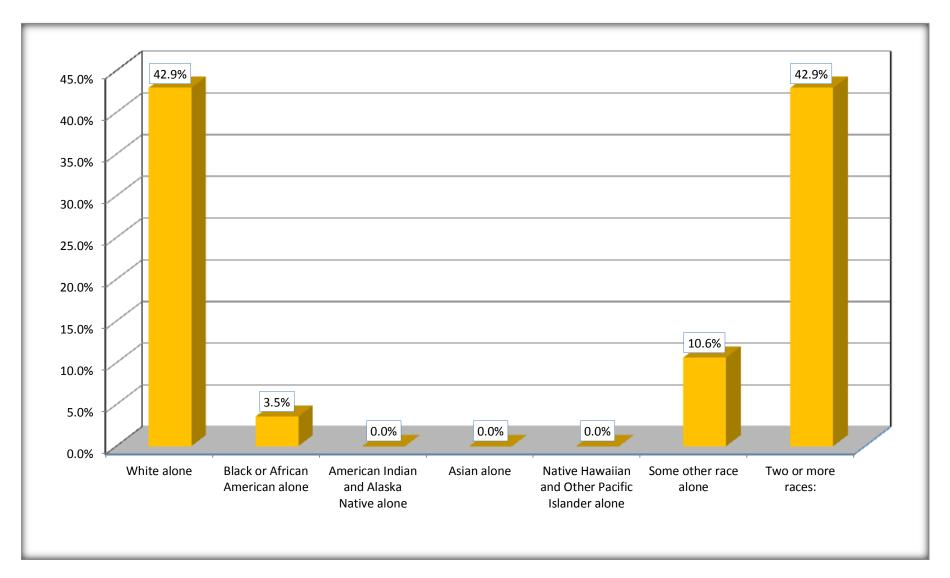
	Hu	Hugo city, Oklahoma			
	Population	Margin of Error (+/-)	% of Total		
Hispanic or Latino:	198	78	100.0%		
White alone	85	73	42.9%		
Black or African American alone	7	13	3.5%		
American Indian and Alaska Native alone	0	15	0.0%		
Asian alone	0	15	0.0%		
Native Hawaiian and Other Pacific Islander alone	0	15	0.0%		
Some other race alone	21	26	10.6%		
Two or more races:	85	76	42.9%		
Two races including Some other race	79	77	39.9%		
Two races excluding Some other race, and three or more races	6	10	3.0%		

Source: U.S. Census Bureau, 2008-2012 American Community Survey

Although the American Community Survey (ACS) produces population, demographic and housing unit estimates, it is the Census Bureau's Population Estimates Program that produces and disseminates the official estimates of the population for the nation, states, counties, cities and towns and estimates of housing units for states and counties.

Hispanic or Latino Origin by Race

Hugo city, Oklahoma



Source: B03002. HISPANIC OR LATINO ORIGIN BY RACE Data Set: 2008-2012 American Community Survey 5-Year Estimates Data Set: 2008-2012 American Community Survey 5-Year Estimates

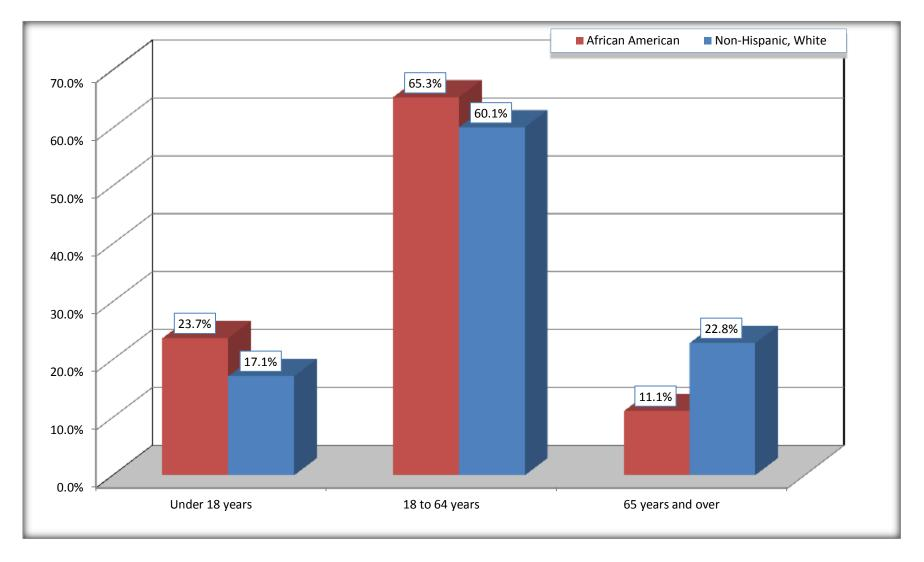
	Hugo city, Oklahoma							
	African American	Margin of Error (+/-)	% of AA Total	White, Not Hispanic	Margin of Error (+/-)	% of NHW Total		
Total:	1,095	177	100.0%	2,943	230	100.0%		
Under 18 years	259	NC	23.7%	503	NC	17.1%		
18 to 64 years	715	NC	65.3%	1,769	NC	60.1%		
65 years and over	121	NC	11.1%	671	NC	22.8%		
Male:	483	85	44.1%	1,310	389	44.5%		
Under 18 years	83	NC	7.6%	193	NC	6.6%		
18 to 64 years	367	NC	33.5%	850	NC	28.9%		
65 years and over	33	NC	3.0%	267	NC	9.1%		
Female:	612	129	55.9%	1,633	412	55.5%		
Under 18 years	176	NC	16.1%	310	NC	10.5%		
18 to 64 years	348	NC	31.8%	919	NC	31.2%		
65 years and over	88	NC	8.0%	404	NC	13.7%		

Source: U.S. Census Bureau, 2008-2012 American Community Survey

Although the American Community Survey (ACS) produces population, demographic and housing unit estimates, it is the Census Bureau's Population Estimates Program that produces and disseminates the official estimates of the population for the nation, states, counties, cities and towns and estimates of housing units for states and counties.

Population by Age

Hugo city, Oklahoma



Source: B01001. SEX BY AGE Data Set: 2008-2012 American Community Survey 5-Year Estimates

B05003. SEX BY AGE BY CITIZENSHIP STATUS

Data Set: 2008-2012 American Community Survey 5-Year Estimates

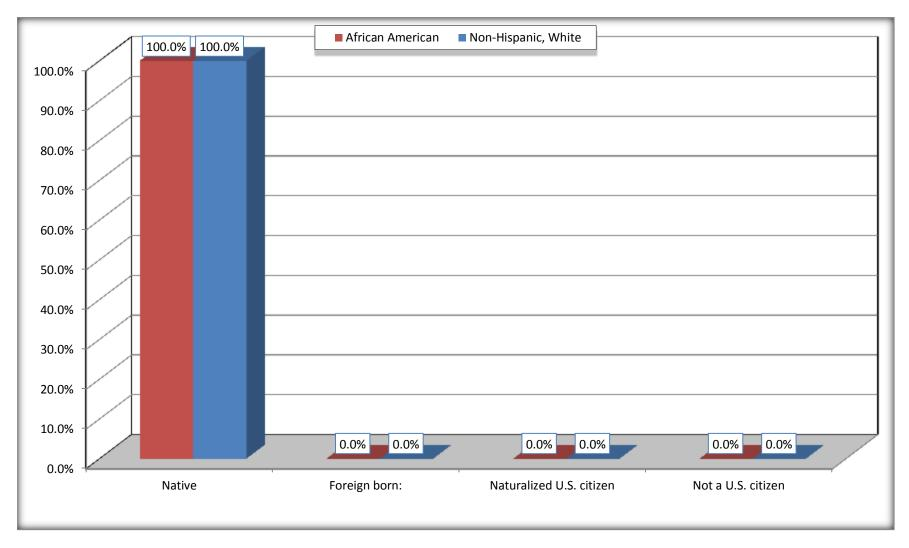
	Hugo city, Oklahoma							
	African American	Margin of Error (+/-)	% of AA Total by Age	White, Not Hispanic	Margin of Error (+/-)	% of NHW Total by Age		
Total:	1,095	177	100.0%	2,943	230	100.0%		
Under 18 years:	259	NC	100.0%	503	NC	100.0%		
Native	259	NC	100.0%	503	NC	100.0%		
Foreign born:	0	NC	0.0%	0	NC	0.0%		
Naturalized U.S. citizen	0	NC	0.0%	0	NC	0.0%		
Not a U.S. citizen	0	NC	0.0%	0	NC	0.0%		
18 years and over:	836	NC	100.0%	2,440	NC	100.0%		
Native	836	NC	100.0%	2,440	NC	100.0%		
Foreign born:	0	NC	0.0%	0	NC	0.0%		
Naturalized U.S. citizen	0	NC	0.0%	0	NC	0.0%		
Not a U.S. citizen	0	NC	0.0%	0	NC	0.0%		
Male:	483	85	44.1%	1,310	157	44.5%		
Under 18 years:	83	56	100.0%	193	85	100.0%		
Native	83	56	100.0%	193	85	100.0%		
Foreign born:	0	15	0.0%	0	15	0.0%		
Naturalized U.S. citizen	0	15	0.0%	0	15	0.0%		
Not a U.S. citizen	0	15	0.0%	0	15	0.0%		
18 years and over:	400	57	100.0%	1,117	161	100.0%		
Native	400	57	100.0%	1,117	161	100.0%		
Foreign born:	0	15	0.0%	0	15	0.0%		
Naturalized U.S. citizen	0	15	0.0%	0	15	0.0%		
Not a U.S. citizen	0	15	0.0%	0	15	0.0%		

	Hugo city, Oklahoma							
	African American	Margin of Error (+/-)	% of AA by Age	White, Not Hispanic	Margin of Error (+/-)	% of NHW by Age		
Female:	612	129	55.9%	1,633	180	55.5%		
Under 18 years:	176	91	100.0%	310	90	100.0%		
Native	176	91	100.0%	310	90	100.0%		
Foreign born:	0	15	0.0%	0	15	0.0%		
Naturalized U.S. citizen	0	15	0.0%	0	15	0.0%		
Not a U.S. citizen	0	15	0.0%	0	15	0.0%		
18 years and over:	436	60	100.0%	1,323	160	100.0%		
Native	436	60	100.0%	1,323	160	100.0%		
Foreign born:	0	15	0.0%	0	15	0.0%		
Naturalized U.S. citizen	0	15	0.0%	0	15			
Not a U.S. citizen	0	15	0.0%	0	15	0.0%		

Source: U.S. Census Bureau, 2008-2012 American Community Survey

Citizenship Status of Voting Age Population (18 and Over)

Hugo city, Oklahoma



Source: B05003. SEX BY AGE BY CITIZENSHIP STATUS Data Set: 2008-2012 American Community Survey 5-Year Estimates

B07004. GEOGRAPHICAL MOBILITY IN THE PAST YEAR BY RACE FOR CURRENT RESIDENCE IN THE UNITED STATES - Universe: POPULATION 1 YEAR AND OVER

Data Set: 2008-2012 American Community Survey 5-Year Estimates

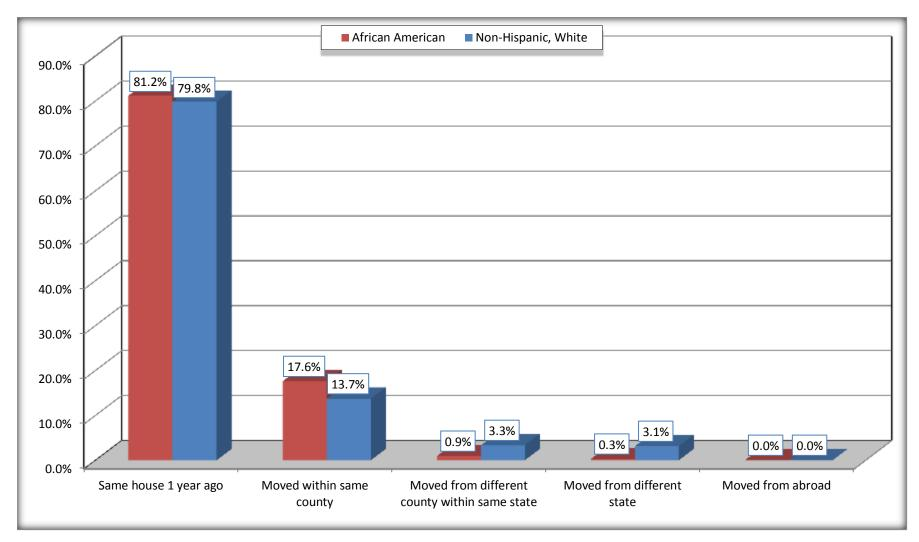
	Hugo city, Oklahoma						
	African American	Margin of Error (+/-)	% of AA Total	White, Not Hispanic	Margin of Error (+/-)	% of NHW Total	
Total:	1,085	172	100.0%	2,880	220	100.0%	
Same house 1 year ago	881	171	81.2%	2,299	268	79.8%	
Moved within same county	191	117	17.6%	395	180	13.7%	
Moved from different county within same state	10	36	0.9%	96	74	3.3%	
Moved from different state	3	10	0.3%	90	74	3.1%	
Moved from abroad	0	15	0.0%	0	15	0.0%	

Source: U.S. Census Bureau, 2008-2012 American Community Survey

For information on confidentiality protection, sampling error, nonsampling error, and definitions, see Survey Methodology. <u>http://www.census.gov/acs/www/UseData/index.htm</u>

Geographical Mobility in the Past Year (Population 1 Year and Over)

Hugo city, Oklahoma



Source: B07004. GEOGRAPHICAL MOBILITY IN THE PAST YEAR BY RACE FOR CURRENT RESIDENCE IN THE UNITED STATES - Universe: POPULATION 1 YEAR AND OVER Date Set: 2009, 2012 American Community Survey 5 Year Setimates

Data Set: 2008-2012 American Community Survey 5-Year Estimates

B08105. MEANS OF TRANSPORTATION TO WORK - Universe: WORKERS 16 YEARS AND OVER

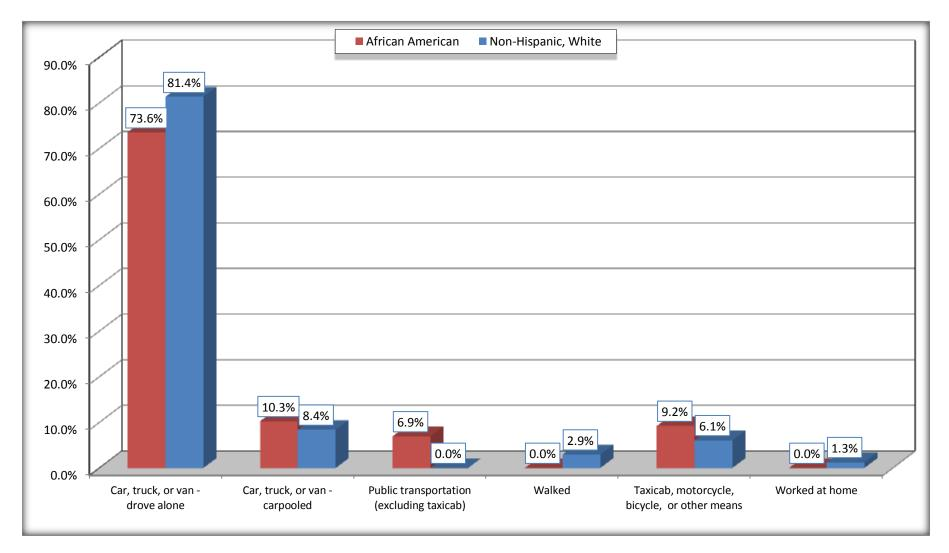
Data Set: 2008-2012 American Community Survey 5-Year Estimates

		Hugo city, Oklahoma						
	African American	Margin of Error (+/-)	% of AA Total	White, Not Hispanic	Margin of Error (+/-)	% of NHW Total		
Total:	390	108	100.0%	955	177	100.0%		
Car, truck, or van - drove alone	287	113	73.6%	777	143	81.4%		
Car, truck, or van - carpooled	40	44	10.3%	80	63	8.4%		
Public transportation (excluding taxicab)	27	43	6.9%	0	15	0.0%		
Walked	0	15	0.0%	28	28	2.9%		
Taxicab, motorcycle, bicycle, or other means	36	50	9.2%	58	72	6.1%		
Worked at home	0	15	0.0%	12	19	1.3%		

Source: U.S. Census Bureau, 2008-2012 American Community Survey

Means of Transportation to Work (Workers 16 Years and Over)

Hugo city, Oklahoma



Source: B08105. MEANS OF TRANSPORTATION TO WORK - Universe: WORKERS 16 YEARS AND OVER Data Set: 2008-2012 American Community Survey 5-Year Estimates

B11002. HOUSEHOLD TYPE BY RELATIVES AND NONRELATIVES FOR POPULATION IN HOUSEHOLDS

Data Set: 2008-2012 American Community Survey 5-Year Estimates

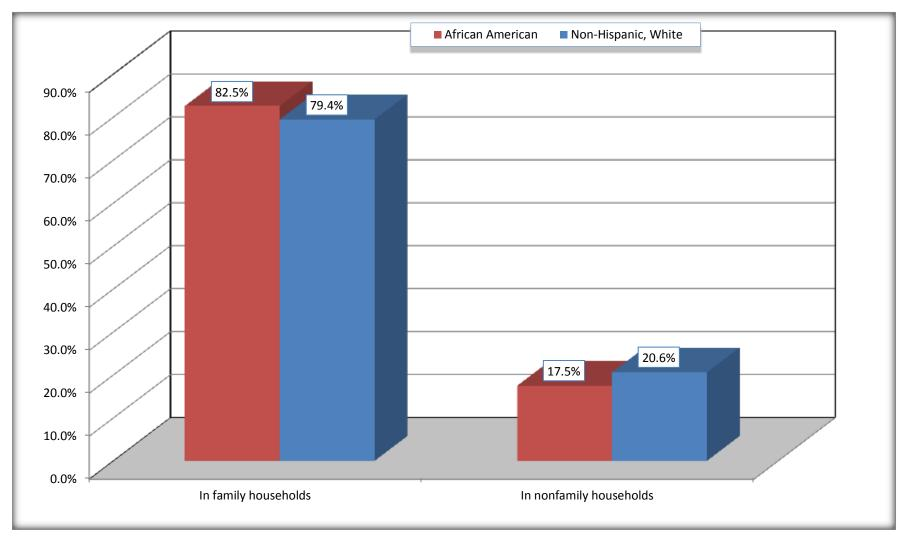
		Hugo city, Oklahoma					
	African American	Margin of Error (+/-)	% of AA Total	White, Not Hispanic	Margin of Error (+/-)	% of NHW Total	
Total:	997	189	100.0%	3077	313	100.0%	
In family households	823	202	82.5%	2444	327	79.4%	
In nonfamily households	174	80	17.5%	633	149	20.6%	

Source: U.S. Census Bureau, 2008-2012 American Community Survey

For information on confidentiality protection, sampling error, nonsampling error, and definitions, see Survey Methodology. http://www.census.gov/acs/www/UseData/index.htm

Household Type for Population in Households

Hugo city, Oklahoma



Source: B11002. HOUSEHOLD TYPE BY RELATIVES AND NONRELATIVES FOR POPULATION IN HOUSEHOLDS Data Set: 2008-2012 American Community Survey 5-Year Estimates

B12002. MARITAL STATUS FOR THE POPULATION 15 YEARS AND OVER

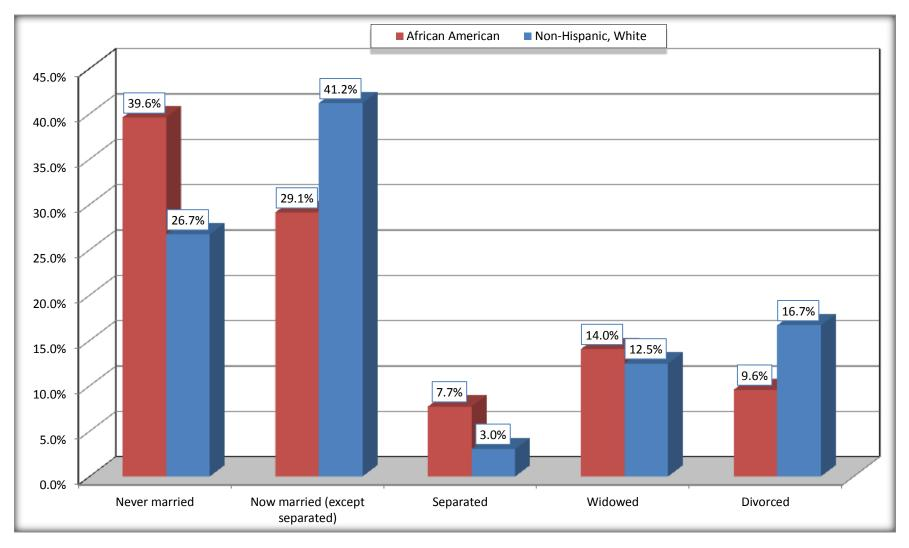
Data Set: 2008-2012 American Community Survey 5-Year Estimates

	Hugo city, Oklahoma						
	African American	Margin of Error (+/-)	% of AA Total	White, Not Hispanic	Margin of Error (+/-)	% of NHW Total	
Total:	869	106	100.0%	2,514	215	100.0%	
Never married	344	NC	39.6%	671	NC	26.7%	
Now married (except separated)	253	NC	29.1%	1,035	NC	41.2%	
Separated	67	NC	7.7%	76	NC	3.0%	
Widowed	122	NC	14.0%	313	NC	12.5%	
Divorced	83	NC	9.6%	419	NC	16.7%	
Male:	417	60	48.0%	1,126	161	44.8%	
Never married	182	51	20.9%	360	109	14.3%	
Now married (except separated)	103	64	11.9%	485	103	19.3%	
Separated	26	26	3.0%	51	60	2.0%	
Widowed	50	38	5.8%	94	45	3.7%	
Divorced	56	50	6.4%	136	65	5.4%	
Female:	452	67	52.0%	1,388	163	55.2%	
Never married	162	75	18.6%	311	81	12.4%	
Now married (except separated)	150	64	17.3%	550	107	21.9%	
Separated	41	42	4.7%	25	21	1.0%	
Widowed	72	33	8.3%	219	83	8.7%	
Divorced	27	27	3.1%	283	106	11.3%	

Source: U.S. Census Bureau, 2008-2012 American Community Survey

Marital Status for the Population 15 Years and Over

Hugo city, Oklahoma



Source: B12002. MARITAL STATUS FOR THE POPULATION 15 YEARS AND OVER Data Set: 2008-2012 American Community Survey 5-Year Estimates

C15002. SEX BY EDUCATIONAL ATTAINMENT FOR THE POPULATION 25 YEARS AND OVER

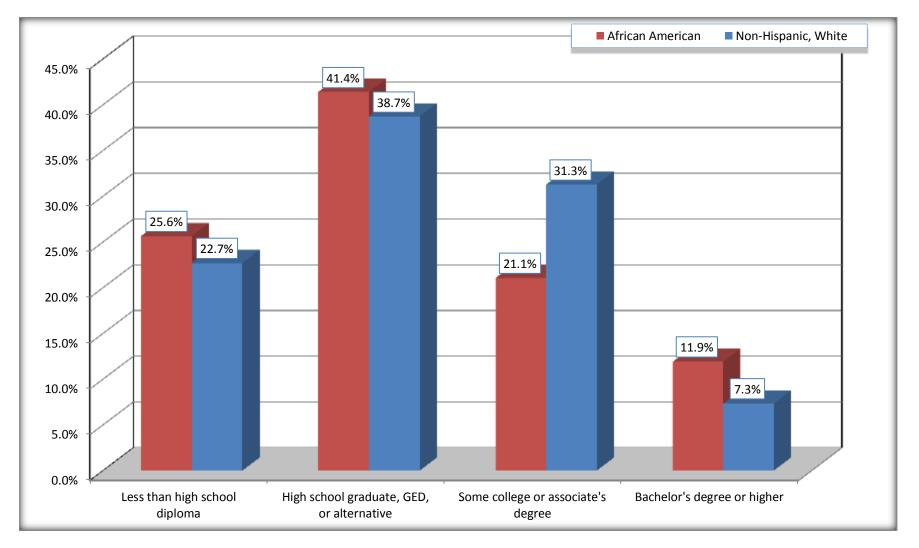
Data Set: 2008-2012 American Community Survey 5-Year Estimates

	Hugo city, Oklahoma						
	African American	Margin of Error (+/-)	% of AA Total	White, Not Hispanic	Margin of Error (+/-)	% of NHW Total	
Total:	698	97	100.0%	2,190	209	100.0%	
Less than high school diploma	179	NC	25.6%	497	NC	22.7%	
High school graduate, GED, or alternative	289	NC	41.4%	848	NC	38.7%	
Some college or associate's degree	147	NC	21.1%	685	NC	31.3%	
Bachelor's degree or higher	83	NC	11.9%	160	NC	7.3%	
Male:	325	62	46.6%	976	157	44.6%	
Less than high school diploma	41	32	5.9%	206	110	9.4%	
High school graduate, GED, or alternative	198	80	28.4%	416	123	19.0%	
Some college or associate's degree	75	57	10.7%	274	100	12.5%	
Bachelor's degree or higher	11	18	1.6%	80	50	3.7%	
Female:	373	57	53.4%	1,214	163	55.4%	
Less than high school diploma	138	77	19.8%	291	91	13.3%	
High school graduate, GED, or alternative	91	53	13.0%	432	131	19.7%	
Some college or associate's degree	72	44	10.3%	411	152	18.8%	
Bachelor's degree or higher	72	61	10.3%	80	47	3.7%	

Source: U.S. Census Bureau, 2008-2012 American Community Survey

Educational Attainment for the Population 25 Years and Older

Hugo city, Oklahoma



Source: C15002. SEX BY EDUCATIONAL ATTAINMENT FOR THE POPULATION 25 YEARS AND OVER Data Set: 2008-2012 American Community Survey 5-Year Estimates

B17010. POVERTY STATUS IN THE PAST 12 MONTHS OF FAMILIES BY FAMILY TYPE BY PRESENCE OF RELATED CHILDREN UNDER 18 YEARS

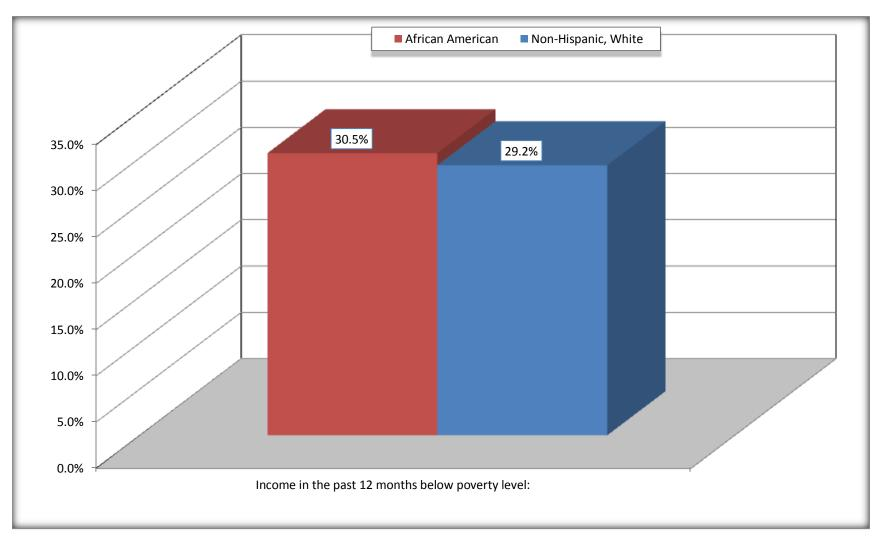
Data Set: 2008-2012 American Community Survey 5-Year Estimates

	Hugo city, Oklahoma							
	African American	Margin of Error (+/-)	% of AA Total	White, Not Hispanic	Margin of Error (+/-)	% of NHW Total		
Total:	295	78	100.0%	681	101	100.0%		
Income in the past 12 months below poverty level:	90	55	30.5%	199	79	29.2%		
Married-couple family:	0	15	0.0%	11	11	1.6%		
With related children under 18 years	0	15	0.0%	7	11	1.0%		
Other family:	90	55	30.5%	188	79	27.6%		
Male householder, no wife present	8	15	2.7%	0	15	0.0%		
With related children under 18 years	8	15	2.7%	0	15	0.0%		
Female householder, no husband present	82	53	27.8%	188	79	27.6%		
With related children under 18 years	63	50	21.4%	143	72	21.0%		
Income in the past 12 months at or above poverty level:	205	70	69.5%	482	115	70.8%		
Married-couple family:	112	64	38.0%	381	97	55.9%		
With related children under 18 years	13	21	4.4%	125	61	18.4%		
Other family:	93	57	31.5%	101	56	14.8%		
Male householder, no wife present	32	32	10.8%	34	39	5.0%		
With related children under 18 years	32	32	10.8%	0	15	0.0%		
Female householder, no husband present	61	43	20.7%	67	41	9.8%		
With related children under 18 years	51	42	17.3%	27	23	4.0%		

Source: U.S. Census Bureau, 2008-2012 American Community Survey

Family Households Below Poverty in the Past 12 Months

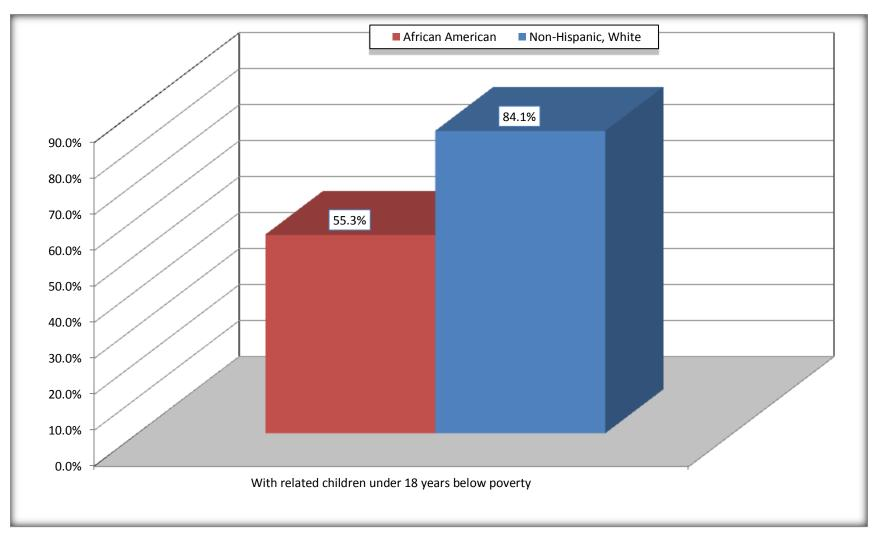
Hugo city, Oklahoma



Source: B17010. POVERTY STATUS IN THE PAST 12 MONTHS OF FAMILIES BY FAMILY TYPE BY PRESENCE OF RELATED CHILDREN UNDER 18 YEARS

Data Set: 2008-2012 American Community Survey 5-Year Estimates

Female-headed Households with Related Children Below Poverty in the Past 12 Months



Hugo city, Oklahoma

Source: B17010. POVERTY STATUS IN THE PAST 12 MONTHS OF FAMILIES BY FAMILY TYPE BY PRESENCE OF RELATED CHILDREN UNDER 18 YEARS

Data Set: 2008-2012 American Community Survey 5-Year Estimates

B17020 POVERTY STATUS IN THE PAST 12 MONTHS BY AGE - Universe: POPULATION FOR WHOM POVERTY STATUS IS DETERMINED

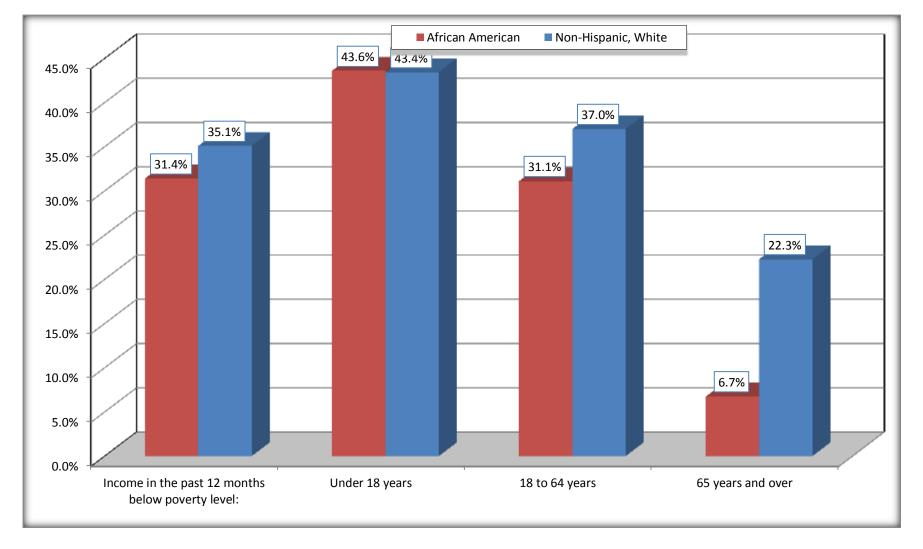
Data Set: 2008-2012 American Community Survey 5-Year Estimates

	Hugo city, Oklahoma								
	African American	Margin of Error (+/-)	% of AA By Age	White, Not Hispanic	Margin of Error (+/-)	% of NHW By Age			
Total:	1,064	186	100.0%	2,813	238	100.0%			
Income in the past 12 months below poverty level:	334	138	31.4%	987	328	35.1%			
Under 18 years	112	NC	43.6%	218	NC	43.4%			
18 to 64 years	214	91	31.1%	639	236	37.0%			
65 years and over	8	NC	6.7%	130	NC	22.3%			
Income in the past 12 months at or above poverty level:	730	179	68.6%	1,826	327	64.9%			
Under 18 years	145	NC	56.4%	284	NC	56.6%			
18 to 64 years	474	110	68.9%	1,088	241	63.0%			
65 years and over	111	NC	93.3%	454	NC	77.7%			

Source: U.S. Census Bureau, 2008-2012 American Community Survey

Population Below Poverty in the Past 12 Months

Hugo city, Oklahoma



Source: B17020 POVERTY STATUS IN THE PAST 12 MONTHS BY AGE - Universe: POPULATION FOR WHOM POVERTY STATUS IS DETERMINED Data Set: 2008-2012 American Community Survey 5-Year Estimates

B19001. HOUSEHOLD INCOME IN THE PAST 12 MONTHS (IN 2010 INFLATION-ADJUSTED DOLLARS)

Data Set: 2008-2012 American Community Survey 5-Year Estimates

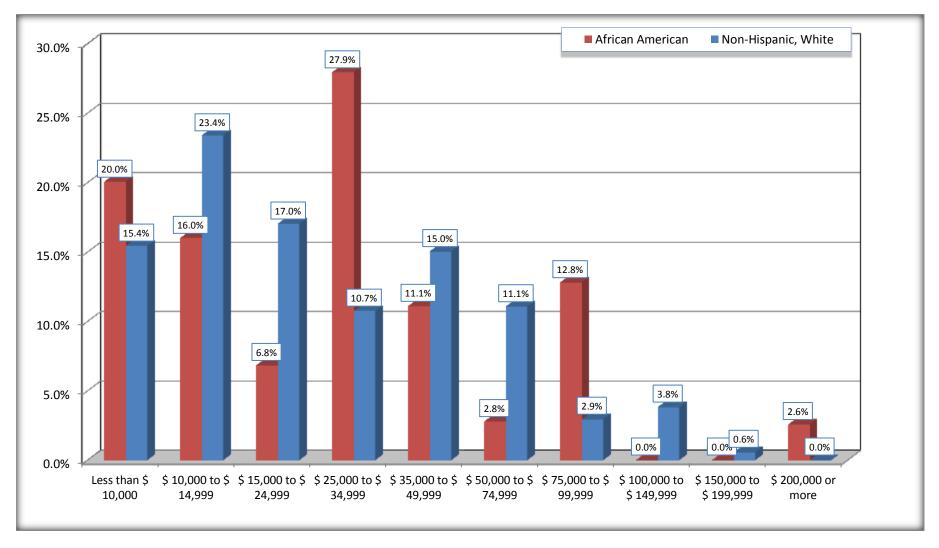
	Hugo city, Oklahoma									
	African American	Margin of Error (+/-)	% of AA Total	White, Not Hispanic	Margin of Error (+/-)	% of NHW Total				
Total:	469	92	100.0%	1,257	155	100.0%				
Less than \$ 10,000	94	54	20.0%	194	76	15.4%				
\$ 10,000 to \$ 14,999	75	48	16.0%	294	114	23.4%				
\$ 15,000 to \$ 24,999	32	NC	6.8%	214	NC	17.0%				
\$ 25,000 to \$ 34,999	131	NC	27.9%	135	NC	10.7%				
\$ 35,000 to \$ 49,999	52	NC	11.1%	189	NC	15.0%				
\$ 50,000 to \$ 74,999	13	NC	2.8%	139	NC	11.1%				
\$ 75,000 to \$ 99,999	60	49	12.8%	37	34	2.9%				
\$ 100,000 to \$ 149,999	0	NC	0.0%	48	NC	3.8%				
\$ 150,000 to \$ 199,999	0	15	0.0%	7	12	0.6%				
\$ 200,000 or more	12	19	2.6%	0	15	0.0%				

Source: U.S. Census Bureau, 2008-2012 American Community Survey

For information on confidentiality protection, sampling error, nonsampling error, and definitions, see Survey Methodology. <u>http://www.census.gov/acs/www/UseData/index.htm</u>

Household Income in the Past 12 Months

Hugo city, Oklahoma



Source: B19001. HOUSEHOLD INCOME IN THE PAST 12 MONTHS (IN 2010 INFLATION-ADJUSTED DOLLARS) Data Set: 2008-2012 American Community Survey 5-Year Estimates

B19013. MEDIAN HOUSEHOLD INCOME IN THE PAST 12 MONTHS (IN 2010 INFLATION-ADJUSTED DOLLARS)

Data Set: 2008-2012 American Community Survey 5-Year Estimates

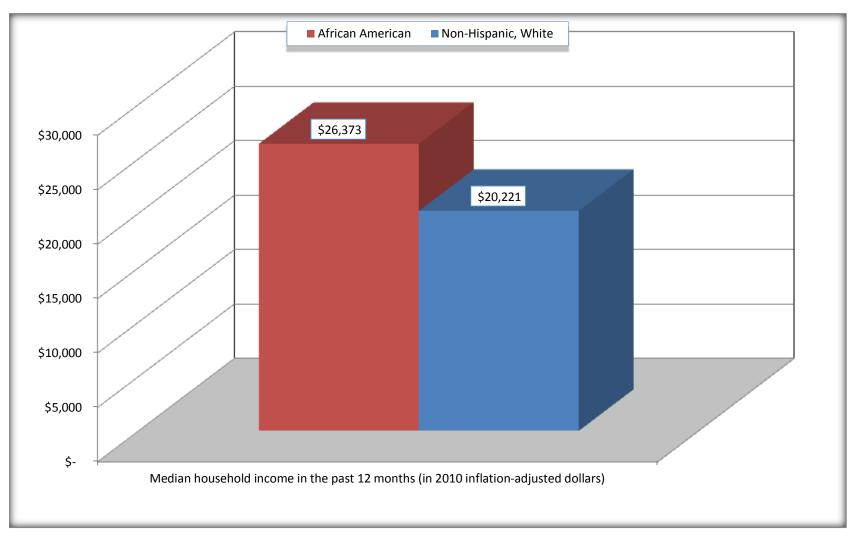
	Hugo city, Oklahoma						
	African American	Margin of Error (+/-)	White, Not Hispanic	Margin of Error (+/-)			
Median household income in the past 12 months (in 2010 inflation-adjusted dollars)	\$ 26,373	\$ 6,617	\$ 20,221	\$ 5,152			

Source: U.S. Census Bureau, 2008-2012 American Community Survey

For information on confidentiality protection, sampling error, nonsampling error, and definitions, see Survey Methodology. http://www.census.gov/acs/www/UseData/index.htm

Median Household Income in the Past 12 Months

Hugo city, Oklahoma



Source: B19013. MEDIAN HOUSEHOLD INCOME IN THE PAST 12 MONTHS (IN 2010 INFLATION-ADJUSTED DOLLARS) Data Set: 2008-2012 American Community Survey 5-Year Estimates

B19101. FAMILY INCOME IN THE PAST 12 MONTHS (IN 2010 INFLATION-ADJUSTED DOLLARS)

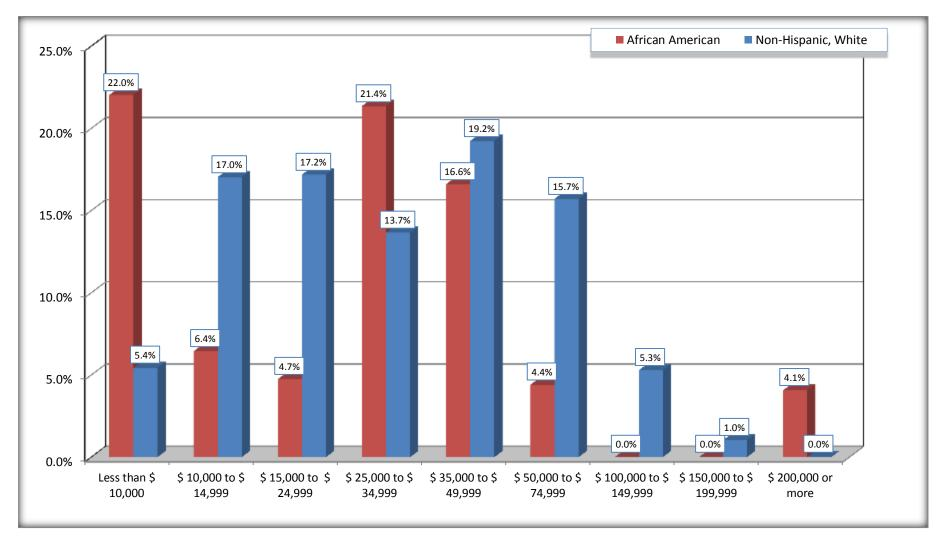
Data Set: 2008-2012 American Community Survey 5-Year Estimates

		Hugo city, Oklahoma								
	African American	Margin of Error (+/-)	% of AA Total	White, Not Hispanic	Margin of Error (+/-)	% of NHW Total				
Total:	295	78	100.0%	681	101	100.0%				
Less than \$ 10,000	65	47	22.0%	37	27	5.4%				
\$ 10,000 to \$ 14,999	19	23	6.4%	116	72	17.0%				
\$ 15,000 to \$ 24,999	14	NC	4.7%	117	NC	17.2%				
\$ 25,000 to \$ 34,999	63	NC	21.4%	93	NC	13.7%				
\$ 35,000 to \$ 49,999	49	NC	16.6%	131	NC	19.2%				
\$ 50,000 to \$ 74,999	13	NC	4.4%	107	NC	15.7%				
\$ 100,000 to \$ 149,999	-	NC	0.0%	36	NC	5.3%				
\$ 150,000 to \$ 199,999	0	15	0.0%	7	12	1.0%				
\$ 200,000 or more	12	19	4.1%	0	15	0.0%				

Source: U.S. Census Bureau, 2008-2012 American Community Survey

Family Income in the Past 12 Months

Hugo city, Oklahoma



Source: B19101. FAMILY INCOME IN THE PAST 12 MONTHS (IN 2010 INFLATION-ADJUSTED DOLLARS) Data Set: 2008-2012 American Community Survey 5-Year Estimates

B19113. MEDIAN FAMILY INCOME IN THE PAST 12 MONTHS (IN 2010 INFLATION-ADJUSTED DOLLARS)

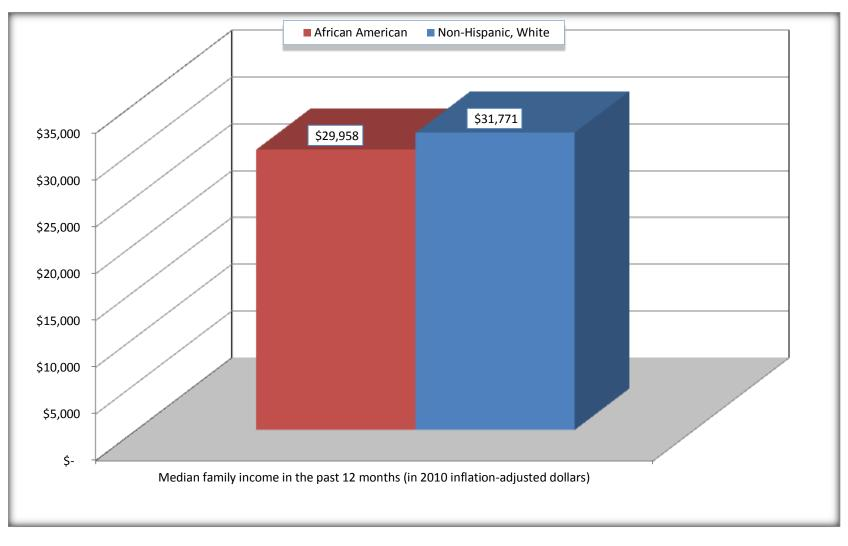
Data Set: 2008-2012 American Community Survey 5-Year Estimates

			Hugo city, Oklahoma					
	African Margir American Error (0	White, Not Hispanic		Margin of Error (+/-)		
Median family income in the past 12 months (in 2010 inflation-adjusted dollars)	\$	29,958	\$	11,452	\$	31,771	\$	11,266

Source: U.S. Census Bureau, 2008-2012 American Community Survey

Median Family Income in the Past 12 Months

Hugo city, Oklahoma



Source: B19113. MEDIAN FAMILY INCOME IN THE PAST 12 MONTHS (IN 2010 INFLATION-ADJUSTED DOLLARS) Data Set: 2008-2012 American Community Survey 5-Year Estimates

B19202. MEDIAN NONFAMILY HOUSEHOLD INCOME IN THE PAST 12 MONTHS (IN 2010 INFLATION-ADJUSTED DOLLARS)

Data Set: 2008-2012 American Community Survey 5-Year Estimates

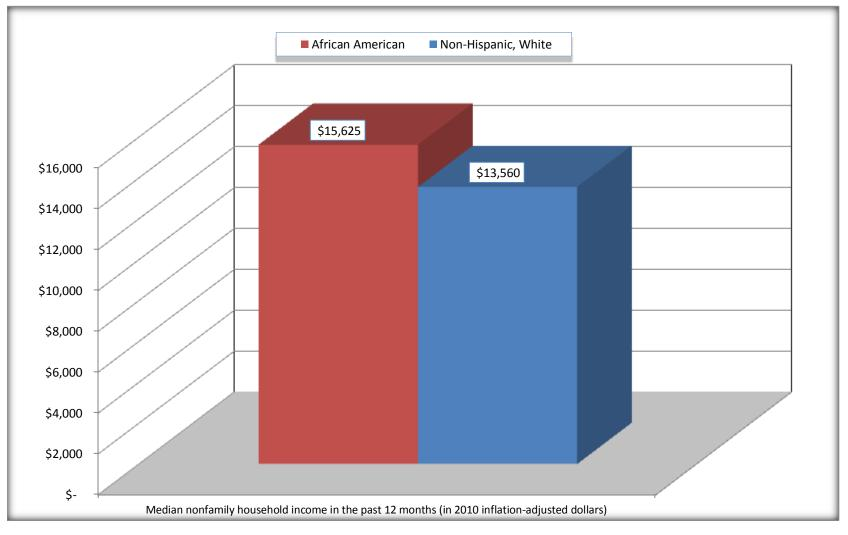
	Hugo city, Oklahoma							
				Margin of Error (+/-)		White, Not Hispanic		rgin of or (+/-)
Median nonfamily household income in the past 12 months (in 2010 inflation-adjusted dollars)	\$	15,625	\$	11,598	\$	13,560	\$	1,961

Source: U.S. Census Bureau, 2008-2012 American Community Survey

For information on confidentiality protection, sampling error, nonsampling error, and definitions, see Survey Methodology. <u>http://www.census.gov/acs/www/UseData/index.htm</u>

Median Non-Family Income in the Past 12 Months

Hugo city, Oklahoma



Source: B19202. MEDIAN NONFAMILY HOUSEHOLD INCOME IN THE PAST 12 MONTHS (IN 2010 INFLATION-ADJUSTED DOLLARS) Data Set: 2008-2012 American Community Survey 5-Year Estimates

B19301. PER CAPITA INCOME IN THE PAST 12 MONTHS (IN 2010 INFLATION-ADJUSTED DOLLARS)

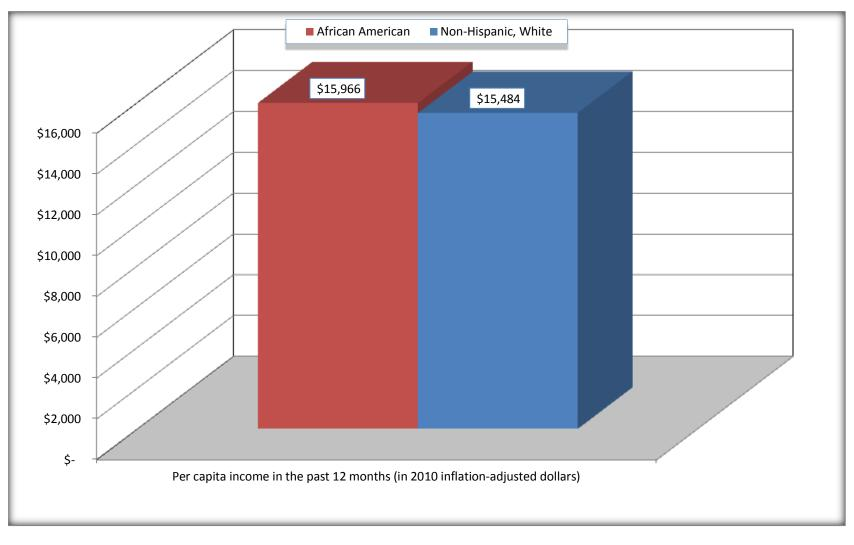
Data Set: 2008-2012 American Community Survey 5-Year Estimates

		Hugo city, Oklahoma				
	African American	Margin of Error (+/-)	White, Not Hispanic	Margin of Error (+/-)		
Per capita income in the past 12 months (in 2010 inflation-adjusted dollars)	\$ 15,966	§\$5,332	\$ 15,484	\$ 2,311		

Source: U.S. Census Bureau, 2008-2012 American Community Survey

Per capita Income in the Past 12 Months

Hugo city, Oklahoma



Source: B19301. PER CAPITA INCOME IN THE PAST 12 MONTHS (IN 2010 INFLATION-ADJUSTED DOLLARS) Data Set: 2008-2012 American Community Survey 5-Year Estimates

B20017. MEDIAN EARNINGS IN THE PAST 12 MONTHS (IN 2010 INFLATION-ADJUSTED DOLLARS) BY SEX BY WORK EXPERIENCE IN THE PAST 12 MONTHS FOR THE POPULATION 16 YEARS AND OVER WITH EARNINGS IN THE PAST 12 MONTHS

Data Set: 2008-2012 American Community Survey 5-Year Estimates

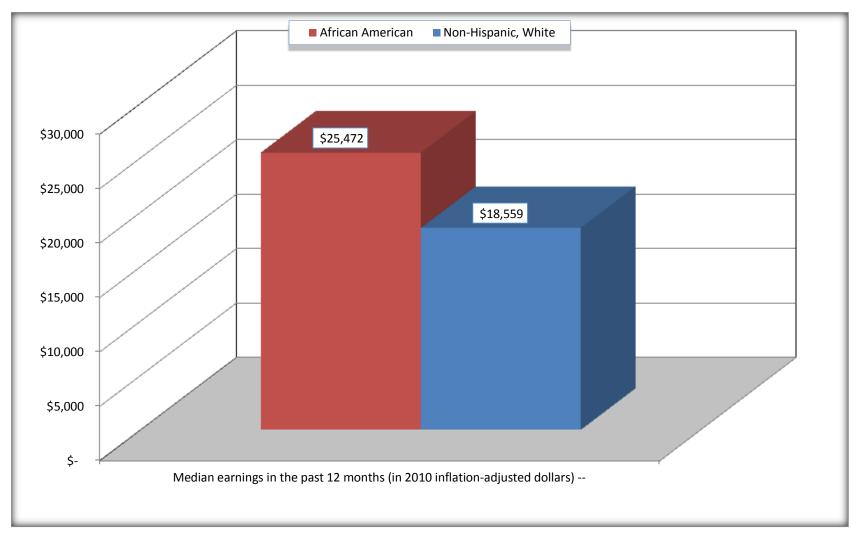
	Hugo city, Oklahoma						
	frican nerican		argin of ror (+/-)		nite, Not ispanic		argin of or (+/-)
Median earnings in the past 12 months (in 2010 inflation-adjusted dollars)							
Total:	\$ 25,472	\$	13,719	\$	18,559	\$	5,011
Male							
Total	\$ 26,392	\$	6,740	\$	21,620	\$	2,963
Worked full-time, year-round in the past 12 months	\$ 30,703	\$	8,360	\$	28,359	\$	9,478
Other	\$ 13,056	\$	8,198	\$	12,696	\$	2,401
Female							
Total	\$ 17,784	\$	16,818	\$	12,832	\$	2,575
Worked full-time, year-round in the past 12 months	\$ 30,094	\$	25,587	\$	21,458	\$	3,958
Other	\$ -	\$	-	\$	6,675	\$	1,119

Source: U.S. Census Bureau, 2008-2012 American Community Survey

For information on confidentiality protection, sampling error, nonsampling error, and definitions, see Survey Methodology. <u>http://www.census.gov/acs/www/UseData/index.htm</u>

Median earnings in the Past 12 Months (16 Years and Over with Earnings)

Hugo city, Oklahoma



Source: B20017. MEDIAN EARNINGS IN THE PAST 12 MONTHS (IN 2010 INFLATION-ADJUSTED DOLLARS) BY SEX BY WORK EXPERIENCE IN THE PAST 12 MONTHS FOR THE POPULATION 16 YEARS AND OVER WITH EARNINGS IN THE PAST 12 MONTHS Data Set: 2008-2012 American Community Survey 5-Year Estimates

B20005. SEX BY WORK EXPERIENCE IN THE PAST 12 MONTHS BY EARNINGS IN THE PAST 12 MONTHS (IN 2010 INFLATION-ADJUSTED **DOLLARS) FOR THE POPULATION 16 YEARS AND OVER** Data Set: 2008-2012 American Community Survey 5-Year Estimates

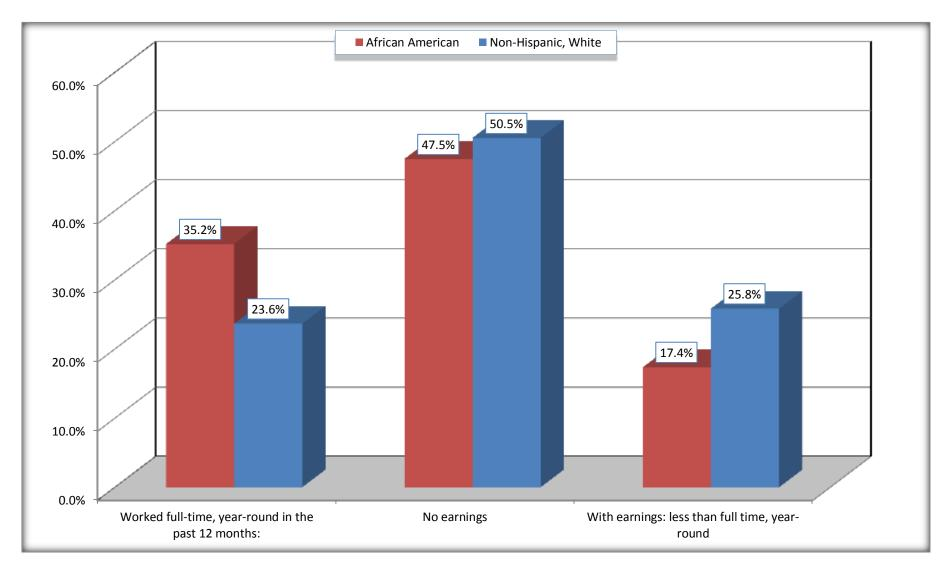
			Hugo city,	Oklahoma		
	African American	Margin of Error (+/-)	% of AA Total	White, Not Hispanic	Margin of Error (+/-)	% of NHW Total
Total:	853	101	100.0%	2,478	220	100.0%
Worked full-time, year-round in the past 12 months:	300	NC	35.2%	586	NC	23.6%
No earnings	0	NC	0.0%	0	NC	0.0%
With earnings:	300	NC	35.2%	586	NC	23.6%
\$ 1 to \$ 9,999 or loss	65	NC	7.6%	0	NC	0.0%
\$ 10,000 to \$ 19,999	26	NC	3.0%	152	NC	6.1%
\$ 20,000 to \$ 29,999	53	NC	6.2%	219	NC	8.8%
\$ 30,000 to \$ 49,999	112	NC	13.1%	107	NC	4.3%
\$ 50,000 to \$ 74,999	11	NC	1.3%	101	NC	4.1%
\$ 75,000 or more	33	NC	3.9%	7	NC	0.3%
Other:	553	NC	64.8%	1,892	NC	76.4%
No earnings	405	NC	47.5%	1,252	NC	50.5%
With earnings: less than full time, year-round	148	NC	17.4%	640	NC	25.8%
Male:	417	60	48.9%	1,125	161	45.4%
Worked full-time, year-round in the past 12 months:	139	77	16.3%	359	100	14.5%
No earnings	0	15	0.0%	0	15	0.0%
With earnings:	139	77	16.3%	359	100	14.5%
\$ 1 to \$ 9,999 or loss	12	NC	1.4%	0	NC	0.0%
\$ 10,000 to \$ 19,999	0	NC	0.0%	56	NC	2.3%
\$ 20,000 to \$ 29,999	53	NC	6.2%	134	NC	5.4%
\$ 30,000 to \$ 49,999	41	NC	4.8%	74	NC	3.0%
\$ 50,000 to \$ 74,999	0	NC	0.0%	88	NC	3.6%
\$ 75,000 or more	33	NC	3.9%	7	NC	0.3%

	Hugo city, Oklahoma								
	African American	Margin of Error (+/-)	% of AA Total	White, Not Hispanic	Margin of Error (+/-)	% of NHW Total			
Other:	278	91	32.6%	766	167	30.9%			
No earnings	188	76	22.0%	446	114	18.0%			
With earnings:	90	55	10.6%	320	110	12.9%			
Female:	436	60	51.1%	1,353	163	54.6%			
Worked full-time, year-round in the past 12 months:	161	76	18.9%	227	80	9.2%			
No earnings	0	15	0.0%	0	15	0.0%			
With earnings:	161	76	18.9%	227	80	9.2%			
\$ 1 to \$ 9,999 or loss	53	NC	6.2%	0	NC	0.0%			
\$ 10,000 to \$ 19,999	26	NC	3.0%	96	NC	3.9%			
\$ 20,000 to \$ 29,999	0	NC	0.0%	85	NC	3.4%			
\$ 30,000 to \$ 49,999	71	NC	8.3%	33	NC	1.3%			
\$ 50,000 to \$ 74,999	11	NC	1.3%	13	NC	0.5%			
\$ 75,000 or more	0	NC	0.0%	0	NC	0.0%			
Other:	275	79	32.2%	1,126	174	45.4%			
No earnings	217	74	25.4%	806	161	32.5%			
With earnings:	58	45	6.8%	320	107	12.9%			

Source: U.S. Census Bureau, 2008-2012 American Community Survey

Employment and Earnings in in the Past 12 Months (16 Years and Over)

Hugo city, Oklahoma



Source: B20005. SEX BY WORK EXPERIENCE IN THE PAST 12 MONTHS BY EARNINGS IN THE PAST 12 MONTHS (IN 2010 INFLATION-ADJUSTED DOLLARS) FOR THE POPULATION 16 YEARS AND OVER Data Set: 2008-2012 American Community Survey 5-Year Estimates

C21001. SEX BY AGE BY VETERAN STATUS FOR THE CIVILIAN POPULATION 18 YEARS AND OVER

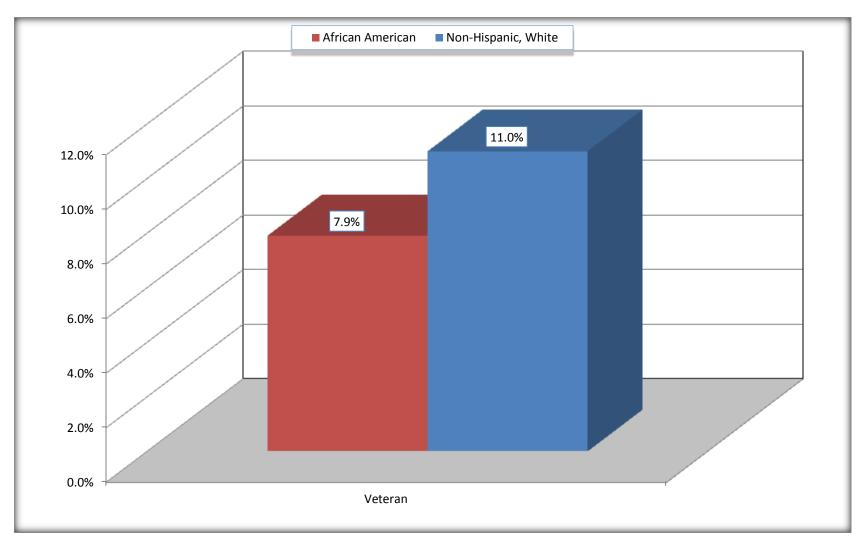
Data Set: 2008-2012 American Community Survey 5-Year Estimates

	Hugo city, Oklahoma								
	African American	Margin of Error (+/-)	% of AA Total	White, Not Hispanic	Margin of Error (+/-)	% of NHW Total			
Total:	836	99	100.0%	2,440	219	100.0%			
Veteran	66	NC	7.9%	268	NC	11.0%			
Nonveteran	770	NC	92.1%	2,172	NC	89.0%			
Male:	400	57	47.8%	1,117	161	45.8%			
18 to 64 years:	367	46	43.9%	850	142	34.8%			
Veteran	66	53	7.9%	90	50	3.7%			
Nonveteran	301	66	36.0%	760	152	31.1%			
65 years and over:	33	31	3.9%	267	84	10.9%			
Veteran	0	15	0.0%	137	56	5.6%			
Nonveteran	33	31	3.9%	130	57	5.3%			
Female:	436	60	52.2%	1,323	160	54.2%			
18 to 64 years:	348	56	41.6%	919	135	37.7%			
Veteran	0	15	0.0%	41	36	1.7%			
Nonveteran	348	56	41.6%	878	142	36.0%			
65 years and over:	88	28	10.5%	404	83	16.6%			
Veteran	0	15	0.0%	0	15	0.0%			
Nonveteran	88	28	10.5%	404	83	16.6%			

Source: U.S. Census Bureau, 2008-2012 American Community Survey

Veterans in the Civilian Population 18 Years and Over

Hugo city, Oklahoma



Source: C21001. SEX BY AGE BY VETERAN STATUS FOR THE CIVILIAN POPULATION 18 YEARS AND OVER Data Set: 2008-2012 American Community Survey 5-Year Estimates

B22005. RECEIPT OF FOOD STAMPS/SNAP IN THE PAST 12 MONTHS BY RACE OF HOUSEHOLDER

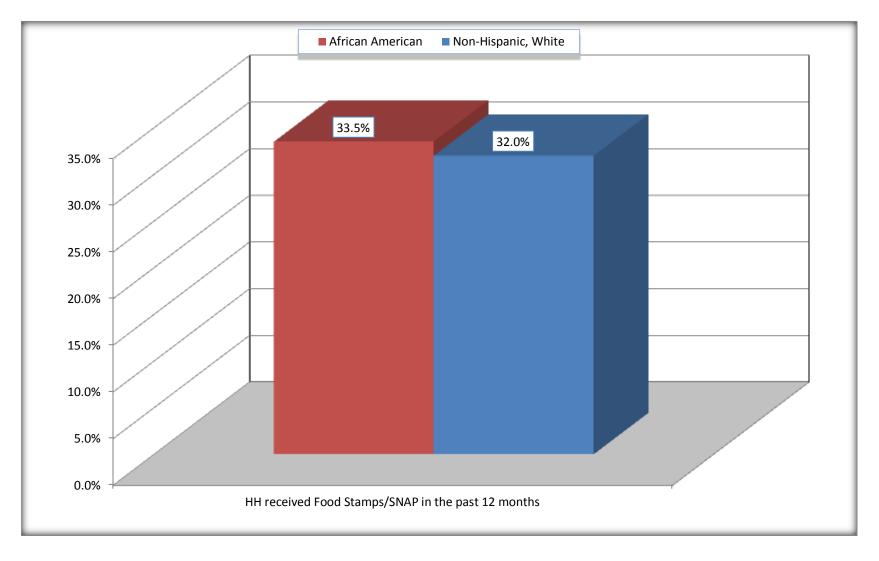
Data Set: 2008-2012 American Community Survey 5-Year Estimates

	Hugo city, Oklahoma							
	African American	Margin of Error (+/-)	% of AA Total	White, Not Hispanic	Margin of Error (+/-)	% of NHW Total		
Total:	469	92	100.0%	1,257	155	100.0%		
HH received Food Stamps/SNAP in the past 12 months	157	77	33.5%	402	101	32.0%		
HH did not receive Food Stamps/SNAP in the past 12 months	312	98	66.5%	855	161	68.0%		

Source: U.S. Census Bureau, 2008-2012 American Community Survey

Receipt of Food Stamps/SNAP in the Past 12 Months by Household

Hugo city, Oklahoma



Source: B22005. RECEIPT OF FOOD STAMPS/SNAP IN THE PAST 12 MONTHS BY RACE OF HOUSEHOLDER Data Set: 2008-2012 American Community Survey 5-Year Estimates

C23002. SEX BY AGE BY EMPLOYMENT STATUS FOR THE POPULATION 16 YEARS AND OVER

Data Set: 2008-2012 American Community Survey 5-Year Estimates

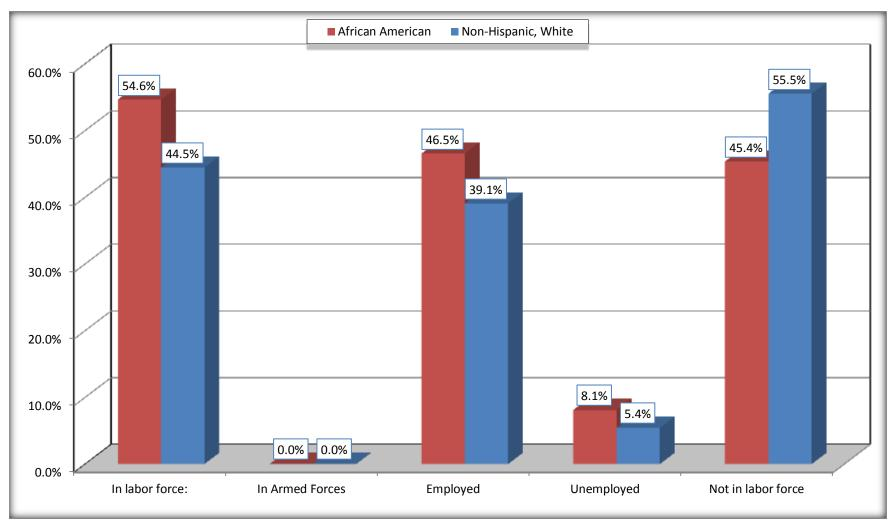
		Hugo city, Oklahoma								
	African American	Margin of Error (+/-)	% of AA Total	White, Not Hispanic	Margin of Error (+/-)	% of NHW Total				
Total:	853	101	100.0%	2,478	220	100.0%				
In labor force:	466	NC	54.6%	1,102	NC	44.5%				
In Armed Forces	0	NC	0.0%	0	NC	0.0%				
Civilian:	466	NC	54.6%	1,046	NC	42.2%				
Employed	397	NC	46.5%	968	NC	39.1%				
Unemployed	69	NC	8.1%	134	NC	5.4%				
Not in labor force	387	NC	45.4%	1,376	NC	55.5%				
Male:	417	60	48.9%	1,125	161	45.4%				
16 to 64 years:	384	52	45.0%	858	141	34.6%				
In labor force:	250	73	29.3%	613	121	24.7%				
In Armed Forces	0	15	0.0%	0	15	0.0%				
Civilian:	250	73	29.3%	613	121	24.7%				
Employed	218	76	25.6%	554	117	22.4%				
Unemployed	32	35	3.8%	59	47	2.4%				
Not in labor force	134	74	15.7%	245	86	9.9%				
65 years and over:	33	31	3.9%	267	84	10.8%				
In labor force:	0	15	0.0%	39	44	1.6%				
Employed	0	15	0.0%	39	44	1.6%				
Unemployed	0	15	0.0%	0	15	0.0%				
Not in labor force	33	31	3.9%	228	75	9.2%				

	Hugo city, Oklahoma								
	African American	Margin of Error (+/-)	% of AA Total	White, Not Hispanic	Margin of Error (+/-)	% of NHW Total			
Female:	436	60	51.1%	1,353	163	54.6%			
16 to 64 years:	348	56	40.8%	949	140	38.3%			
In labor force:	216	79	25.3%	433	97	17.5%			
In Armed Forces	0	15	0.0%	0	15	0.0%			
Civilian:	216	79	25.3%	433	97	17.5%			
Employed	179	81	21.0%	358	100	14.4%			
Unemployed	37	32	4.3%	75	54	3.0%			
Not in labor force	132	63	15.5%	516	144	20.8%			
65 years and over:	88	28	10.3%	404	83	16.3%			
In labor force:	0	15	0.0%	17	19	0.7%			
Employed	0	15	0.0%	17	19	0.7%			
Unemployed	0	15	0.0%	0	15	0.0%			
Not in labor force	88	28	10.3%	387	79	15.6%			

Source: U.S. Census Bureau, 2008-2012 American Community Survey

Employment Status for the Population 16 years and over

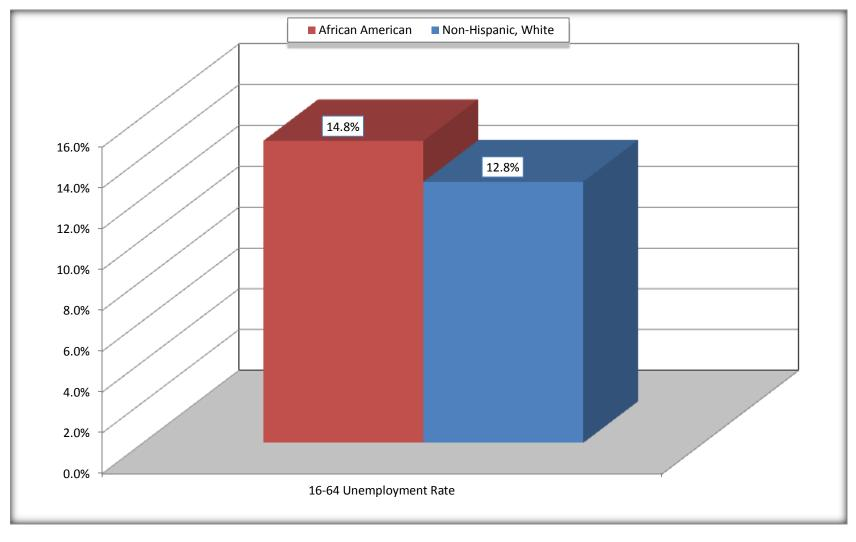
Hugo city, Oklahoma



Source: C23002. SEX BY AGE BY EMPLOYMENT STATUS FOR THE POPULATION 16 YEARS AND OVER Data Set: 2008-2012 American Community Survey 5-Year Estimates

Unemployment of Working Age Population (Ages 16 to 64) (As a Percent of 16-64 Civilian Labor Force)

Hugo city, Oklahoma



Source: C23002. SEX BY AGE BY EMPLOYMENT STATUS FOR THE POPULATION 16 YEARS AND OVER Data Set: 2008-2012 American Community Survey 5-Year Estimates

C24010. SEX BY OCCUPATION FOR THE CIVILIAN EMPLOYED POPULATION 16 YEARS AND OVER

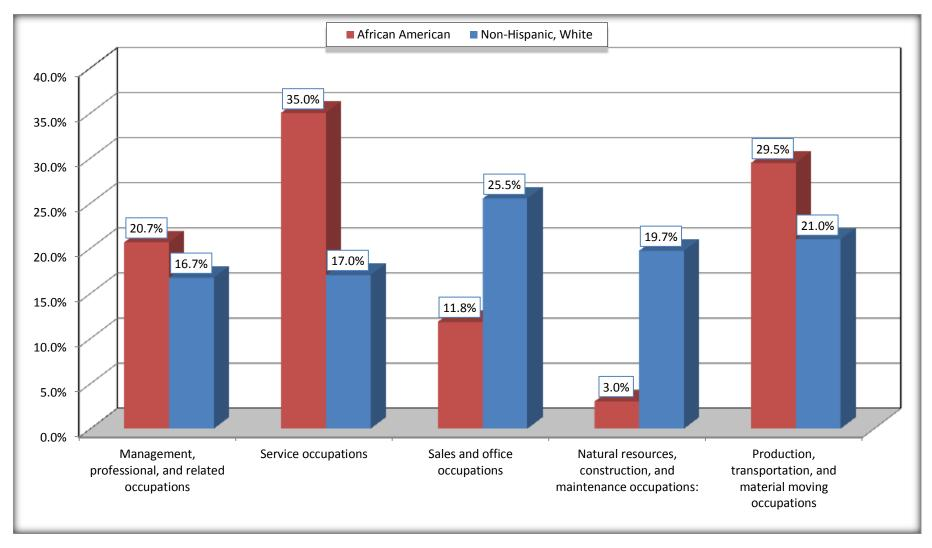
Data Set: 2008-2012 American Community Survey 5-Year Estimates

	Hugo city, Oklahoma									
	African American	Margin of Error (+/-)	% of AA Total	White, Not Hispanic	Margin of Error (+/-)	% of NHW Total				
Total:	397	106	100.0%	968	177	100.0%				
Management, professional, and related occupations	82	NC	20.7%	162	NC	16.7%				
Service occupations	139	NC	35.0%	165	NC	17.0%				
Sales and office occupations	47	NC	11.8%	247	NC	25.5%				
Natural resources, construction, and maintenance occupations:	12	NC	3.0%	191	NC	19.7%				
Production, transportation, and material moving occupations	117	NC	29.5%	203	NC	21.0%				
Male:	218	76	54.9%	593	127	61.3%				
Management, business, science, and arts occupations:	39	43	9.8%	67	40	6.9%				
Service occupations	83	60	20.9%	44	34	4.5%				
Sales and office occupations	11	23	2.8%	119	92	12.3%				
Natural resources, construction, and maintenance occupations:	12	17	3.0%	191	95	19.7%				
Production, transportation, and material moving occupations	73	52	18.4%	172	114	17.8%				
Female:	179	81	45.1%	375	102	38.7%				
Management, professional, and related occupations	43	50	10.8%	95	52	9.8%				
Service occupations	56	42	14.1%	121	53	12.5%				
Sales and office occupations	36	37	9.1%	128	58	13.2%				
Natural resources, construction, and maintenance occupations:	0	15	0.0%	0	15	0.0%				
Production, transportation, and material moving occupations	44	48	11.1%	31	35	3.2%				

Source: U.S. Census Bureau, 2008-2012 American Community Survey

Occupation for the Civilian Employed 16 Years and Over Population

Hugo city, Oklahoma



Source: C24010. SEX BY OCCUPATION FOR THE CIVILIAN EMPLOYED POPULATION 16 YEARS AND OVER Data Set: 2008-2012 American Community Survey 5-Year Estimates

B25003. TENURE - Universe: OCCUPIED HOUSING UNITS

Data Set: 2008-2012 American Community Survey 5-Year Estimates

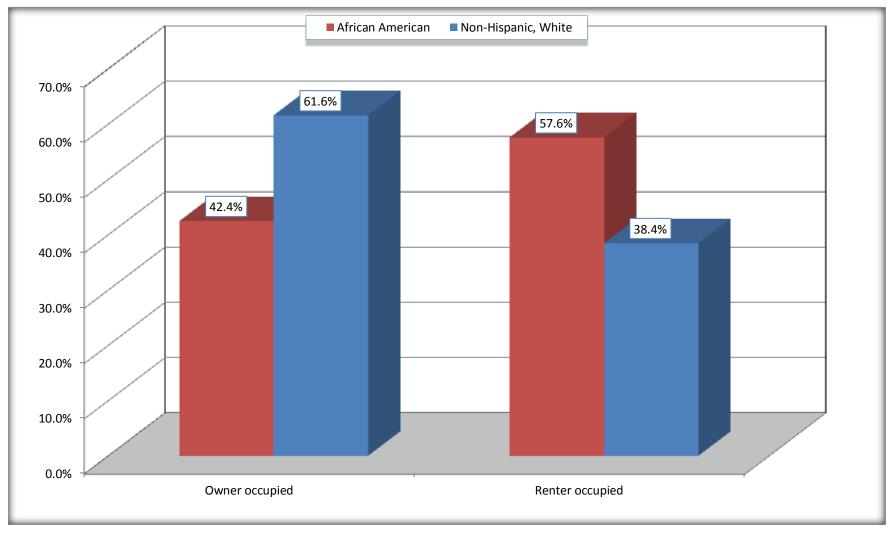
	Hugo city, Oklahoma							
	African American	Margin of Error (+/-)	% of AA Total	White, Not Hispanic	Margin of Error (+/-)	% of NHW Total		
Total:	469	92	100.0%	1,257	155	100.0%		
Owner occupied	199	62	42.4%	774	110	61.6%		
Renter occupied	270	89	57.6%	483	132	38.4%		

Source: U.S. Census Bureau, 2008-2012 American Community Survey

For information on confidentiality protection, sampling error, nonsampling error, and definitions, see Survey Methodology. http://www.census.gov/acs/www/UseData/index.h

Home Owners and Renters by Household

Hugo city, Oklahoma



Source: B25003. TENURE - Universe: OCCUPIED HOUSING UNITS Data Set: 2008-2012 American Community Survey 5-Year Estimates

B25014. OCCUPANTS PER ROOM - Universe: OCCUPIED HOUSING UNITS

Data Set: 2008-2012 American Community Survey 5-Year Estimates

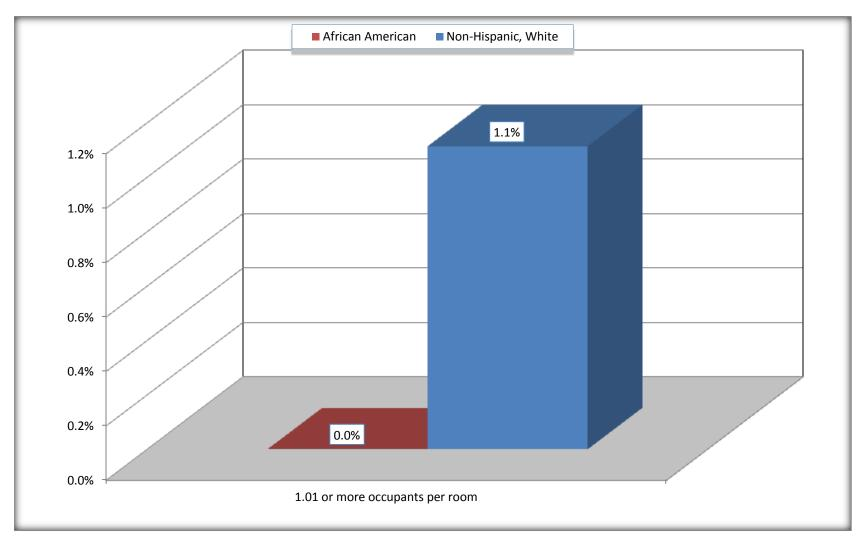
	Hugo city, Oklahoma							
	African American	Margin of Error (+/-)	% of AA Total	White, Not Hispanic	Margin of Error (+/-)	% of NHW Total		
Total:	469	92	100.0%	1,257	155	100.0%		
1.00 or less occupants per room	469	92	100.0%	1,243	160	98.9%		
1.01 or more occupants per room	0	15	0.0%	14	22	1.1%		

Source: U.S. Census Bureau, 2008-2012 American Community Survey

For information on confidentiality protection, sampling error, nonsampling error, and definitions, see Survey Methodology. http://www.census.gov/acs/www/UseData/index.ht

More than One Person per Room (Crowding) by Household

Hugo city, Oklahoma



Source: B25014. OCCUPANTS PER ROOM - Universe: OCCUPIED HOUSING UNITS Data Set: 2008-2012 American Community Survey 5-Year Estimates

B18101. AGE BY DISABILITY STATUS

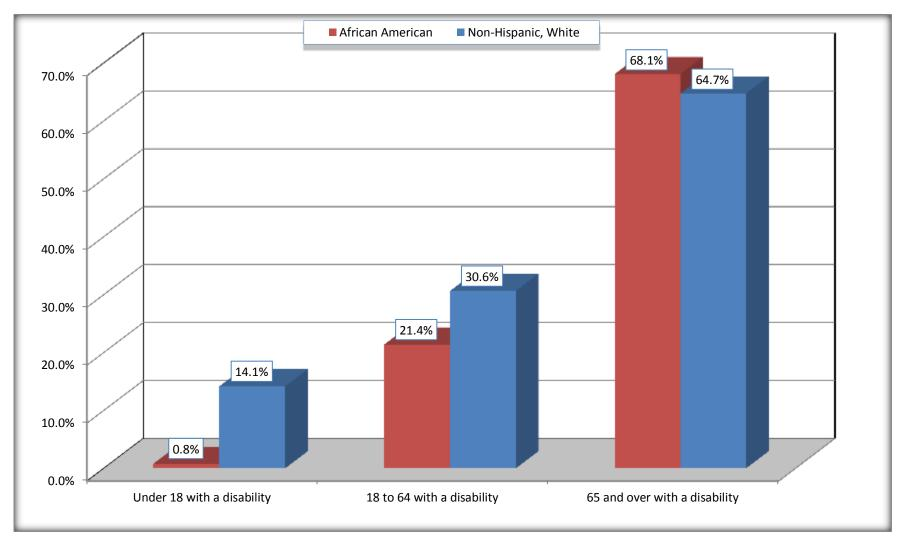
Data Set: 2008-2012 American Community Survey 5-Year Estimates

	Hugo city, Oklahoma								
	African American	Margin of Error (+/-)	% of AA Total	White, Not Hispanic	Margin of Error (+/-)	% of NHW Total			
Total:	1,066	186	100.0%	2,813	238	100.0%			
Under 18 years:	259	123	24.3%	502	17	17.8%			
With a disability	2	6	0.2%	71	60	2.5%			
No disability	257	121	24.1%	431	125	15.3%			
18 to 64 years:	688	96	64.5%	1,727	202	61.4%			
With a disability	147	82	13.8%	529	116	18.8%			
No disability	541	105	50.8%	1,198	165	42.6%			
65 years and over:	119	47	11.2%	584	129	20.8%			
With a disability	81	43	7.6%	378	105	13.4%			
No disability	38	38	3.6%	206	68	7.3%			

Source: U.S. Census Bureau, 2008-2012 American Community Survey

Disability by Age

Hugo city, Oklahoma



Source: B18101. AGE BY DISABILITY STATUS Data Set: 2008-2012 American Community Survey 5-Year Estimates

C27001B. HEALTH INSURANCE COVERAGE STATUS BY AGE

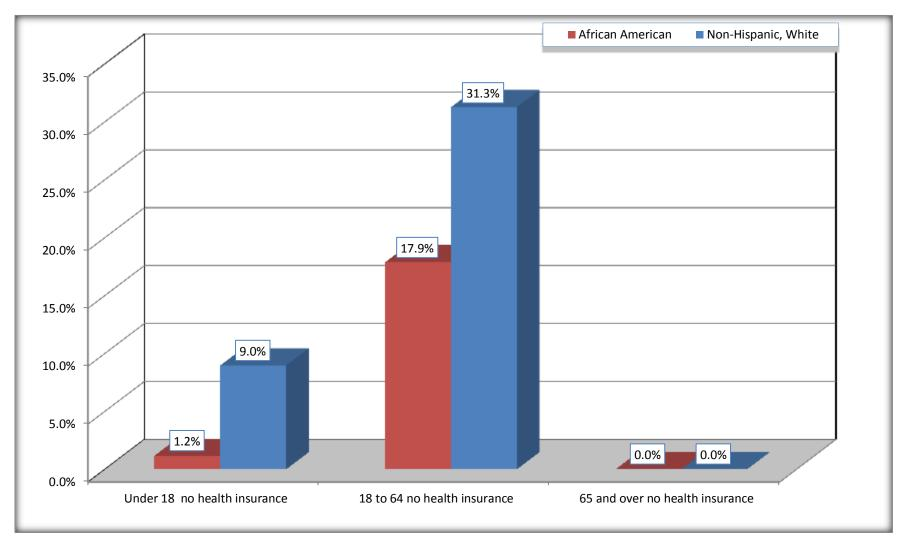
Data Set: 2008-2012 American Community Survey 5-Year Estimates

		Hugo city, Oklahoma					
	African American	Margin of Error (+/-)	% of AA Total	White, Not Hispanic	Margin of Error (+/-)	% of NHW Total	
Total:	1,066	186	100.0%	2,813	238	100.0%	
Under 18 years:	259	123	24.3%	502	135	17.8%	
With health insurance coverage	256	121	24.0%	457	122	16.2%	
No health insurance coverage	3	8	0.3%	45	50	1.6%	
18 to 64 years:	688	96	64.5%	1,727	202	61.4%	
With health insurance coverage	565	109	53.0%	1,187	185	42.2%	
No health insurance coverage	123	67	11.5%	540	141	19.2%	
65 years and over:	119	47	11.2%	584	129	20.8%	
With health insurance coverage	119	47	11.2%	584	129	20.8%	
No health insurance coverage	0	15	0.0%	0	15	0.0%	

Source: U.S. Census Bureau, 2008-2012 American Community Survey

Lack of Health Insurance Coverage by Age

Hugo city, Oklahoma



Source: C27001B. HEALTH INSURANCE COVERAGE STATUS BY AGE Data Set: 2008-2012 American Community Survey 5-Year Estimates